





90 Calamity hit Districts



6.4 M Target Population



+2000 Health Facility Damages



1,739
People
Dead



12,867
People
Injured



5,132
People
living in 1 tent
city, Malir
district

PAKISTAN FLOODS SITUATION REPORT

Issue # 34: 26th May 2023



SITUATION OVERVIEW

Monitoring of Diseases Trend

- In Pakistan the number of confirmed malaria cases is 43,587 as of epi-week 20 of 2023, compared to 31,166 cases as of epi-week 17. The test positivity rate for malaria in epi-week 17 was 18.6% as compared to test positivity rate of 27.6% in epi-week 20 of 2023. The most affected districts are from Baluchistan province followed by Sindh province.
- Pakistan reported the fifth case of MPOX on Monday, May 22, 2023, at Islamabad International Airport. All the 5 cases of MPOX are imported. The last case is admitted and is in a stable condition
- The COVID-19 positivity rate in Pakistan is <1% since 9th May 2023. Karachi (Sindh province) and Lahore (Punjab Province) are the most affected districts.



WHO supported Awareness session on water borne diseases and immunization at DC Jirga Hall south Waziristan upper on Tuesday 23rd May 2023.

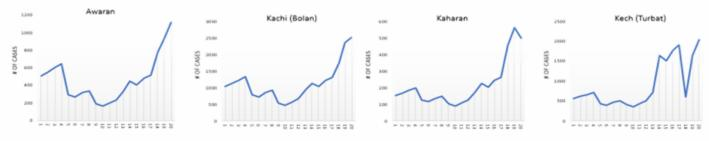


PUBLIC HEALTH CONCERNS

Number of confirmed malaria cases by month in Pakistan (January 2022 to May 2023)



Districts showing high number of Malaria cases in 2023 (DHIS-2/DMC)



WHO RESPONSE

2nd Joint External Evaluation (JEE):

- The 2nd Joint External Evaluation (JEE) to assess Pakistan capacities to prevent, detect and rapidly respond to public health risks whether occurring naturally or due to deliberate or accidental events concluded on 25th May 2023. The JEE process included but not limited to country self-evaluation of the International Health Regulation (IHR) core capacities, field visits, meeting with national provincial leaderships, meetings with key partners and meeting with relevant government ministries.
- The country debriefing session was conducted on 25th May 2023 and attended by Special Assistant to The Prime Minister on Health Mr Mahesh Kumar Malani, Special Secretary for Health Mr. Mirza Nasir-ud-Din Mashhood, Provincial Minister P&SHD, Punjab Dr Jamal Nasir, Animal Husbandry Commissioner/IHR Focal point for animal health (AHC/NFSR) Dr Mohammad Akram, Director General Rescue 1122 Dr Rizwan Naseer, Representative of Pakistan Atomic Energy Commission, Dr Rana Iftikhar among others.
- The JEE was conducted with technical and financial support from WHO.

Support to response to malnutrition:

As of epi-week 19 of 2023 over 18,848 children have been managed at the 72 WHO supported Nutrition Stabilization Centers (NSCs) in flood affected areas across Pakistan. The NSC performance indicators are 94.46% (16,113) children cured, 1.19% (203) children died, and 4.35% (742) children defaulted out of a total of 17,058 children. However, 1790 children are still in care.



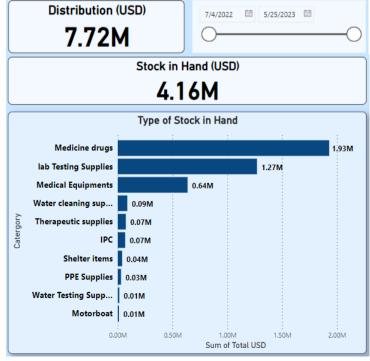
Closing session of the 2nd Joint External Evolution (JEE) mission to Pakistan at Serena Hotel Islamabad 25th May 2023.

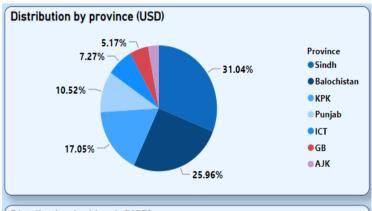


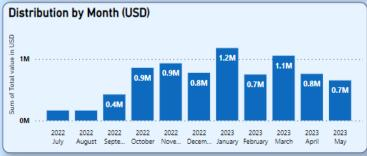
Staff taking MUAC at NSC, DHQ Hospital Ghandawah, District Jhal Magsi, Balochistan



WHO SUPPORT







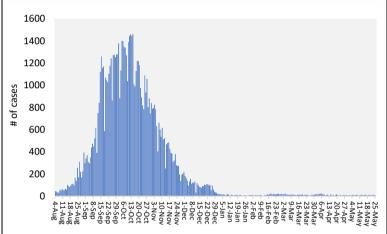
AWD/Cholera Situation in Pakistan as of 25th May 2023 Daily AWD & Cholera Confirmed Cases Pakistan (3rd January 2022 till date) 30 16000 # CHOLERA CONFIRMED CASES 14000 12000 # AWD CASES 10000 8000 6000 4000 2000 0 21-Dec 6-Jun 2-Sep

| AWD/Cholera Situation (2022-23) | | | | | | | |
|---------------------------------|--------|-------------|-----|--------|-----|--|--|
| Provinces | Sindh | Balochistan | KP | Punjab | ICT | | |
| Cholera tests | 20,070 | 10,208 | 766 | 4,965 | 598 | | |
| Confirmed cholera cases | 480 | 196 | 83 | 247 | 31 | | |
| Deaths | 00 | 40 | 03 | 00 | 00 | | |

| Province | 1 st Cholera Confirm case | Last Cholera Confirm case | Total Cholera Confirm cases | |
|-------------|---|------------------------------|-----------------------------------|--|
| Punjab | 3rd May 2022 | 19th April 2023 | 247 | |
| Balochistan | 14th April 2022 | 5th January 2023 | 196 | |
| КР | 18th May 2022 | 28th Dec 2022 | 83 | |
| Sindh | 18th Jan 2022 | 23th May 2023 | 480 | |
| ICT | 17th June 2022 | 05th Aug 2022 | 31 | |

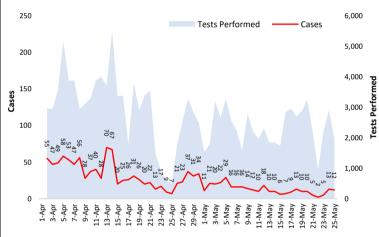


AWD Reported



Cholera Confirmed





COVID-19 Situation in Pakistan as of 25th May 2023

| Provinces | Lab Status | | | Hospitalized | | | tion | ered | ;hs | | |
|-------------|---------------|-------------------|---------------|--------------|--------|-------------------|--------------------|-------------|----------------|-----------|----------|
| | Tested | | Р | Positive | | Оху | Oxygen | | Isola | Recovered | l Deaths |
| | Last 24hrs | Total (PCR+RA) | Last 24hrs | Total | Stable | On low flow | On High flow | On Vent. | Home Isolation | Total F | Total |
| AJK | 28 | 447,252 | 00 | 44,460 | 00 | 00 | 00 | 00 | 00 | 43,667 | 793 |
| Balochistan | 30 | 591,064 | 00 | 36,069 | 00 | 00 | 00 | 00 | 01 | 35,990 | 378 |
| GB | 418 | 388,994 | 00 | 12,165 | 00 | 00 | 00 | 00 | 18 | 11,956 | 191 |
| Islamabad | 136 | 3,047,268 | 00 | 140,320 | 00 | 00 | 00 | 00 | 11 | 139,278 | 1,031 |
| KP | 96 | 5,237,207 | 00 | 225,440 | 00 | 00 | 00 | 00 | 33 | 219,031 | 6,376 |
| Punjab | 1202 | 12,758,439 | 03 | 525,602 | 00 | 00 | 00 | 00 | 819 | 511,158 | 13,625 |
| Sindh | 39 | 9,256,183 | 09 | 597,021 | 11 | 03 | 03 | 00 | 212 | 588,523 | 8,269 |
| Total | 1949 | 31,726,407 | 12 | 1,581,077 | 11 | 03 | 03 | 00 | 1,094 | 1,549,303 | 30,663 |