

PAKISTAN FLOODS SITUATION REPORT

Issue # 25: 24th March 2023



90
Calamity hit
Districts



6.4 M Target Population



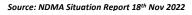
+2000 Health Facility



1,739
People
Dead



12,867 People Injured



SITUATION OVERVIEW

Population movement following floods.

No displaced population in Pakistan following floods except in Sindh Province, where an estimated 26,203 people remain displaced from their homes, of which 5,132 people live in one operational tent city.

Living condition in return areas.

The community in UCs Dodeka and Gadi, district Sohbatpur, Balochistan, are still living in temporary housing due to stagnant flood water.

• MoU signed between the Gov of Balochistan and WHO.

On 22nd March 2023 the Government of Balochistan and WHO signed MoU to repair/renovate 100 PHC facilities in 12 flood affected districts.

• COVID-19 pandemic.

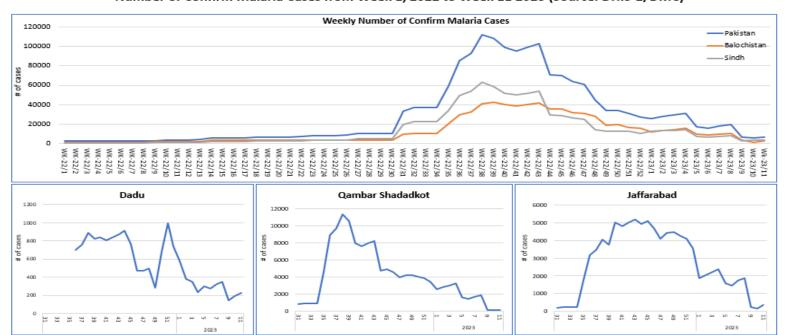
The COVID-19 positivity rate in Pakistan is 3.58%. Most affected districts/cities are Muzaffarabad, Islamabad, Peshawar, Lahore, Multan, and Karachi.



WHO Pakistan and Department of Health, Balochistan signed MOU for repair and renovation of PHC facilities in flood affected districts of Balochistan on 22nd March 2023



Number of Confirm Malaria Cases from Week 1, 2022 to Week 11 2023 (Source: DHIS-2/DMC)





Support to RMNCAH services:

- WHO donated equipment for labor rooms and Gyne/Obs operation theatres to Provincial Sandeman Hospital, Bolan Medical Hospital Complex, and Mufti Mehmood Hospital in Quetta. In addition, WHO donated ten thousand clean delivery kits and hygiene kits to MNCH program for flood affected districts and Afghan Refugee districts.
- O WHO Pakistan in collaboration with Department of Health Sindh, held a three-day Early Essential Newborn Care (EENC) workshop at shaikh Zayed Women's Hospital, Larkana. The workshop was attended by 34 participants from WHO supported health facilities in Sukkur, Ghotki, Khairpur, Qambar Shehdadkot, Shikarpur and Tutors of Community Mid wifery school and Lady Health Visitors, Women Medical Officers and staff Nurses of secondary hospitals.

• Support to Nutrition Services:

 Repair and renovation of NSCs at Dera Allahyar (Jafferabad), DHQ Zhob, DHQ Barkhan, and Qilla Saifullah in Balochistan is complete. Two NSCs, at DHQ Musa Khel & DHQ Hernai are still under Repairs and renovations.

Support to EPI Program:

o WHO Pakistan donated vehicles to Provincial Coordinator EPI.

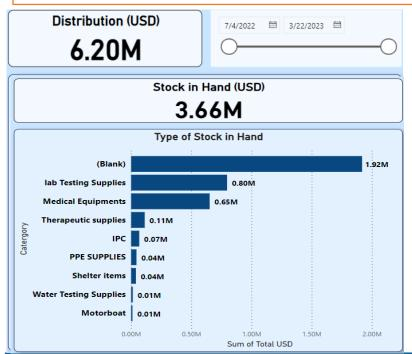


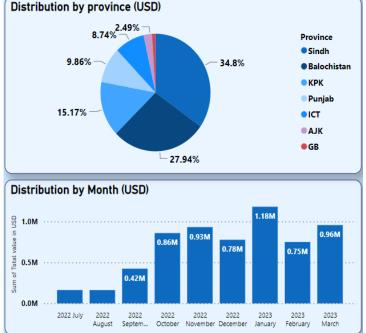
TOTs training on Early Essential Newborn Care (EENC) at Larkana Sindh. 16-18 March 2023



WR Pakistan together with DG Health visited medical camp at Akhtarabad, Quetta on 22nd March 2023

WHO support for flood Response (as of 24th March 2023).





Contact Details Dr Palitha Mahipala

WHO Representative WHO Country Office Islamabad – Pakistan Tel: +92 51 9255183 Email: mahipalap@who.int

Dr Michael Lukwiya

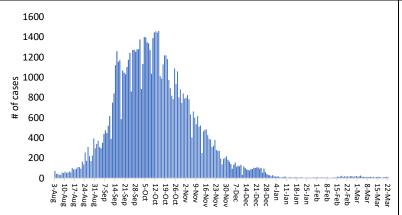
Incident Manager WHO Country Office Islamabad - Pakistan Tel: +92 51 9255184 Email: lukwiyam@who.int

AWD/Cholera Situation in Pakistan as of 23rd March 2023 Daily AWD & Cholera Confirmed Cases Pakistan (2nd January 2022 till date) 16000 30 14000 25 # CHOLERA CONFIRMED CASES 12000 20 # AWD CASES 10000 8000 15 6000 10 4000 2000 AWD Reported Cholera Confirmed

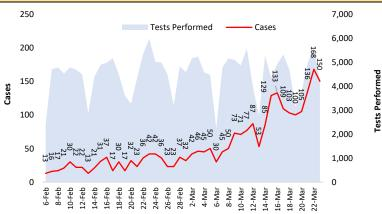
Provinces	Sindh	Balochistan	KP	Punjab	ICT
Suspected cholera cases	65,883	145,055	61,527	40,223	23,959
Cholera tests	18,724	8,737	729	4,564	539
Confirmed cholera cases	460	196	83	246	31
Deaths	00	40	03	00	00

Province	1 st Cholera Confirm case	Last Cholera Confirm case	Total Cholera Confirm cases		
Punjab	3 rd May 2022	27 th Sep 2022	246		
Balochistan	14 th April 2022	5 th January 2023	196		
КР	18 th May 2022	28 th Dec 2022	83		
Sindh	18 th Jan 2022	20 th March 2023	460		
ICT	17 th June 2022	05 th Aug 2022	31		

Dengue Fever in Pakistan as of 23rd March 2023



COVID-19 status in Pakistan as of 23rd March 2023



COVID-19 Situation in Pakistan as of 23rd March 2023

Provinces	Lab Status			Hospitalized				tion	ered	;hs	
	Tested Po		ositive		Oxygen			sola	Recovered	Deaths	
	Last 24hrs	Total (PCR+RA)	Last 24hrs	Total	Stable On low flow	On High flow	On Vent.	Home Isolation	Total Re	Total	
AJK	69	444,273	8	44,375	00	00	00	00	21	43,561	793
Balochistan	25	588,615	0	36,055	00	00	00	00	06	35,671	378
GB	210	368,520	0	12,104	00	00	00	00	30	11,883	191
Islamabad	270	3,033,559	11	140,108	00	00	00	00	195	138,882	1,031
KP	140	5,230,395	13	225,254	00	10	01	00	129	218,738	6,376
Punjab	3,290	12,628,707	49	524,683	01	00	00	02	394	510,666	13,620
Sindh	190	9,248,684	69	596,338	08	03	03	03	769	587,293	8,259
Total	4,194	31,542,753	150	1,578,917	09	13	04	05	1,544	1,546,694	30,648