# **Epidemic estimates**

2020

Adult (15 to 49) HIV prevalence

0.2 [0.1–0.2]

Adults and children living with HIV

200 000[190 000-210 000]

**New HIV infections** 

25 000 [24 000–27 000]

**AIDS-related deaths** 

8200 [7500-8900]


## **Epidemic transition**

Percentage change in new HIV infections since 2010


+84%

Percentage change in AIDS-related deaths since 2010

+507%



# Elimination of mother-to-child transmission



## Data on key populations

Sex workers

Gay men and other men who have sex with men

#### People who inject drugs

# Estimated size of population

228 800

832 200

113 400

#### HIV prevalence (%)

3.8

3.7

21.0

## Know their HIV status (%)

66.7

53.6

46.1

#### Antiretroviral therapy coverage


5%

0.8

#### 16.2

		uci	aths 2015	-2020		
30000						
20000						
10000						
0	_					
	2015	2016	2017	2018	2019	2020

### HIV cascade of care 2020



Monday 28th of April 2025 03:38:54 PM