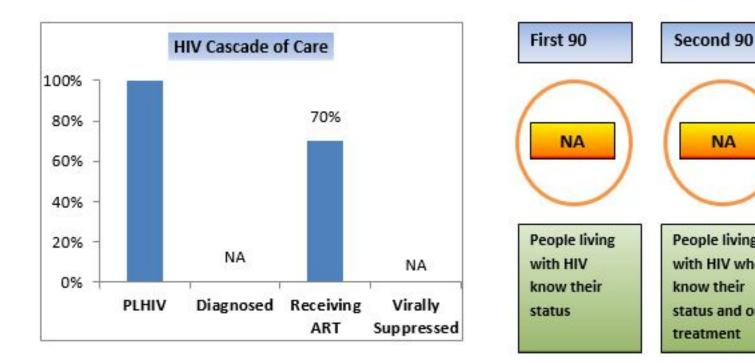

#### Sociodemographic data

- Population: 4.5 m; % urban: 77.6
- Adult mortality rate, female per 1000 population: 70
- Adult mortality rate, male per 1000 population: 111
- Life expectancy at birth, total (years): 77
- Infant mortality rate (per 1,000 live births): 9.9
- HDI rank: 0.79
- GDP (current US\$): 66.2 billion

#### HIV care cascade and progress towards 90-90-90



#### Epidemiological data (2016) HIV estimates and case notification



Estimated

Reported

HIV prevalence in general population

NA

People living with HIV (PLHIV)

NA

1684

New infections

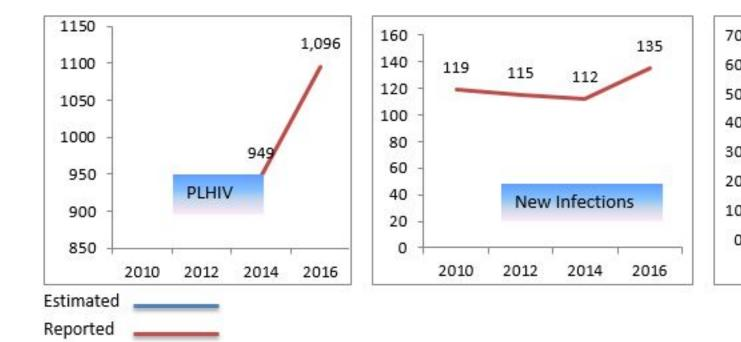
NA

135

AIDS-related deaths

NA

61



# HIV in specific populations

Survey data

Size estimate

Routine testing and VCT data

Key populations

No tested

HIV+ cases (%)

Sex workers (SW)

Men having sex with men (MSM)

People who inject drugs (PWIDs)

Prisoners

3025

0.3%

Populations in health settings

6/11

TB patients 186 6.5% Pregnant women 91 058

0.04%

Blood Donors

Clients of testing services

8/11

Response Policy implementation

Policy CD4 threshold adults and adolescents

Recommended initiation threshold	Ο
----------------------------------	---

### Policy of lifelong ART to pregnant & breastfeeding women

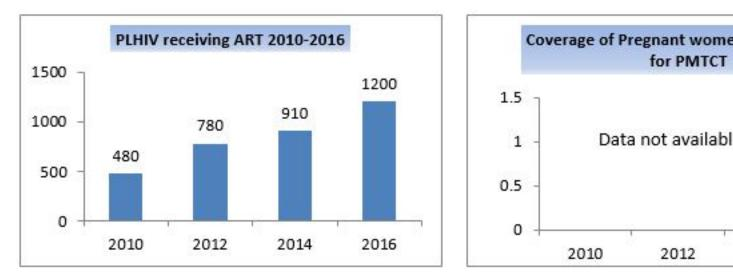
### Implementation of lifelong ART to pregnant & breastfeeding women

### Implementation of national policy on viral load monitoring

# HIV testing coverage in key populations \*

Data not available

### Antiretroviral therapy and PMTCT coverage



**References** 

(1) http://www.prb.org/pdf16/prb-wpds2016-web-2016.pdf; (2) WHO.EMRO Regional Surveillance Data; (3) UNAIDS/WHO estimates 2016; (4) Global AIDS Monitoring (GAM) 2016.

Tuesday 29th of April 2025 12:32:08 PM