Sociodemographic data

- Population: 33.4 million; percentage of urban population: 27%

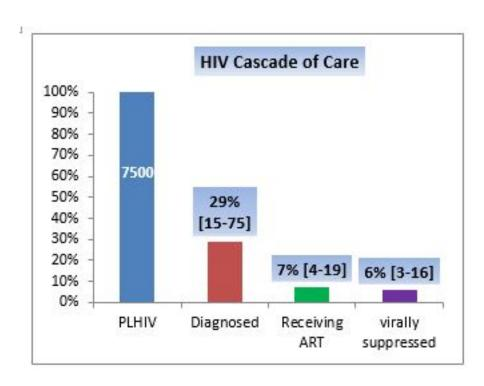
- Births per 1000 population: 37

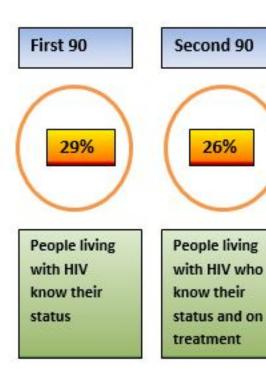
Deaths per 1000 population: 8Infant mortality rate: 68

- Human development index rank: 171 (low)

- Gross national income (per capita): US\$ 1990 (low income)

HIV care cascade and progress towards 90-90-90



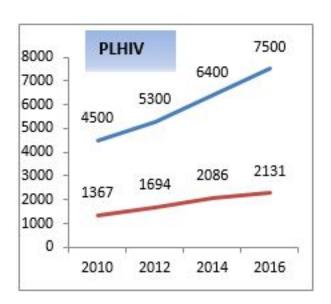


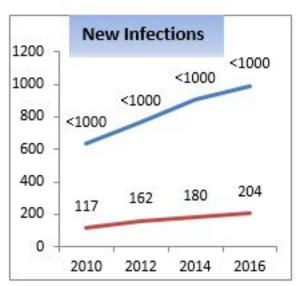
Epidemiological data (2016) HIV estimates and case notification


Estimated		
	1	
Reported		

HIV prevalence in general population
0.1
NA
People Living with HIV (PLHIV)
7500 [3900 – 19,000]
2131
New infections
204
AIDS related deaths

26







Estimated ______ Reported _____

HIV in specific populations

Survey data

12.9

NA		
Prisoners		
NA		

Populations in health settings
TB patients

Pregnant women		
Blood donors		

Clients of testing services	
D	
Response Policy implementation	
Policy CD4 threshold adults and adolescents	

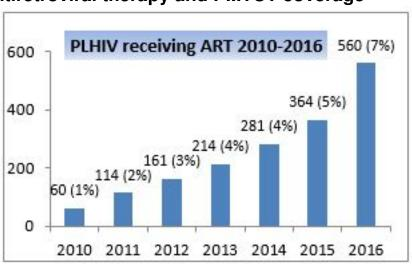
Unknown			
Recommended initiation thres	shold	☐ adults and adolescents	
necommended initiation times	siloiu	addits and addiescents	
Treat all regardless of CD4 cour	ht		
	1		
		_	
Implementation of Treat All ac	lults and adolescents		
	I		
Implemented countrywide			
Treatment initiation threshold	children		
Treat all regardless of age			
Implementation of lifelong AR	T to pregnant & breastfe	eding women	
Data not reported			
Implementation of national po	licy on viral load monito	ring	

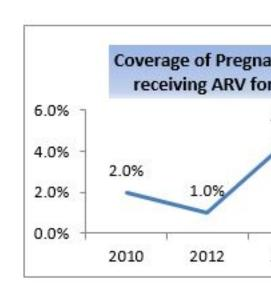
Fully implemented

HIV testing coverage in key populations *

Data not available

Antiretroviral therapy and PMTCT coverage





References

(1) http://www.prb.org/pdf16/prb-wpds2016-web-2016.pdf; (2) WHO.EMRO Regional Surveillance Data; (3) UNAIDS/WHO estimates 2016; (4) Global AIDS Monitoring (GAM) 2016.

*No of people diagnosed is not reported online but calculated based on the reported PLHIV who are alive over the estimated no of PLHIV.

Monday 28th of April 2025 09:10:34 PM