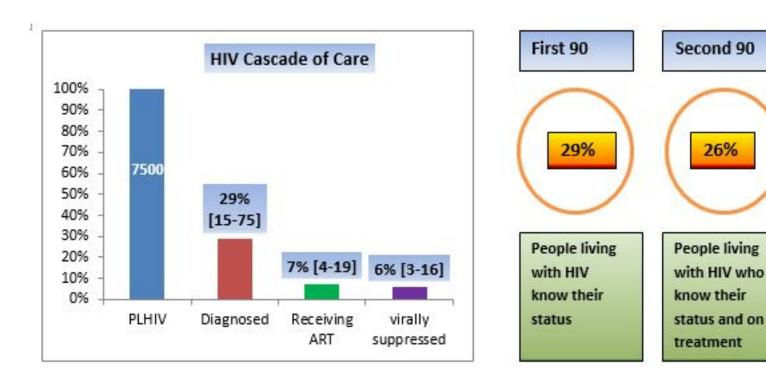
Sociodemographic data

- Total population (in millions): 93.4
- Maternal mortality per 100 000 live births :33
- Life expectancy at birth (years): 71
- Total fertility rate (births per woman): 3.4
- GNI per capita, PPP (current international US\$):10 710
- Health expenditure, total (% of GDP): 5.6
- Health expenditure per capita (current US\$): 178
- Human Development Index Value: 0.6

HIV care cascade and progress towards 90-90-90



Epidemiological data (2016) HIV estimates and case notification 26%

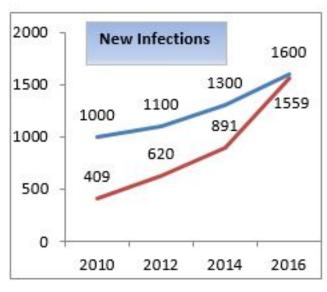
Estimated	
Reported	
HIV prevalence in general population	
<0.1 [<0.1 - <0.1]	
NA	
People living with HIV (PLHIV)	
11,000	
New infections	
1600	


|--|

<500 (319)

NA

Estimated ______ Reported _____





6.2% (2006 Alex)
6.9% (2006 Alex)
64,000
954
2.4% (2015)
People who inject drugs (PWIDs)
0.6 (2006 in Cairo) 6.5% (2010 in Alex)
93,000
2174

TB patients
<.001 (2009)
413
0.2% (2015)
Pregnant women

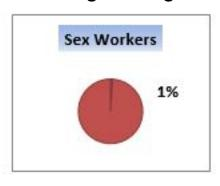
Blood donors		
Clients of testing services		

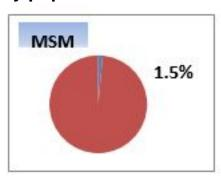
Response Policy implementation
Implementation of national policy on HIV self-testing (HIVST)
Unknown
Treatment initiation threshold adults and adolescents


≤500 CD4 cells/mm3
Imple mentation of Treat All adults and adolescents
Recommending Treat All later in 2017
Treatment initiation threshold children
Treat All, with an age cut-off <5 years
Implementation of lifelong ART to pregnant & breastfeeding women
Implemented countrywide
Implementation of national policy on viral load monitoring

Fully implemented

HIV testing coverage in key populations *

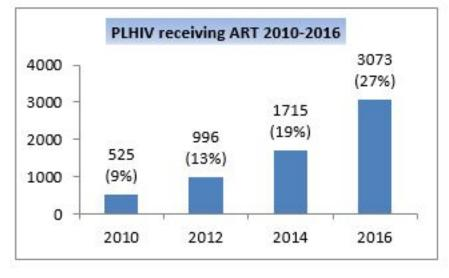


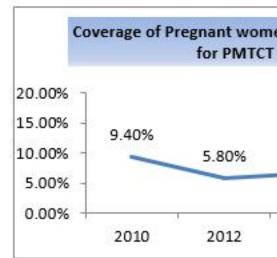




P١

Antiretroviral therapy and PMTCT coverage





References

(1) http://www.prb.org/pdf16/prb-wpds2016-web-2016.pdf; (2) WHO.EMRO Regional Surveillance Data; (3) WHO/UNAIDS data spectrum 2016; (4) Global AIDS Monitoring (GAM) 2016.

Sunday 28th of April 2024 08:03:11 AM