Sociodemographic data

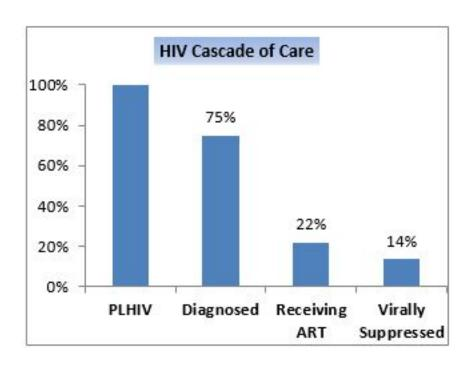
- Population: 0.9 million

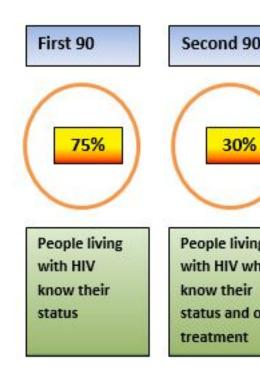
Births per 1000 population: 25Deaths per 1000 population: 9

- Infant mortality rate: 53

- Human development index rank: 172

HIV care cascade and progress towards 90-90-90





Epidemiological data (2016) HIV estimates and case notification

Estimated	
Reported	

HIV prevalence in general population
1.3 [0.8 - 2.1]
People living with HIV (PLHIV)
8600 [5700 - 13 000]
NA
New infections
NA
AIDS-related deaths

NA		
HIV in specific population	ns	
Survey data		
Size estimate		
Routine testing and VCT data		

Key populations
No tested
HIV+ cases (%)
Sex workers (SW)
12.9
NA
363 (2014)
47

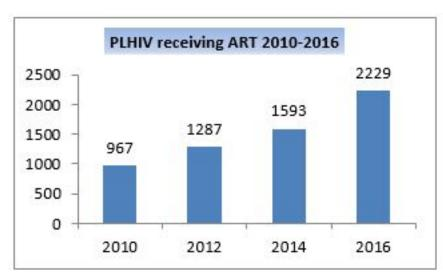
Men having sex with men (MSM)	
NA	
NA	
NA	
NA	
People who inject drugs (PWIDs)	
NA	

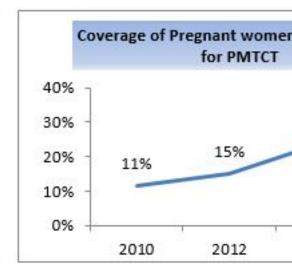
TB patients	
Pregnant women	

Blood donors	
Clients of testing services	

Policy of lifelong ART to pregr	nant & breastfeeding women	
Option B+		
Implementation of lifelong AR	Γ to pregnant & breastfeeding	g women
Done in a small number of MCH	sites	
Implementation of national po	licy on viral load monitoring	
Not implemented		
HIV testing coverage in	key populations *	
sw	MSM	Prisoners
NA	NA	NA

Antiretroviral therapy and PMTCT coverage





References

(1) http://www.prb.org/pdf16/prb-wpds2016-web-2016.pdf; (2) WHO.EMRO Regional Surveillance Data; (3) UNAIDS/WHO estimates 2016; (4) Global AIDS Monitoring (GAM) 2016.

*90-90-90 data and HIV cascade of care data are available for the year 2015 only. 2016 data are not available.

Monday 28th of April 2025 05:42:33 PM