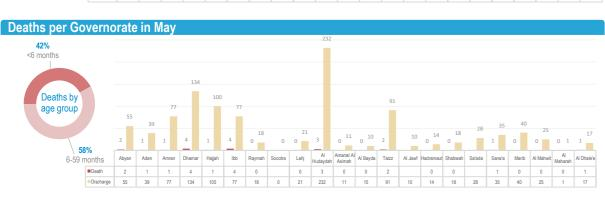
1 Total number of admssions from WHO-supported TFCs



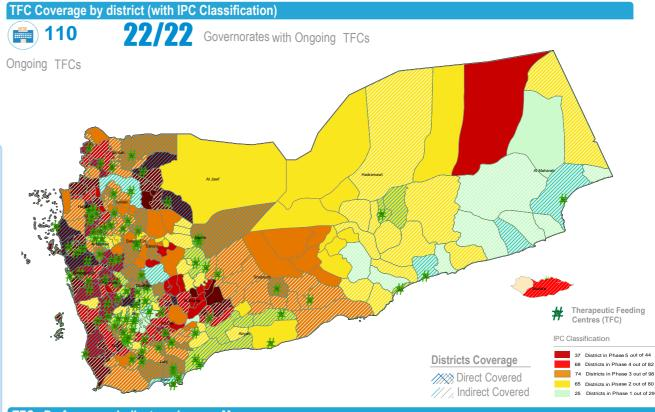
Data source:

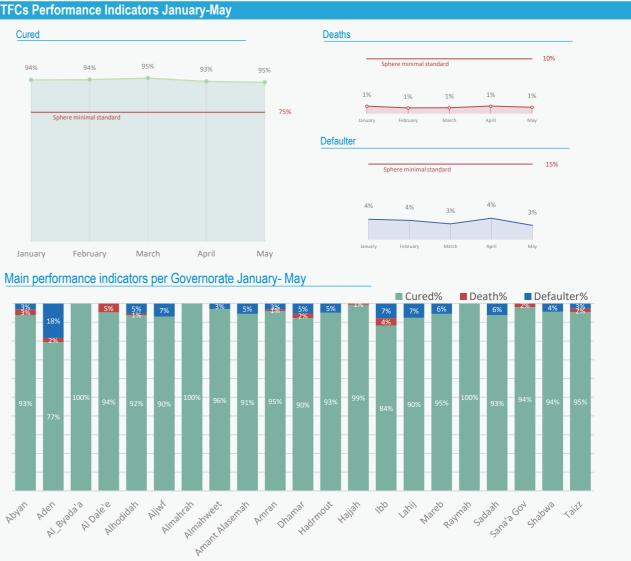
Ministry of Public Health and Population

YEMEN: Therapeutic Feeding Centres (TFC) Key Figures - From January to May 2022 Defaulted Defaulted rate Children cured Cured rate Death rate **1753** in May. **95%** in May. **28** in May. 1% in May. **67** in May. ward Jan to May **2361** in May. 3% in May. Service Utilization January-May Nutrition Cluster targeted admissions reached in 2022 Up to May. From January to May 8,967 children have received life-saving services in WHO-supported 37,688 TFCs, of which 2,219 (25%) are children under 6 months. WHO targeted admissions reached in 2022 The quality of service is evidenced by the recovery (95%) and death (1%) rates. Each caregiver (8,967) in total . benefits from at least 5 counselling sessions per hospital stay on IYCF best practices. This might contribute to the observed decrease in relapse rate (3%) in By ensuring the care for most critical cases in pediatric wards in referral hospitals with TFCs, 10,807 children were admitted from January to May in these referral hospitals for intensive **Service Utilization per Governorate** -Targeted - Reached Jan Feb Mar Apr Jan Mar Apr Jan Mar Apr May **Oedema** Cured Children per Governorate in May **14%** >5 yrs









Disclaimer: The boundaries and names shown and the designations used on this map do not imply the expression of any opinion whatsoever on the part of WHO concerning the legal status of any country, territory, city or area or of its authorities, or concerning the delimitation of its frontiers or boundaries. Reasonable precautions have been taken by WHO to produce this map. The responsibility for its interpretation and use lies with the user. In no event shall the World Health Organization be liable for damages arising from its use.