#### EMR cumulative indigenous Measles/Rubella cases counts and surveillance indicators

Between 01/01/2021 and 28/02/2021

		Меа	asles cas	e finding	g report			Ru	ibella c	ase fin	ding re	eport					Indicators					
Country	Total suspecte d cases for M/R	Specime ns tested for Measles	Measles lab confirme d	Measle s Epi- Linked	,	Total Measles	Measles discarde d cases	Specimn s tested for Rubella	Rubell a lab confir med	Rubell a Epi- Linked	Rubell a clinica lly comp atable	Total Rubell a	Rubella	Measles incidenc e/1000,0 00 *	Report ing rate ***	suspects tested for Measles ****	cases with complet e investig ation	specime ns received at the lab within 5 days	specime ns with adequat e conditio n	results reporte d back within 4 days		Genotypes reorted
Afghanistan	445	445	326	0	27	353	92	445	4	0	0	4	441	0.80	1.20	100%	95%	94%	100%	70%	28-02-2021	
Bahrain	14	14	0	0	0	0	14	14	0	0	0	0	14	0.00	0.90	100%	93%	100%	100%	86%	28-02-2021	
Djibouti																						
Iran	512	512	0	0	0	0	512	512	0	0	0	0	512	0.00	0.60	100%	74%	97%	100%	<mark>61%</mark>	28-02-2021	
Iraq	23	23	1	0	2	3	23	0	0	0	0	0	23	0.10	0.10	100%	73%	65%	100%	91%	23-02-2021	
Jordan	0	0	0	0	0	0	0	0	0	0	0	0	0									
Egypt	357	357	0	0	0	0	357	357	0	0	0	0	357	0.00	0.40	98%	65%	97%	100%	<mark>58%</mark>	28-02-2021	
Kuwait	0	0	0	0	0	0	0	0	0	0	0	0	0									
Lebanon	0	0	0	0	0	0	0	0	0	0	0	0	0	0.00	0.10	100%	100%	100%	100%	100%	25-02-2021	
Libya	18	18	3	0	0	3	15	18	2	0	0	2	16	0.40	0.10	100%	100%	12%	100%	<mark>41%</mark>	20-02-2021	
Morocco	1	1	0	0	0	0	1	1	0	0	0	0	1	0.00		100%	100%	100%	100%	100%	18-01-2021	
Oman	0	0	0	0	0	0	0	0	0	0	0	0	0									B3 imp.
Pakistan	3009	3009	1173	137	337	1647	1362	3009	0	0	0	0	3009	1.60	1.30	100%	100%	82%	95%	56%	28-01-2021	
Palestine	0	0	0	0	0	0	0	0	0	0	0	0	0									
Qatar	3	3	0	0	0	0	3	3	0	0	0	0	3	0.00	0.10	100%	100%	100%	100%	100%	18-01-2021	
Saudi Arabia	71	71	0	0	0	71	71	71	2	0	0	2	69	0.00	0.20	100%	100%	100%	100%	100%	15-02-2021	
Somalia *	0	0	0	0	0	0	0	0	0	0	0	0	0									
Sudan	98	95	12	0	0	12	64	95	19	0	0	19	76	0.30	0.10	97%	100%	77%	100%	<mark>43%</mark>	27-02-2021	
Syria	78	78	4	0	0	4	71	77	0	0	0	0	77	0.20	0.30	100%	100%	69%	100%	100%	28-02-2021	
Tunisia	8	8	1	0	0	1	7	8	2	0	0	2	6	0.10	0.00	100%	91%	64%	100%	88%	20-02-2021	
UAE	14	12	0	0	3	3	11	12	0	0	0	0	12	0.30	0.10	86%	14%	92%	100%	92%	22-02-2021	
Yemen	0	0	0	0	0	0	0	0	0	0	0	0	0									
Total	4651	4646	1520	137	369	2097	2603	4622	29	0	0	29	4616	0.25	0.37	99%	87%	83%	100%	79%		

indicator.

\*The sum of the measles lab confirmed cases +measles epi-linked cases + measles clinically compatible cases/million population

\*\*The sum of the rubella lab confirmed cases +rubella epi-linked cases + rubella clinically compatible cases/million population

\*\*\*Reporting rate of discarded non-measles non-rubella cases at the national level per 100,000 total population \*\*\*\*Excluding measles and rubella epi-linked cases

Countries that did not report

★ Somalia reported aggregate data

Green cells= indicator met. Yellow Adequate investigation includes the following data elements: cells=indicator not met. Red -District. -Age. -Date of rash onset, case notification and investigation -Vaccination status. -Date of last vaccination with MCV -Date specimen collected.

-Travel history

-Gender.

							Between	01/01/202	1 and 28/0	02/2021												
Country	Total Suspected cases for measles	Total specimens tested	Imported Measles cases*	Measles import related* *	Vaccine related***	Unknow n source	Measles Lab confirmed	Measles Epi- Linked	Measles clinically compati ble	Total confirmed cases#	Jan	Feb	Mar	Apr	May	Jun	lut	Aug	Sep	Oct	Nov	Dec
Afghanistan	445	445	0	0	0	0	326	0	27	353	112	241	0	0	0	0	0	0	0	0	0	0
Bahrain	14	14	0	0	0	0	0	0	0	0	0	0	0	0	0	0	0	0	0	0	0	0
Djibouti																						
Iran	512	512	0	0	0	0	0	0	0	0	0	0	0	0	0	0	0	0	0	0	0	0
Iraq	23	23	0	0	0	0	1	0	2	3	3	0	0	0	0	0	0	0		0	0	0
Jordan	0	0	0	0	0	0	0	0	0	0	0	0	0	0	0	0	0	0	0	0	0	0
Egypt	357	357	0	0	0	0	0	0	0	0	0	0	0	0	0	0	0	0	0	0	0	0
Kuwait	0	0	0	0	0	0	0	0	0	0	0	0	0	0	0	0	0	0	0	0	0	0
Lebanon	4	4	0	0	0	0	0	0	4	4	2	2	0	0	0	0	0	0	0	0	0	0
Libya	18	18	0	0	0	0	3	0	0	3	0	3	0	0	0	0	0	0	0	0	0	0
Morocco	1	1	0	0	0	0	0	0	0	0	0	0	0	0	0	0	0	0	0	0	0	0
Oman	0	0	0	0	0	0	0	0	0	0	0	0	0	0	0	0	0	0	0	0	0	0
Pakistan	3009	3009	0	0	0	0	1173	137	337	1647	677	970	0	0	0	0	0	0	0	0	0	0
Palestine	0	0	0	0	0	0	0	0	0	0	0	0	0	0	0	0	0	0	0	0	0	0
Qatar	3	3	0	0	0	0	0	0	0	0	0	0	0	0	0	0	0	0	0	0	0	0
Saudi Arabia	71	71	0	0	0	0	0	0	0	0	0	0	0	0	0	0	0	0	0	0	0	0
Somalia	0	0	0	0	0	0	0	0	0	0	0	0	0	0	0	0	0	0	0	0	0	0
Sudan	98	95	0	0	0	0	12	0	0	12	4	8	0	0	0	0	0	0	0	0	0	0
Syria	78	78	0	0	0	0	4	0	0	4	2	2	0	0	0	0	0	0	0	0	0	0
Tunisia	8	8	0	0	0	0	1	0	0	1	0	1	0	0	0	0	0	0	0	0	0	0
UAE	14	12	0	0	0	0	0	0	3	3	1	2	0	0	0	0	0	0	0	0	0	0
Yemen	0	0	0	0	0	0	0	0	0	0	0	0	0	0	0	0	0	0	0	0	0	0
Total	4655	4650	0	0	0	0	1520	137	373	2030	801	1229	0	0	0	0	0	0	0	0	0	0

## Measles final classification and distribution by Month

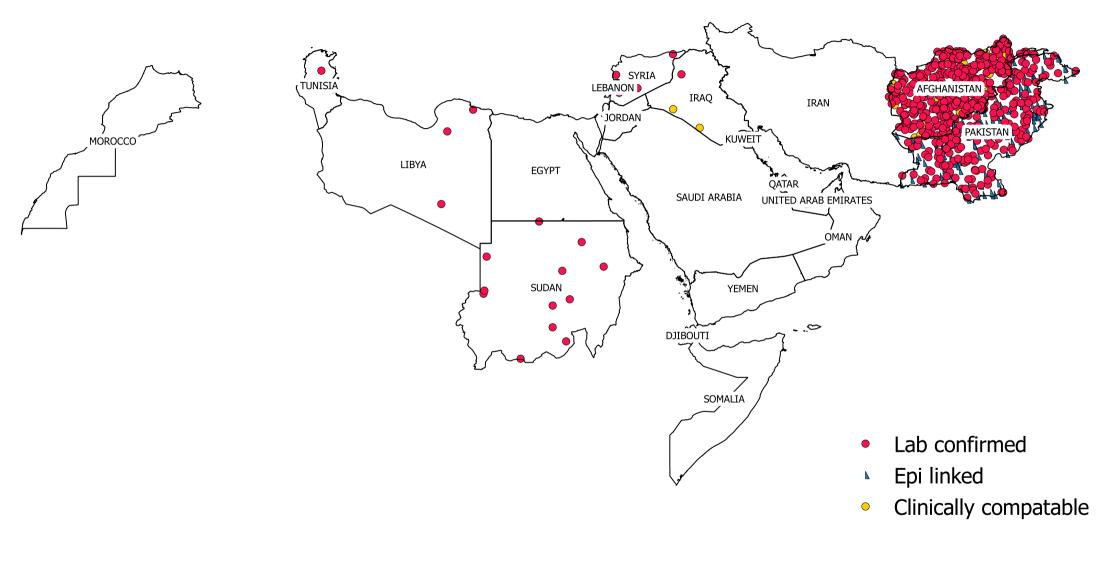
\* Imported measles/rubella case – a case exposed to measles outside the country during the 7-21 days prior to rash onset and supported by epidemiological or virological evidence (for rubella the exposure would be during the 12-23 days prior to rash onset)


\*\* Importation related measles/rubella case – a locally acquired infection occurring as part of a chain of transmission originating from an imported case as supported by epidemiological or virological evidence

\*\*\*Vaccine related case – a suspect case that has a rash like illness without respiratory symptoms and the rash had onset 7-14 days following vaccination and the lab detected IgM in the blood specimen that was collected 8-56 days after vaccination and there were no secondary cases identified. OR any suspect case from which virus is isolated and genotyping test reveals the virus to be a vaccine strain

# Total confirmed cases; include all cases confirmed by laboratory testing or epi linkage, plus those clinical cases that were reported without a laboratory specimen or epi linkage

## **Comulative geographic distribution of Measles cases in the EMR countries February 2021**





							Between	01/01/202	21 and 28/0	2/2021												
Country	Total Suspected cases for Rubella	Total specimens tested	Imported Rubella cases*	Rubella import related* *	Vaccine related***	Unknow n source	Rubella Lab confirmed	Rubella Epi- Linked	Rubella clinically compati ble	Total confirmed cases#	Jan	Feb	Mar	Apr	May	Jun	Jul	Aug	Sep	Oct	Nov	Dec
Afghanistan	445	445	0	0	0	0	4	0	0	4	2	2	0	0	0	0	0	0	0	0	0	0
Bahrain	14	14	0	0	0	0	0	0	0	0	0	0	0	0	0	0	0	0	0	0	0	0
Djibouti																						
Iran	512	512	0	0	0	0	0	0	0	0	0	0	0	0	0	0	0	0	0	0	0	0
Iraq	23	23	0	0	0	0	20	0	0	20	14	6	0	0	0	0	0	0	0	0	0	0
Jordan	0	0	0	0	0	0	0	0	0	0	0	0	0	0	0	0	0	0	0	0	0	0
Egypt	357	354	0	0	0	0	0	0	0	0	0	0	0	0	0	0	0	0	0	0	0	0
Kuwait	0	0	0	0	0	0	0	0	0	0	0	0	0	0	0	0	0	0	0	0	0	0
Lebanon	4	4	0	0	0	0	0	0	0	0	0	0	0	0	0	0	0	0	0	0	0	0
Libya	18	18	0	0	0	0	2	0	0	2	1	1	0	0	0	0	0	0	0	0	0	0
Morocco	1	1	0	0	0	0	0	0	0	0	0	0	0	0	0	0	0	0	0	0	0	0
Oman	0	0	0	0	0	0	0	0	0	0	0	0	0	0	0	0	0	0	0	0	0	0
Pakistan	3009	3009	0	0	0	0	0	0	0	0	0	0	0	0	0	0	0	0	0	0	0	0
Palestine	0	0	0	0	0	0	0	0	0	0	0	0	0	0	0	0	0	0	0	0	0	0
Qatar	3	3	0	0	0	0	0	0	0	0	0	0	0	0	0	0	0	0	0	0	0	0
Saudi Arabia	71	71	0	0	0	0	2	0	0	2	2	0	0	0	0	0	0	0	0	0	0	0
Somalia	0	0	0	0	0	0	0	0	0	0	0	0	0	0	0	0	0	0	0	0	0	0
Sudan	98	95	0	0	0	0	19	0	0	19	8	11	0	0	0	0	0	0	0	0	0	0
Syria	78	77	0	0	0	0	0	0	0	0	0	0	0	0	0	0	0	0	0	0	0	0
Tunisia	8	8	0	0	0	0	2	0	0	2	2	0	0	0	0	0	0	0	0	0	0	0
UAE	14	12	0	0	0	0	0	0	0	0	0	0	0	0	0	0	0	0	0	0	0	0
Yemen	0	0	0	0	0	0	0	0	0	0	0	0	0	0	0	0	0	0	0	0	0	0
Total	4655	4646	0	0	0	0	49	0	0	49	29	20	0	0	0	0	0	0	0	0	0	0

### Rubella final classification and distribution by Month

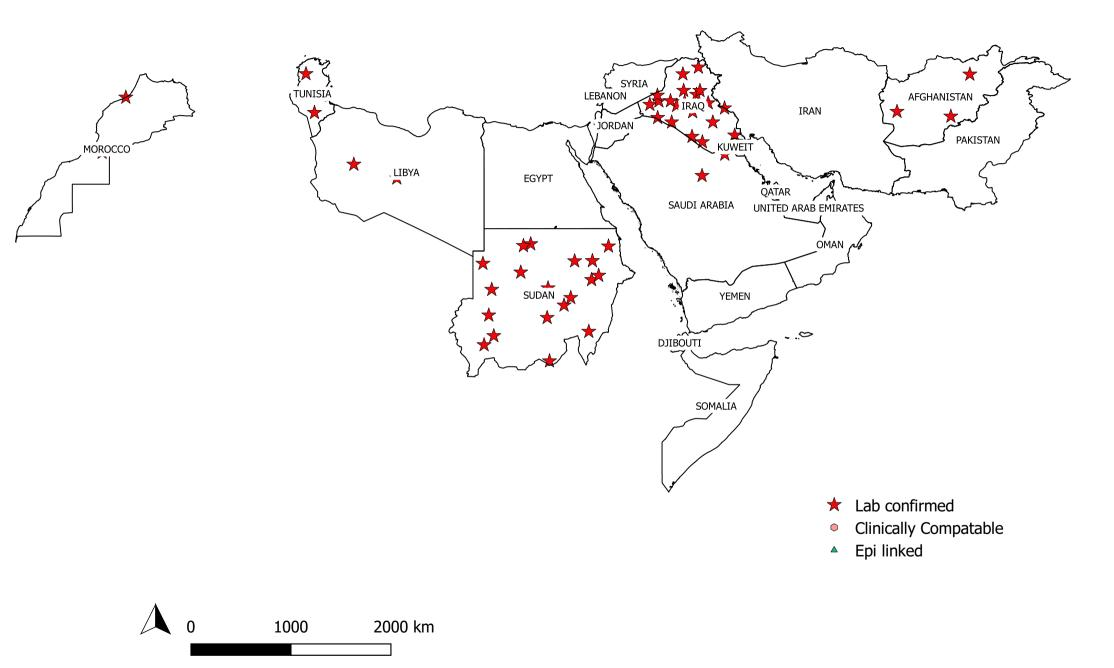
\* Imported measles/rubella case – a case exposed to measles outside the country during the 7-21 days prior to rash onset and supported by epidemiological or virological evidence (for rubella the exposure would be during the 12-23 days prior to rash onset)

\*\* Importation related measles/rubella case – a locally acquired infection occurring as part of a chain of transmission originating from an imported case as supported by epidemiological or virological evidence

\*\*\*Vaccine related case – a suspect case that has a rash like illness without respiratory symptoms and the rash had onset 7-14 days following vaccination and the lab detected IgM in the blood specimen that was collected 8-56 days after vaccination and there were no secondary cases identified. OR any suspect case from which virus is isolated and genotyping test reveals the virus to be a vaccine strain

# Total confirmed cases; include all cases confirmed by laboratory testing or epi linkage, plus those clinical cases that were reported without a laboratory specimen or epi linkage

## Cumulative geographic distribution of Rubella cases in the EMR countries February 2021



# Measles and Rubella laboratory summary report Between 01-Jan-21 and 28-Feb-21

Country				Meas	les			Rubella										
	specimens tested	%	Positive	%	Negative	%	Equivocal	%	specimens tested	%	Positive	%	Negative	%	Equivocal	%		
Afghanistan	445	100%	353	79%	92	21%	0	0	445	100%	4	1%	441	99%	0	0%		
Bahrain	14	100%	0	0%	14	100%	0	0%	14	100%	0	0%	14	100%	0	0%		
Iran	512	100%	0	0%	512	100%	0	0%	512	100%	0	0%	512	100%	0	0%		
Iraq	23	100%	3	13%	20	87%	0	0%	23	100%	20	87%	3	13%	0	0%		
Jordan	0	0%	0	0%	0	0%	0	0%	0	0%	0	0%	0	0%	0	0%		
Egypt	357	100%	0	0%	357	100%	0	0%	354	99%	0	0%	354	100%	0	0%		
Kuwait	0	0%	0	0%	0	0%	0	0%	0	0%	0	0%	0	0%	0	0%		
Lebanon	4	100%	4	100%	0	0%	0	0%	4	100%	0	0%	4	100%	0	0%		
Libya	18	100%	3	17%	15	83%	0	0%	18	100%	2	11%	16	89%	0	0%		
Morocco	1	100%	0	0%	1	100%	0	0%	1	100%	0	0%	0	0%	0	0%		
Oman	0	0%	0	0%	0	0%	0	0%	0	0%	0	0%	0	0%	0	0%		
Pakistan	3009	100%	1647	55%	1362	45%	0	0%	3009	100%	0	0%	3009	100%	0	0%		
Palestine	0	0%	0	0%	0	0%	0	0%	0	0%	0	0%	0	0%	0	0%		
Qatar	3	100%	0	0%	3	100%	0	0%	3	100%	0	0%	3	100%	0	0%		
Saudi Arabia	71	100%	0	0%	71	100%	0	0%	71	100%	2	3%	69	97%	0	0%		
Somalia	0	0%	0	0%	0	0%	0	0%	0	0%	0	0%	0	0%	0	0%		
Sudan	95	99%	12	13%	83	87%	0	0%	95	99%	19	20%	76	80%	0	0%		
Syria	78	100%	4	5%	74	95%	0	0%	77	99%	0	0%	77	100%	0	0%		
Tunisia	8	100%	1	13%	7	88%	0	0	8	100%	2	25%	6	75%	0	0%		
UAE	12	99%	3	25%	9	75%	0	0%	12	99%	0	0%	12	100%	0	0%		
Yemen	0	0%	0	0%	0	0%	0	0%	0	0%	0	0%	0	0%	0	0%		