

EWARS Weekly Bulletin

Week No. 4: (22 - 28 January 2017)



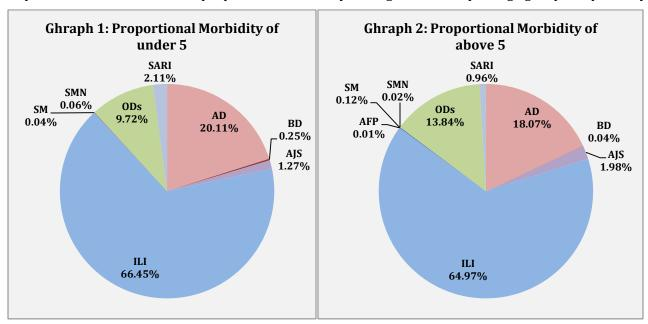
Syria: The PH&CCD Directorates-MOH & WHO

Highlights:

- One AFP was detected in Lattakia.
- Completeness Timeliness of Reporting
- The overall completeness of reporting was 77%; (860 out of total 1112 EWARS sentinel sites). (13) Governorates have reported this week. Raqqa did not report this week due to the restrictions imposed by ISIS.
- ❖ Timeliness of reporting is 76%.

The Morbidity Cases

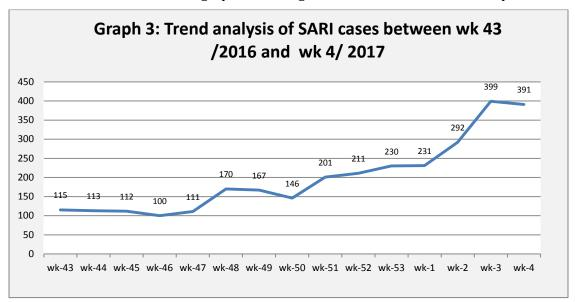
- Out of the 202,750 total consultations, a total of 25,687 EWARS notifiable cases were reported; of which 16,988 cases were Influenza like Illness (66%), 4,927 cases were Acute Diarrhoea (19%), 424 cases of AJS, 391 cases of Sever Acute Respiratory Infection, 36 cases of Bloody Diarrhoea, 21 cases of Suspected Measles, 10 cases of Suspected Meningitis, and 1 case of Acute Flaccid Paralysis.
- Graphs 1 and 2 below show the proportional morbidity among < 5 and ≥ 5 year age groups respectively.



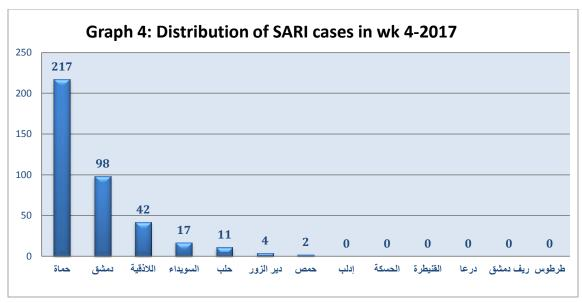
- ❖ AD constitutes (20, 11%) among < 5 and (18.07%) among ≥ 5, while ILI constitutes (66.45%) of the cases among <5 and (64.97) among \geq 5.
- ❖ 50% of the cases were distributed among males.52% of the cases were distributed among≥5 age group.
- ❖ In total 2,889 cases were reported as "other diseases". The most important diseases reported within this group were; 794 cases of Leishmaniasis (most of which were reported from Idleb 50%, Hamah 21%, and DierEzor 10%), 124 cases of Typhoid (most of which were reported from DierEzor 73%, Idleb 9%, and Hamah 6%), 85 cases of Brucellosis, 41 cases of Pertussis, and 13 cases of TB.

EWARS week: 4-2017 Page 1of 4

❖ Graph 3 shows the trend analysis of Acute Sever Respiratory Infections cases reported between week 43 of 2016 and week 4 of 2017. The graph shows slight decrease in the number of reported cases.



❖ Graph 4 below shows the distribution of cases per governorates. It shows that the governorates reporting the highest number of cases are (Hama, Damascus, and Lattakia). This might be due to active reporting from referral hospitals located in the mentioned governorates.



EWARS week: 4-2017 Page 2of 4

❖ The Response

Acute flaccid paralysis: Stool sample was collected from AFP case and sent to the reference lab in Damascus. Laboratory test for AFP cases detected in week 3 showed negative results for Polio.

Severe Acute Respiratory Infections: During the period from week (47) 2016 till week (4) 2017, total number of (84) samples were collected from SARI cases admitted to ICU and sent to the reference laboratory in Damascus, the results showed negative for H1N1 for all the cases, and 28 positive cases for A/H3.

The table below shows a comparison between reported cases in week 2 & week 3. It shows no increase in the number of for the mentioned diseases.

Table 2: comparison between reported cases in week 3 and week 4 in 2017

Disease	Week 3	Week 4
AD	5257	4927
BD	42	36
AWD	0	0
AJS	500	424
ILI	17458	16988
AFP	1	1
SM	19	21
SMN	9	10
SARI	399	391
TYF	143	124
PER	48	41
LSH	868	794
BRU	116	85
ТВ	11	13
SCA	687	685
LIC	1068	1013
СНР	328	314
Others	139	134

EWARS week: 4-2017 Page 3of 4

Table-1: Distribution of cases per age group, and by Governorate-week- 4, 2017:

Code	age group	Idleb	Hassaka	Raqqa	Sweida	Qunaitra	Lattakia	Aleppo	Hama	Homs	Daraa	Damascus	DierEzor	Rural Damascus	Tartous	Grand Total		
AD	< 5	251	33	0	30	66	298	343	95	137	162	478	349	179	70	2491	4927	
	≥ 5	197	24	0	35	79	308	452	59	57	103	544	273	203	102	2436	4927	
BD	< 5	0	0	0	2	2	4	0	0	0	2	4	17	0	0	31	36	
	≥ 5	0	0	0	2	1	0	0	0	0	1	1	0	0	0	5		
AWD	< 5	0	0	0	0	0	0	0	0	0	0	0	0	0	0	0	0	
	≥ 5	0	0	0	0	0	0	0	0	0	0	0	0	0	0	0		
AJS	< 5	44	0	0	0	3	6	49	2	6	6	11	29	1	0	157	424	
Ајз	≥ 5	44	0	0	0	4	14	98	14	13	8	32	22	6	12	267		
ILI	< 5	45	135	0	210	248	1732	1475	339	151	914	942	832	667	542	8232	16988	
	≥ 5	43	126	0	413	479	1871	1425	200	173	802	954	626	1068	576	8756		
AFP	< 5	0	0	0	0	0	0	0	0	0	0	0	0	0	0	0	1	
	≥ 5	0	0	0	0	0	1	0	0	0	0	0	0	0	0	1		
SM	< 5	0	0	0	0	1	0	0	0	0	1	1	0	2	0	5	21	
DI-1	≥ 5	0	0	0	0	0	0	0	0	0	0	6	4	6	0	16		
SMN	< 5	0	0	0	1	0	0	0	2	2	1	1	0	0	0	7	10	
31-114	≥ 5	0	0	0	0	0	0	0	0	0	0	2	0	0	1	3		
SARI	< 5	0	0	0	5	0	22	4	181	1	0	47	2	0	0	262	391	
	≥ 5	0	0	0	12	0	20	7	36	1	0	51	2	0	0	129		
Others	< 5	576	7	0	4	12	16	240	28	39	42	16	85	42	5	1112	2889	
	≥ 5	470	13	0	5	27	92	426	201	77	56	119	167	109	15	1777		
Total Su	m of < 5	916	175	0	252	332	2078	2111	647	336	1128	1500	1314	891	617	12297	25687	
Total Su	ım of ≥5	754	163	0	467	590	2306	2408	510	321	970	1709	1094	1392	706	13390		
To	otal	1670	338	0	922	4384	4519	1157	657	2098	3209	2408	2283	1323	25687	25	25687	

EWARS week: 4-2017