

# EWARS Weekly Bulletin Week No. 30: (23-29 July 2017)



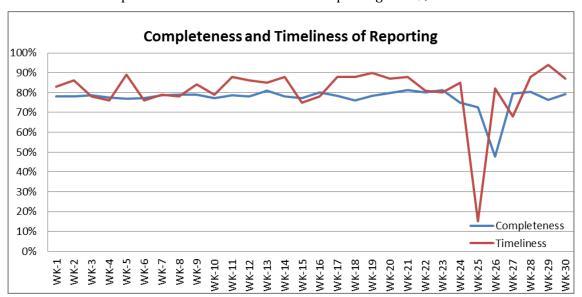
Syria: The PH&CCD Directorates-MOH & WHO

### Highlights:

- One acute watery diarrhoea case was reported from Lattakia national hospital.
- ❖ (5) AFP cases were reported during this week, (2) cases from Damascus, (2) cases from Deir-ez-Zor, and (1) case from Dar'a.
- ❖ (29) Suspected Measles cases were reported during this week: (8) from Deir-ez-Zor, (6) from Lattakia, and (5) from Homs.

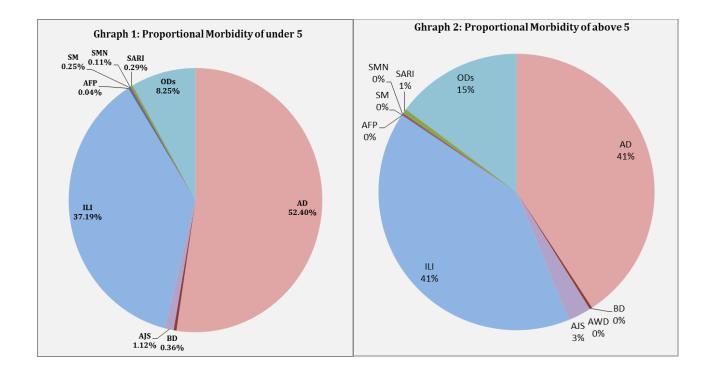
## Completeness& Timeliness of Reporting

The overall completeness of reporting was 79%; (897 out of total 1132 EWARS sentinel sites). (14) Governorates have reported this week. Timeliness of reporting is 87%.

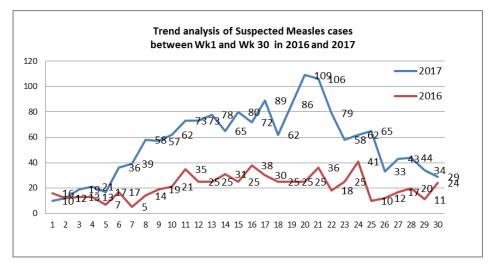


#### The Morbidity Cases

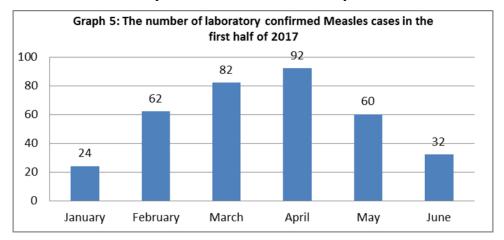
- Out of the 196,626 total consultations, a total of 18,997 EWARS notifiable cases were reported; of which 8,630cases were Acute Diarrhoea (45. %), 7,450 cases were Influenza like Illness (39%), 394 cases of AJS, 86 cases of Sever Acute Respiratory Infection, 61 cases of Bloody Diarrhoea, 29 cases of Suspected Measles, 28 cases of Suspected Meningitis, and 5 cases of Acute Flaccid Paralysis.
- Graphs 1 and 2 below show the proportional morbidity among < 5 and  $\ge 5$  year age groups respectively.



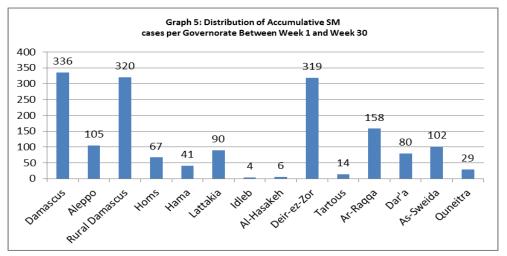
- ❖ AD constitutes (52%) among < 5 and (41 %) among ≥ 5, while ILI constitutes (31.19%) of the cases among <5 and (41) among ≥ 5.
- ❖ 50% of the cases were distributed among males. 60% of the cases were distributed among≥5 age group.
- ❖ In total 2.313 cases were reported as "other diseases". The most important diseases reported within this group were; 404 cases of Leishmaniasis (most of which were reported from Idleb 65%), 278 cases of Typhoid (most of which were reported from Deir-ez-Zor), 227 cases of Brucellosis, 27cases of Pertussis, 34 Mumps, and 17 cases of TB
  - ❖ **Graph 4** shows the trend analysis of suspected Measles cases reported between week 1 and week 30 of 2016 and 2017. It shows a decline in the trend of SM cases.



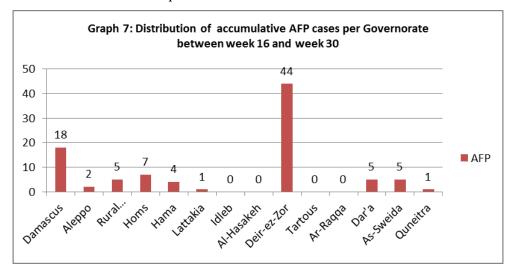
**Graph 5** shows the accumulative number of laboratory confirmed Measles cases reported during the first half of 2017. It shows that the pick of measles cases was in April.



❖ **Graph 6**: Shows the distribution of Suspected Measles per governorate in week 30, it shows most cases were reported from Deir-ez-Zor, then from each of Damascus, Hama, and Ar-Raqqa.



❖ **Graph 7:** Shows the distribution of accumulative AFP cases between week 16 and week 30 of 2017. It shows that most AFP cases were reported from Deir-ez-Zor.



**Table 1** shows a comparison between all notifiable cases in week 29 & week 30 in 2017.

Table 1: Comparison between reported cases in week 29 and week 30 in 2017, **Disease** WK 29 WK 30 AD 8,726 8,630 BD 96 61 **AWD** 0 1 AJS 348 394 ILI 6,956 7,450 AFP 5 10 SM 34 29 **SMN** 24 28 **SARI** 92 86 TYF 278 213 PER 15 27 LSH 267 404 **BRU** 244 227 ТВ 17 14 SCA 200 316 LIC 326 387 CHP 432 488 Others 118 135

## **\*** The Response

## cVDPV2 outbreak response:

The national response plan includes two immunization rounds each in Deir Ez-Zor and Raqqa governorates. Deir Ez-Zor activities include the southern part of Shadadi district in Hasakah governorate. The first mOPV2 round was carried out successfully in Deir-ez-Zor governorate between 22-26 July. A total of 259,958 children under 5 years of age were vaccinated, representing overall administrative coverage of 79%. Empty and unused mOPV2 vials were collected after the round for safe storage. The second round in Deir Ez-Zor is being planned for 19-23 August. Both mOPV2 and IPV will be used in the second round. Independent post campaign monitoring took place 29-30 July.

The first immunization round in Ar-Raqqa is expected to begin soon. 138,000 doses of mOPV2 vaccines were shipped from Damascus to Qamishly on 18 July. Social mobilization activities started on 27 July across all the planned targeted areas; 220 health educators and volunteers participated.

**Acute Watery Diarrhoea response**: One acute watery diarrhoea case was reported from Lattakia national hospital. Rapid Response Team in Lattakia DoH investigated the case, rapid diagnostic test of the stool specimen showed negative result of Cholera. In addition, water samples were collected and tested, the laboratory results showed no water contamination. The case was treated and fully recovered.

Table-2: Distribution of cases per age group, and by Governorate-week- 30, 2017:

| Code             | Age Group | Idleb | Hassaka | Raqqa | Sweida | Qunaitra | Lattakia | Aleppo | Hama | Homs | Daraa | Damascus | DierEzor | Rural Damascus | Tartous | Grand Total |        |
|------------------|-----------|-------|---------|-------|--------|----------|----------|--------|------|------|-------|----------|----------|----------------|---------|-------------|--------|
| AD               | < 5       | 303   | 39      | 21    | 167    | 88       | 568      | 687    | 164  | 191  | 191   | 668      | 468      | 327            | 95      | 3977        | 0.630  |
|                  | ≥ 5       | 219   | 19      | 20    | 223    | 83       | 661      | 983    | 140  | 178  | 186   | 830      | 472      | 422            | 217     | 4653        | 8,630  |
| BD               | < 5       | 0     | 0       | 2     | 7      | 0        | 1        | 5      | 0    | 0    | 3     | 3        | 6        | 0              | 0       | 27          | 61     |
|                  | ≥ 5       | 0     | 0       | 1     | 9      | 0        | 9        | 6      | 0    | 1    | 3     | 2        | 3        | 0              | 0       | 34          |        |
| AWD              | < 5       | 0     | 0       | 0     | 0      | 0        | 0        | 0      | 0    | 0    | 0     | 0        | 0        | 0              | 0       | 0           | 1      |
|                  | ≥ 5       | 0     | 0       | 0     | 0      | 0        | 1        | 0      | 0    | 0    | 0     | 0        | 0        | 0              | 0       | 1           |        |
| AJS              | < 5       | 9     | 0       | 3     | 0      | 2        | 1        | 25     | 3    | 3    | 5     | 9        | 19       | 6              | 0       | 85          | 394    |
|                  | ≥ 5       | 15    | 0       | 4     | 0      | 2        | 15       | 126    | 18   | 14   | 17    | 62       | 10       | 21             | 5       | 309         |        |
| ILI              | < 5       | 109   | 36      | 0     | 67     | 118      | 815      | 359    | 11   | 57   | 155   | 366      | 218      | 218            | 293     | 2822        | 7,450  |
|                  | ≥ 5       | 98    | 35      | 0     | 136    | 195      | 1081     | 559    | 32   | 90   | 251   | 668      | 285      | 531            | 667     | 4628        | 7,430  |
| AFP              | < 5       | 0     | 0       | 0     | 0      | 0        | 0        | 0      | 0    | 0    | 0     | 1        | 2        | 0              | 0       | 3           | 5      |
|                  | ≥ 5       | 0     | 0       | 0     | 0      | 0        | 0        | 0      | 0    | 0    | 1     | 1        | 0        | 0              | 0       | 2           |        |
| SM               | < 5       | 0     | 0       | 0     | 0      | 0        | 5        | 3      | 2    | 4    | 0     | 2        | 1        | 2              | 0       | 19          | 29     |
|                  | ≥ 5       | 0     | 0       | 0     | 1      | 0        | 1        | 0      | 0    | 1    | 0     | 0        | 7        | 0              | 0       | 10          |        |
| SMN              | < 5       | 0     | 0       | 1     | 2      | 0        | 2        | 0      | 3    | 0    | 0     | 0        | 0        | 0              | 0       | 8           | 28     |
|                  | ≥ 5       | 0     | 0       | 0     | 0      | 0        | 1        | 0      | 3    | 5    | 2     | 8        | 0        | 1              | 0       | 20          |        |
| SARI             | < 5       | 0     | 0       | 1     | 0      | 0        | 0        | 7      | 3    | 0    | 0     | 10       | 1        | 0              | 0       | 22          | 86     |
|                  | ≥ 5       | 1     | 0       | 0     | 6      | 0        | 9        | 4      | 2    | 0    | 0     | 42       | 0        | 0              | 0       | 64          |        |
| Other            | < 5       | 216   | 4       | 1     | 22     | 23       | 19       | 103    | 19   | 40   | 9     | 46       | 92       | 29             | 3       | 626         | 2,313  |
|                  | ≥ 5       | 351   | 21      | 1     | 53     | 22       | 72       | 371    | 164  | 126  | 34    | 86       | 233      | 132            | 21      | 1687        |        |
| Total Sum of < 5 |           | 637   | 79      | 29    | 265    | 231      | 1411     | 1189   | 205  | 295  | 363   | 1105     | 807      | 582            | 391     | 7589        | 18,997 |
| Total Sum of ≥ 5 |           | 684   | 75      | 26    | 428    | 302      | 1850     | 2049   | 359  | 415  | 494   | 1699     | 1010     | 1107           | 910     | 11408       |        |
| Total            |           | 1321  | 154     | 55    | 693    | 533      | 3261     | 3238   | 564  | 710  | 857   | 2804     | 1817     | 1689           | 1301    |             | 18,997 |