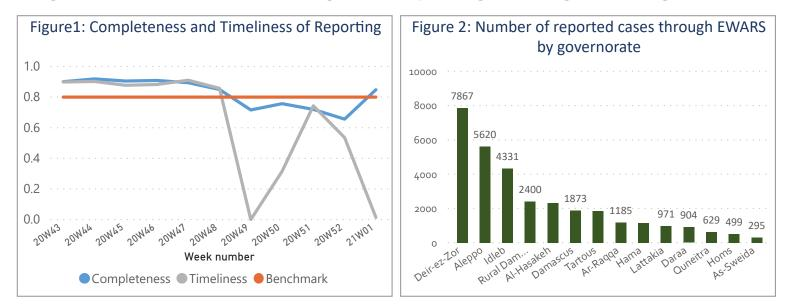


Highlights

- A total of 224,787 consultations were recorded in all the 14 governorates
- The leading causes of morbidity among all age groups were Influenza Like Illness 17,834 (55.94%) and Acute Diarrhea 7,469 (23.43%).
- A total of 1,744 suspected COVID-19 cases were reported by EWARS system, Most of the cases were reported from Daraa (408), Hama (345) and Tartous (309)
- MoH reported 658 confirmed cases of COVID-19, the cumulative number of COVID-19 confirmed cases is 12,274
- 1 AFP cases reported in Aleppo (1).
- 18 suspected measles cases in Idleb (9) Damascus (6) Rural Damascus (1) Deir-ez-Zor (1) Hama (1)

Performance Indicators

• A total of 1,157 out of 1364 active reporting sites (84.82%) in all 14 governorates of Syria reported through EWARS, with 1.47% timeliness among those sites providing data during the week (Figure 1)



Morbidity

• A total of 224,787 consultations were recorded in 1,157 health facilities in 14 governorates. Among them, 31,880 cases were EWARS notifiable health conditions (Figure 2)

• The leading causes of morbidity among all age groups were Influenza Like Illness 17,834 (55.94%) and Acute Diarrhea 7469 (23.43%).

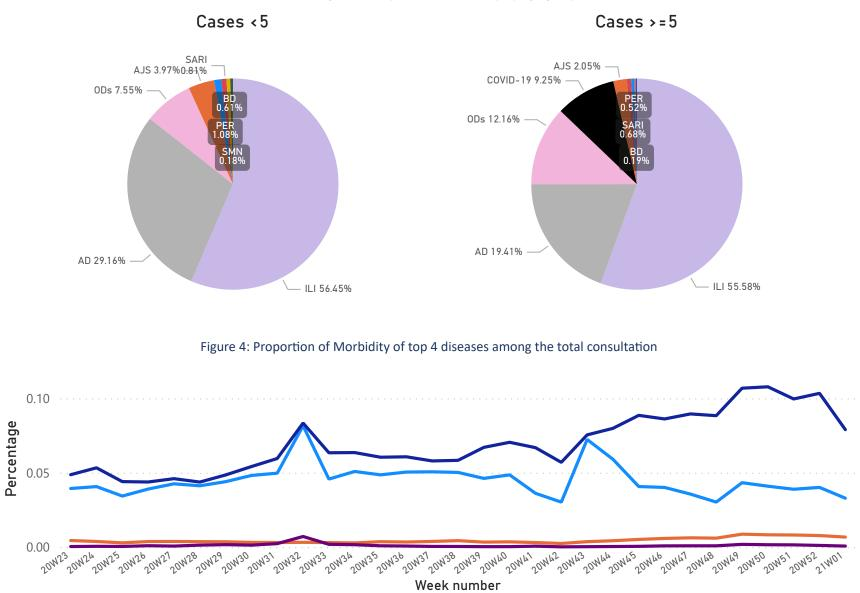
• Of the 31,880 total reported cases, 49.92% (15,913) were female, and 41.2% (13,133) were children under 5 years old

• Children under 5 years of age 56.45% of cases are ILI, and ILI representing 55.58% of the cases above 5 years during this reporting period (Figure 3)

• The proportional morbidity of ILI is 7.93% and **decrease of** trend was observed: -2.65% from the previous week (Figure 4)

• The proportional morbidity of AD is 3.32% and **decrease of** trend was observed: -4.74% from the previous week (Figure 4)







1. Waterborne Diseases

- There was 0 case of acute watery diarrhea (AWD)
- A total of 7,469 AD cases were reported during this week

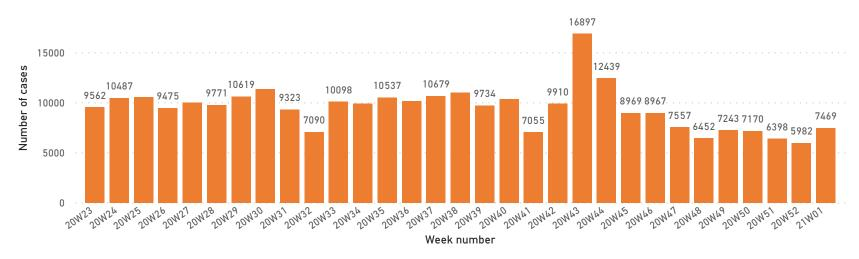


Figure 5: acute diarrhea by week

2. Vaccine Preventable Diseases

• 1 cases of acute flaccid paralysis (AFP) were reported in this week

• Number of suspected measles in thre reporting week was (18) cases. Most cases were reported from Idleb (9) Damascus (6) Rural Damascus (1) Deir-ez-Zor (1) Hama (1).

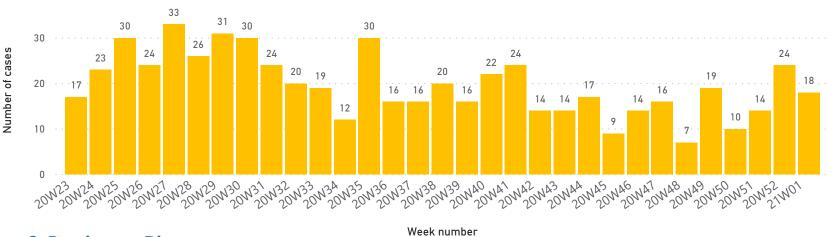


Figure 6: Suspected measles cases by week

3. Respiratory Diseases

• In total, 17,834 ILI cases were reported during week.

• In total, 233 SARI cases were reported, and the trend is shown in (Figure 7). Most of the cases were reported from Damascus (103) Al-Hasakeh (44) Hama (36) Aleppo (22) Tartous (12) Deir-ez-Zor (7) Lattakia (5) Homs (4)

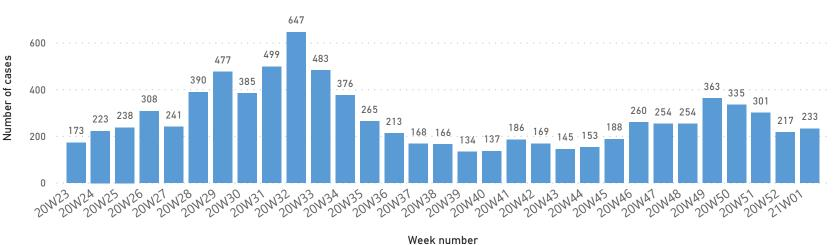


Figure 7: SARI cases by week

4. Other Diseases

• 3,271 cases were reported as "other diseases" through EWARS. The health conditions with the highest incidents were Leishmaniasis (1,592) Lice (607) and Scabis (366)

• During this week, most of suspected leishmaniasis cases were reported from Aleppo (689) Deir-ez-Zor (503) Hama (128)

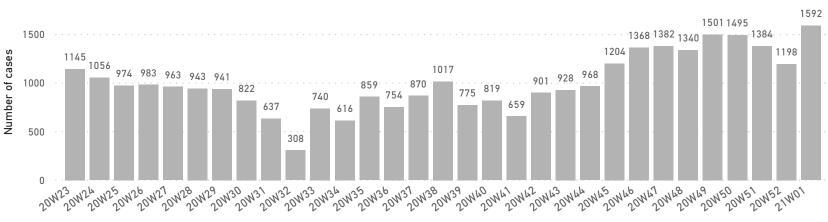


Figure 8: Suspected Leishmaniasis cases by week

Week number

COVID-19

• As of 9 January 2021, a total of 12,274 **confirmed** cases – in 13 governorates, Damascus (2,294) (18.69%), Homs (1,927)

(15.7%), Aleppo (1897) (15.46%), Rural Damascus (1,385) (11.28%), Lattakia (1,345) (10.96%), Dar'a (902) (7.35%), Tartous (883) (7.19%), As-Sweida (760) (6.19%), Hama (568) (4.63%), Quneitra (222) (1.81%), Deir-ez-Zor (49)(0.4%), Al-Hasakeh (35) (0.29%), Ar-Raqqa (7) (0.06%),

• 169 cases are Travell Related (1.38%), 814 cases are Contact with confirmed case (6.63%), 11291 cases are undefined source of exposure (91.99%),

• A total of 1,744 suspected COVID-19 cases were reported by EWARS system, in this week. Most of cases were reported from Daraa (408), Hama (345) and Tartous (309)

• Number of deaths related to COVID-19 is 768 in 11 governorates, CFR 6.3%

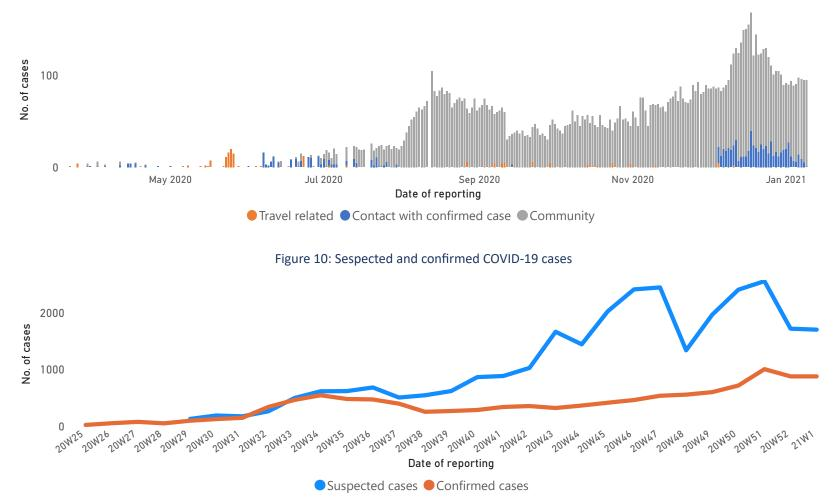


Figure 9: exposure of confirmed COVID-19 cases by type of exposure

Comparison with Previous Week by Health

DiseaseName	20W50	20W51	20W52	21W01	Total
Acute bloody diarrhea	108	99	73	115	395
Acute Diarrhea	7,170	6,398	5,982	7,469	27,019
Acute Flaccid Paralysis	3	0	3	1	7
Acute Watery diarrhea (suspected cholera)	0	0	0	0	0
Brucellosis	119	75	80	103	377
chicken pox	181	180	197	180	738
COVID-19 Suspected	2,472	2,557	1,721	1,744	8,494
Influenza Like Illness	18,774	16,296	15,327	17,834	68,231
Leishmaniasis	1,495	1,384	1,198	1,592	5,669
Lice	680	605	544	607	2,436
Measles and Rubella	10	14	24	18	66
Meningitis	34	42	45	48	169
Mumps	46	51	50	46	193
Others	122	244	151	149	666
Pertussis	122	120	93	240	575
SARI	335	301	217	233	1,086
Scabis	517	446	435	366	1,764
Suspected Hepatitis (Jaundice)	711	801	806	907	3,225
Tuberculosis	13	12	18	15	58
Typhoid Fever	260	246	153	213	872
Total	33,172	29,871	27,117	31,880	122,040

Case Distribution by Age Group, and by Governorate

Week

2021 Week 01 (03 - 09 Janauary 2021)

Priority Disease: 4.74 2.022 1.146 2.923 1.550 6.527 251 1.550 6.277 251 6.527 251 6.527 251 6.527 251 6.527 251 6.527 251 6.527 251 6.527 251 6.527 251 6.527 751 6.527 751 6.527 751 6.52 272 751 6.52 272 751 751 751 751 751 751 751 751 751 751 751 751 751 751 751 751 751 751 751 751 751 751 751 751 751 751 751 751 751 751 751 751 751 751 751 751 751 751 751 751 751 751 751 751 751 751 751 751 751 751 751 751 751 751 751 751	DiseaseGroup	Aleppo	Al- Hasakeh	Ar-Raqqa	As- Sweida	Damascus	Daraa	Deir-ez- Zor	Hama	Homs	Idleb	Lattakia	Quneitra	Rural Damascus	Tartous	Total
Symme 2002 740 193 122 731 198 2478 128 171 186 416 275 173 180 741 275 193 737 730 730 730 730 730 730 730 730 730 730 730 730 730 730 730 730 730 730 730 730 730 730 730 730 730 730 730 730 730 730 730 730 730 730 730 730 730 730 730 730 730 730 730 730 730 730 730 730 730 730 730 730 730 730 730 730 730 730 730 730 730 730 730 730 730 730 730 730 730 730 730 730 730 730 730 730 730 730	Priority Diseases	4,736	2,032	1,145			857	6,927	961	452	3,658	953	622	2,298	1,826	28,609
Less ban Syeers 1,260 633 272 400 339 68 2.244 410 62 640 537 738 260 74.448 Less ban Syeers 610 335 212 17 243 64 697 135 55 646 68 38 98 168 38 98 168 38 98 168 38 98 168 38 98 168 38 98 168 38 98 168 38 168 38 168 38 168 38 168 38 168 38 168 38 168 38 168 38 168 38 17 17 168 17 17 17 18 17 18 48 17 18 18 18 18 18 18 18 18 18 18 18 18 18 18 18 18 18 18 18	Influenza Like Illness	3,348	1,273	465	172	1,150	268	4,762	273	253	1,640	694	471	1,779	1,286	17,834
Acute Darwhee 1,100 BB2 356 400 514 172 1.076 282 111 1.082 207 7.080 3.00 3.00 3.00 3.00 3.00 3.00 3.00 3.00 3.00 3.00 3.00 3.00 3.00 3.00 3.00 3.00 3.00 3.00 3.00 3.00 3.00 3.00 3.00 3.00 3.00 3.00 3.00 3.00 3.00 3.00 3.00 3.00 3.00 3.00 3.00 3.00 3.00 3.00 3.00 3.00 3.00 3.00 3.00 3.00 3.00 3.00 3.00 3.00 3.00 3.00 3.00 3.00 3.00 3.00 3.00 3.00 3.00 3.00 3.00 3.00 3.00 3.00 3.00 3.00 3.00 3.00 3.00 3.00 3.00 3.00 3.00 3.00 3.00 3.00 3.00 3.00 3.00 3.00 3.00	5 years or more	2,092	740	193	132	751	185	2,478	133	171	816	416	276	1,041	996	10,420
Less then Syams 610 395 212 17 243 54 497 185 55 846 85 38 194 40 38.383 CVVID-19 Supported 147 6 147 6 72 116 575 72 178 100 77.4 100 77 728 100 77.4 100 77 728 100 77.4 100 77 728 100 77.4 100 77 728 100 17.9 100 77 728 100 17.9 100 17.9 100 17.0 17.0 100 17.0 100 100 100 11.0 100 100 100 100 100 100 130 100 130 100 100 100 100 100 100 100 100 100 100 100 100 100 100 100 100 100 100 100 100 100 100 <td>Less than 5 years</td> <td>1,256</td> <td></td> <td></td> <td>40</td> <td></td> <td></td> <td>2,284</td> <td></td> <td></td> <td>824</td> <td></td> <td></td> <td></td> <td>290</td> <td>7,414</td>	Less than 5 years	1,256			40			2,284			824				290	7,414
Svensor moment 550 287 141 250 277 141 570 147 60 836 774 150 73 288 150 73 288 150 73 288 150 73 74 300 172 Systes of moment 1a1 6 76 61 448 70 178 10 35 74 300 173 Support (hegattide 53 20 223 4 10 0 0 2 3 1 2 0 0 0 0 23 3 1 2 0 0 0 0 23 3 1 2 0 0 0 0 23 3 1 2 0 0 0 0 23 3 1 0 0 0 0 0 0 0 0 0 0 0 0 0 0 0 0 0	Acute Diarrhea	1,160	682	356	40	514	172	1,476	282	115	1,682	240	111	432	207	7,469
Control As supported 147 6 76 61 408 21 345 72 78 10 37 74 309 17.34 Less than 5 years 5 0 0 0 0 0 0 0 0 2 2 0 0 100 17.8 10 35 7.4 300 17.8 10 35 7.4 300 17.8 10 30 10 907 10 37 7.4 30 10 907 10 32 1 10 0 0 0 10 32 1 10 0 32 10 10 0 32 10 0 0 10 10 0 0 0 0 0 0 0 0 0 0 0 0 0 0 0 0 0 0 0 0 0 0 0 0 0 0 0	Less than 5 years	610	395	212	17	243	54	897	135	55	846	85	38	194	49	3,830
Syears res 141 6 76 61 108 21 345 70 178 10 35 74 300 1784 Stepseted Hegattis 13 20 00 00 00 00 00 00 00 00 00 00 00 00 00 00 00 00 00 00 00 00 00 00 00 00 00 00 00 00 00 00 00 00 00 00 00 00 00 00 00 00 00 00 00 00 00 00 00 00 00 00 00 00 00 00 00 00 00 00 00 00 00 00 00 00 00 00 00 00 00 00 00 00 00 00 00 00 00 00 00 00 <	5 years or more	550	287	144			118	579	147	60	836	155		238	158	3,639
Less than 5 years 6 20 20 20 20 20 20 20 20 20 20 20 20 20 20 20 20 20 20 20 20 20 20 20 20 20 20 20 20 20 20 20 20 20 20 20 20 20 20 20 20 20 20 20 20 20 20 20 20 20 20 20 20 20 20 20 20 20 20 20 20 20 20 20 20 20 20 20 20 20 20 20 20 20 20 20 20 20 20 20 20 20 20 20 20 20 20 20 20 20 20 20 20 20 20 20 20 20 20 20 20 20 20 20 20 20 20 20 20 20 20<	COVID-19 Suspected	147	6		76	61	408	21	345	72	178	10	37	74	309	1,744
Supersortion (shandled) 53 20 223 4 11 8 417 13 6 64 4 2 12 10 907 Less thin 5 years 18 9 165 0 3 1 286 2 0 32 1 1 0 0 522 Syears or more 2 1 0 0 0 166 2 0 35 0 0 0 240 Syears or more 22 1 0 0 113 0 27 13 4 0 0 0 10 23 13 0 0 13 15 24 0 0 10 10 10 10 10 10 10 10 10 10 10 10 10 10 10 10 10 10 10 10 10 10 10 10 10 10 10 10	5 years or more	141	6		76	61	408	21	345	70	178	10	35	74	309	1,734
drainaba construct System 10 construct System 10 construct System 10 10 10 10 10 10 10 10 10 10 10 10 10 10 10 10 10 10 10 10 10 10 10 10 10 10 10 10 10 10 10 10 10 10 10 10 10 10 10 10 10 10 10 10 10 10 10 10 10 10 10 10 10 10 10 10 10 10 10 10 10 10 10 10 10 10 10 10 10 10 10 10 10 10 10 10 10 10 10 10 10 10 10 10 10 10 10 10 10 10 10 10 10	Less than 5 years	6			0	0	0	0	0	2			2	0	0	10
Less than 5 years 18 9 165 0 3 1 28 0 32 3 1 1 2 0 385 Pertussis 2 11 0 0 0 0 0 385 31 11 1 0 0 385 Syears or more 0 0 0 0 0 0 0 0 0 0 0 0 0 0 0 0 0 0 0 0 0 0 0 0 0 0 0 0 0 0 0 0 0 0 0 0 0 0 0 0 0 0 0 0 0 0 0 0 0 0 0 0 0 0 0 0 0 0 0 0 0 0 0 0 0 0 0 0 0 0	Suspected Hepatitis	53	20	283	4	11	8	417	13		64	4	2	12	10	907
Syears arrange 35 11 118 4 8 7 131 11 6 62 1 1 10 0 20 Less than 5 years 2 1 0 0 0 0 166 2 0 64 2 0 44 0 5 0 0 0 11 25 0 0 0 12 233 Syears 22 44 0 0 0 10 10 2 14 0 5 0 0 0 11 235 0 0 0 0 0 11 13 31 14 0 23 0 0 0 0 0 1 13 31 1 1 10 1 10 1 10 10 10 10 1 10 10 10 10 10 10 10 10 10 10 10 <th1< td=""><td>(Jaundice)</td><td></td><td></td><td></td><td></td><td></td><td></td><td></td><td></td><td></td><td></td><td></td><td></td><td></td><td></td><td></td></th1<>	(Jaundice)															
Pretussis 2 1 0 0 0 0 164 0 35 0 0 0 142 Syeps or more 0 0 0 7 35 4 0 5 0 0 0 12 23 Syeps or more 12 20 0 7 35 4 4 0 5 0 0 0 12 23 Syeps or more 12 20 0 7 35 2 0 0 0 0 0 0 0 0 0 0 0 0 0 0 0 0 0 0 0 0 0 0 0 0 0 0 0 0 0 0 0 0 0 0 0 0 0 0 0 0 0 0 0 0 0 0 0 0 0 0 0	Less than 5 years	18	9	165	0	3	1	286	2	0	32	3	1	2	0	522
less than 5 years 2 1 0 0 0 1014 0 0 35 0 0 0 1014 Syears 0 0 0 0 0 0 0 0 0 0 0 0 0 0 0 0 0 0 0 0 0 0 0 0 0 0 0 0 0 0 0 0 0 0 0 0 0 0 0 0 0 0 0 0 0 0 0 0 0 0 0 0 0 0 0 0 0 0 0 0 0 0 0 0 0 0 0 0 0 0 0 0 0 0 0 0 0 0 0 0 0 0 0 0 0 0 0 0 0	5 years or more			118					11	6				10	10	385
System condition 0 0 0 0 0 0 0 0 0 0 0 0 0 0 0 0 0 0 0 0 0 0 0 0 0 0 0 0 0 0 0 0 0 0 0 0 0 0 0 0 0 0 0 0 0 0 0 0 0 0 0 0 0 0 0 0 0 0 0 0 0 0 0 0 0 0 0 0 0 0 0 0 0 0 0 0 0 0 0 0 0 0 0 0 0 0 0 0 0 0 0 0 0 0 0 0 0 0 0 0 0 0 0 0 0	Pertussis	2	1	0	0	0	0	166	2	0	69	0	0	0	0	240
Skate 22 44 0 0 10 10 7 36 4 0 5 0 0 12 28 Syears more 10 24 0 0 70 0 2 4 4 0 5 0 0 0 0 0 0 0 0 0 0 0 0 0 0 0 0 0 0 0 0 0 0 0 0 0 0 0 0 0 0 0 0 0 0 0 0 0 0 0 0 0 0 0 0 0 0 0 0 0 0 0 0 0 0 0 0 0 0 0 0 0 0 0 0 0 0 0 0 0 0 0 0 0 0 0 0 0 <td>Less than 5 years</td> <td>2</td> <td>1</td> <td>0</td> <td>0</td> <td>0</td> <td>0</td> <td>104</td> <td>0</td> <td>0</td> <td>35</td> <td>0</td> <td>0</td> <td>0</td> <td>0</td> <td>142</td>	Less than 5 years	2	1	0	0	0	0	104	0	0	35	0	0	0	0	142
system or more 12 20 0 70 0 2 4 4 0 5 0 0 10 127 sext han Syvars 2 5 31 0 32 0 0 0 0 0 0 0 0 0 0 0 0 0 0 0 0 0 0 0 0 0 0 0 0 0 0 0 0 0 0 0 0 0 0 0 0 0 0 0 0 0 0 0 0 0 0 0 0 0 0 0 0 0 0 0 0 0 0 0 0 0 0 0 0 0 0 0 0 0 0 0 0 0 0 0 0 0 0 0 0 0 0 0	5 years or more									0				0	0	98
Less than S years 10 24 0 0 31 0 75 32 0 0 0 0 0 0 1 115 Less than S years 2 5 17 0 2 0 0 0 0 0 0 0 0 0 0 0 0 0 0 0 0 0 0 0 0 0 0 0 0 0 0 0 0 0 0 0 0 0 0 0 0 0 0 0 0 0 0 0 0 0 0 0 0 0 0 0 0 0 0 0 0 0 0 0 0 0 0 0 0 0 0 0 0 0 0 0 0 0 0 0 0 0 0 0 0 0 0 0 0 0 0 0 0 0 0 0 0 0		22	44	0	0	103	0	7	36	4	0	5	0	0	12	233
Less than 5 years 10 24 0 0 41 0 72 0 0 0 0 0 0 1 115 Less than 5 years 2 5 17 0 2 0 53 0 0 0 0 0 0 0 0 0 0 0 0 0 0 0 0 0 0 0 0 0 0 0 0 0 0 0 0 0 0 0 0 0 0 0 0 0 0 0 0 0 0 0 0 0 0 0 0 0 0 0 0 0 0 0 0 0 0 0 0 0 0 0 0 0 0 0 0 0 0 0 0 0 0 0 0 0 0 0 0 0 0 0 0 0 0 0 0 0 0 0 0	5 years or more	12	20	0	0	70	0	2	4	4	0	5	0	0	10	127
Acute fieldedy diarthen 2 5 31 0 4 0 72 0 0 0 0 0 0 0 0 0 0 0 0 0 0 0 0 0 0 0 0 0 0 0 0 0 0 0 0 0 0 0 0 0 0 0 0 0 0 0 0 0 0 0 0 0 0 0 0 0 0 0 0 0 0 0 0 0 0 0 0 0 0 0 0 0 0 0 0 0 0 0 0 0 0 0 0 0 0 0 0 0 0 0 0 0 0 0 0 0 0 0 0 0 0 0 0 0 0 <td></td> <td></td> <td></td> <td></td> <td></td> <td>33</td> <td></td> <td></td> <td>32</td> <td></td> <td></td> <td>0</td> <td>0</td> <td>0</td> <td>2</td> <td>106</td>						33			32			0	0	0	2	106
Less than 5 years 2 5 17 0 2 0 0 0 0 0 0 0 0 0 0 0 0 0 0 0 0 0 0 0 0 0 0 0 0 0 0 0 0 0 0 0 0 0 0 0 0 0 0 0 0 0 0 0 0 0 0 0 0 0 0 0 0 0 0 0 0 0 0 0 0 0 0 0 0 0 0 0 0 0 0 0 0 0 0 0 0 0 0 0 0 0 0 0 0 0 0 0 0 0 0 0 0 0 0 0 0 0 0 0 0				31			0			0			0	0		
Syears or more 0 1 1 1 0 2 0 1 0 0 0 0 0 0 0 0 0 0 0 0 0 1 6 0 1 6 0 1 0 0 1 6 0 1 0 0 0 0 1 2 1 0 0 0 0 0 0 0 0 0 0 0 0 0 0 0 0 0 0 0 0 0 0 0 0 0 0 0 0 0 0 0 0 0 0 0 0 0 0 0 0 0 0 0 0 0 0 0 0 0 0 0 0 0 0 0 0 0 0 0 0 0 0 0 0		2	5	17	0	2	0	53	0	0	0	0	0	0	1	80
Internation 1 1 10 0 1 1 5 9 2 16 0 1 0 1 2 1 0 1 0 1 2 1 0 0 1 25 1 0 0 1 25 1 0 0 1 25 2 1 0 0 0 1 0 0 0 1 0 0 0 1 0 0 0 0 0 0 0 0 0 0 0 0 0 0 0 0 0 0 0 0 0 0 0 0 0 0 0 0 0 0 0 0 0 0 0 0 0 0 0 0 0 0 0 0 0 0 0 0 0 0 0 0 0 0 0			0	14	0	2	0		0	0			0	0	0	
isyman 0 1 6 0 1 0 0 3 2 1 0 0 0 1 2 Sestina Sveras 0 0 0 0 0 6 0 1 1 0 9 0 0 1 0 1 System or more 0 0 0 0 0 0 0 0 0 0 0 0 0 0 0 0 0 0 0 0 0 0 0 0 0 0 0 0 0 0 0 0 0 0 0 0 0 0 0 0 0 0 0 0 0 0 0 0 0 0 0 0 0 0 0 0 0 0 0 0 0 0 0 0 0 0 0 0 0 <		1	1	10	0	1	1	5	9	2	16	0	1	0	1	
Less than 5 years 1 0 4 0 0 6 0 1 1 0 0 0 0 0 0 0 0 0 0 0 0 0 0 0 0 0 0 0 0 0 0 0 0 0 0 0 0 0 0 0 0 0 0 0 0 0 0 0 0 0 0 0 0 0 0 0 0 0 0 0 0 0 0 0 0 0 0 0 0 0 0 0 0 0 0 0 0 0 0 0 0 0 0 0 0 0 0 0 0 0 0 0 0 0 0 0 0 0 0 0 0 0 0 0 0 0 0 0 0 0 0 0 0 0 0 0 0		0	1	6	0	1	0			2		0	0	0	1	
Measles and Rubella 0 0 0 0 0 1 1 0 9 0 0 1 0 1 0 0 1 0 0 1 0 0 0 1 0 0 0 1 0 0 0 0 0 0 0 0 0 0 0 0 0 0 0 0 0 0 0 0 0 0 0 0 0 0 0 0 0 0 0 0 0 0 0 0 0 0 0 0 0 0 0 0 0 0 0 0 0 0 0 0 0 0 0 0 0 0 0 0 0 0 0 0 0 0 0 0 0 0 0 0 0 0 0 0 0	· · ·		0	4	0	0			6	0		0	1	0	0	
iess than 5 years 0 0 0 0 6 0 1 0 6 0 0 0 0 0 0 0 0 0 0 0 0 0 0 0 0 0 0 0 0 0 0 0 0 0 0 0 0 0 0 0 0 0 0 0 0 0 0 0 0 0 0 0 0 0 0 0 0 0 0 0 0 0 0 0 0 0 0 0 0 0 0 0 0 0 0 0 0 0 0 0 0 0 0 0 0 0 0 0 0 0 0 0 0 0 0 0 0 0 0 0 0 0 0 0 0		0				6	0		1				0			
Syears or more 0 0 0 0 0 0 0 0 0 0 0 0 0 0 0 0 0 0 0 0 0 0 0 0 0 0 0 0 0 0 0 0 0 0 0 0 0 0 0 0 0 0 0 0 0 0 0 0 0 0 0 0 0 0 0 0 0 0 0 0 0 0 0 0 0 0 0 0 0 0 0 0 0 0 0 0 0 0 0 0 0 0 0 0 0 0 0 0 0 0 0 0 0 0 0 0 0 0 0 0 0 0 0 0 0		0	0	0	0	6	0	1	1	0	6	0	0	1	0	
Actte Flaccid Paralysis 1 0 0 0 0 0 0 0 0 0 0 0 0 0 0 0 0 0 0 0 0 0 0 0 0 0 0 0 0 0 0 0 0 0 0 0 0 0 0 0 0 0 0 0 0 0 0 0 0 0 0 0 0 0 0 0 0 0 0 0 0 0 0 0 0 0 0 0 0 0 0 0 0 0 0 0 0 0 0 0 0 0 0 0 0 0 0 0 0 0 0 0 0 0 0 0 0 0 0 0 0 0 0 0 0		-			0				0				0	0		
Syears or more 1 0 0 0 0 0 0 0 0 0 0 0 0 0 0 0 0 0 0 0 0 0 0 0 0 0 0 0 0 0 0 0 0 0 0 0 0 0 0 0 0 0 0 0 0 0 0 0 0 0 0 0 0 0 0 0 0 0 0 0 0 0 0 0 0 0 0 0 0 0 0 0 0 0 0 0 0 0 0 0 0 0 0 0 0 0 0 0 0 0 0 0 0 0 0 0 0 0 0 0 0 0 0 0 0								-					-			
Instrand Syears 0 0 0 0 0 0 0 0 0 0 0 0 0 0 0 0 0 0 0 0 0 0 0 0 0 0 0 0 0 0 0 0 0 0 0 0 0 0 0 0 0 0 0 0 0 0 0 0 0 0 0 0 0 0 0 0 0 0 0 0 0 0 0 0 0 0 0 0 0 0 0 0 0 0 0 0 0 0 0 0 0 0 0 0 0 0 0 0 0 0 0 0 0 0 0 0 0 0 0 0 0 0 0 0 0		1				0										
Acte Watery diarrhead (suspected cholera) 0 0 0 0 0 0 0 0 0 0 0 0 0 0 0 0 0 0 0 0 0 0 0 0 0 0 0 0 0 0 0 0 0 0 0 0 0 0 0 0 0 0 0 0 0 0 0 0 0 0 0 0 0 0 0 0 0 0 0 0 0 0 0 0 0 0 0 0 0 0 0 0 0 0 0 0 0 0 0 0 0 0 0 0 0 0 0 0 0 0 0 0 0 0 0 0 0 0 0 0 0 0 0 0																
Syears or more 0 0 0 0 0 0 0 0 0 0 0 0 0 0 0 0 0 0 0 0 0 0 0 0 0 0 0 0 0 0 0 0 0 0 0 0 0 0 0 0 0 0 0 0 0 0 0 0 0 0 0 0 0 0 0 0 0 0 0 0 0 0 0 0 0 0 0 0 0 0 0 0 0 0 0 0 0 0 0 0 0 0 0 0 0 0 0 0 0 0 0 0 0 0 0 0 0 0 0 0 0 0 0 0 0	Acute Watery diarrhea		-	1			1	1								Í.
Other Diseases 884 274 40 3 23 47 940 187 47 673 18 7 102 26 3,271 Lefsmaniasis 669 105 0 2 1 0 503 128 7 102 0 0 37 18 1,55 Syears or more 556 57 0 2 1 0 328 98 7 46 0 0 88 1 411 Lice 79 16 13 0 6 0 70 17 4 309 17 0 18 2 667 Syears or more 53 7 12 0 6 0 70 17 2 187 17 0 13 2 386 Less than S years 26 9 1 0 0 131 15 17 1 0 0 13 2 <td< td=""><td></td><td></td><td>0</td><td></td><td></td><td></td><td></td><td></td><td></td><td></td><td></td><td></td><td></td><td>0</td><td></td><td>0</td></td<>			0											0		0
Leishmaniasis 689 105 0 2 1 0 503 128 7 102 0 0 37 18 1,592 S years or more 566 57 0 2 1 0 328 98 7 46 0 0 29 17 1,151 Less than 5 years 79 16 13 0 6 0 128 17 4 309 17 0 16 2 607 S years or more 53 7 12 0 6 0 70 17 2 18 173 20 3 2 386 Less than 5 years 70 41 0 0 3 0 131 15 19 78 0 0 3 5 265 S years or more 20 16 0 0 18 117 6 1 45 0 0 1131 15 <td>Less than 5 years</td> <td>0</td> <td>0</td> <td>0</td> <td></td> <td></td> <td>0</td> <td>0</td> <td></td> <td></td> <td></td> <td></td> <td></td> <td></td> <td></td> <td>0</td>	Less than 5 years	0	0	0			0	0								0
Syears or more 566 57 0 2 1 0 328 98 7 46 0 0 29 17 1,151 Less than 5 years 123 48 0 0 0 175 30 0 56 0 0 8 1 441 Less than 5 years 7 16 13 0 6 0 70 17 2 187 17 0 13 2 386 Less than 5 years 26 9 1 0 0 3 0 131 15 19 78 0 0 4 5 366 5 years or more 50 25 0 0 18 117 6 1 45 0 0 3 5 253 Less than 5 years 20 16 0 18 117 6 1 45 0 0 13 5 253 Less than 5 y	Other Diseases	884	274	40	3	23	47	940	187	47	673	18	7	102	26	3,271
Less than 5 years 123 48 0 0 0 175 30 0 56 0 0 8 1 441 Lice 79 16 13 0 6 0 176 177 0 16 2 677 Syears or more 53 7 12 0 6 0 70 17 2 187 177 0 13 2 588 Syears or more 26 9 1 0 0 3 0 131 15 19 78 0 0 4 5 366 Syears or more 20 16 0 0 1 0 36 2 8 29 0 0 1 0 113 Typhoid Fever 2 7 11 0 0 18 177 6 1 45 0 0 1 0 144 Syears or more	Leishmaniasis	689	105	0	2	1	0	503	128	7	102	0	0	37	18	1,592
Lice 79 16 13 0 6 0 128 17 4 309 17 0 16 2 607 Syears or more 53 7 12 0 6 0 70 17 2 187 17 0 13 2 386 Less than 5 years 26 9 1 0 0 3 0 131 15 19 78 0 0 2 386 Scabis 70 41 0 0 2 0 95 13 11 49 0 0 3 5 253 Less than 5 years 20 16 0 0 18 117 6 1 44 5 366 2 3 5 0 169 18 169 13 14 44 10 0 1 0 1 10 1 169 14 10 16	5 years or more	566	57	0	2	1	0	328	98	7	46	0	0	29	17	1,151
S years or more 53 7 12 0 6 0 70 17 2 187 17 0 13 2 386 Less than 5 years 26 9 1 0 0 0 58 0 2 122 0 0 3 0 221 Scabis 70 41 0 0 3 0 231 15 19 78 0 0 3 0 221 Syears or more 50 25 0 0 2 0 97 13 11 49 0 0 3 5 253 Less than 5 years 20 16 0 0 18 117 6 1 45 0 0 6 0 113 13 14 49 0 0 13 13 14 49 0 0 13 13 13 13 14 14 0 0 113 13 14 14 16 13 14 16 13	Less than 5 years	123							30	0	56					441
Less than 5 years 26 9 1 0 0 58 0 2 122 0 0 3 0 221 Scabis 70 41 0 0 3 0 131 15 19 78 0 0 4 5 366 5 years or more 50 25 0 0 2 0 95 13 11 49 0 0 3 5 366 Typhol Fever 2 7 11 0 0 18 117 6 1 45 0 0 6 0 213 Syears or more 2 2 10 0 18 117 6 1 45 0 0 0 16 10 0 0 10 16 Less than 5 years 0 5 1 0 0 2 33 2 17 2 1 57 0 1 0 10 10 Less than 5 years 8 1 0 <t< td=""><td>Lice</td><td>79</td><td>16</td><td>13</td><td>0</td><td>6</td><td>0</td><td>128</td><td>17</td><td>4</td><td>309</td><td>17</td><td>0</td><td>16</td><td>2</td><td>607</td></t<>	Lice	79	16	13	0	6	0	128	17	4	309	17	0	16	2	607
Less than 5 years 26 9 1 0 0 58 0 2 122 0 0 3 0 221 Scabis 70 41 0 0 3 0 131 15 19 78 0 0 4 5 366 5 years or more 50 25 0 0 2 0 95 13 11 49 0 0 3 5 366 Typhol Fever 2 7 11 0 0 18 117 6 1 45 0 0 6 0 213 Syears or more 2 2 10 0 18 117 6 1 45 0 0 0 16 10 0 0 10 16 Less than 5 years 0 5 1 0 0 2 33 2 17 2 1 57 0 1 0 10 10 Less than 5 years 8 1 0 <t< td=""><td>5 years or more</td><td>53</td><td>7</td><td>12</td><td>0</td><td>6</td><td>0</td><td>70</td><td>17</td><td>2</td><td>187</td><td>17</td><td>0</td><td>13</td><td>2</td><td>386</td></t<>	5 years or more	53	7	12	0	6	0	70	17	2	187	17	0	13	2	386
Scabis 70 41 0 0 3 0 131 15 19 78 0 0 4 55 366 Syears or more 50 25 0 0 2 0 95 13 11 49 0 0 3 5 253 Less than 5 years 20 16 0 0 1 0 36 2 8 29 0 0 1 0 113 Typhoid Fever 2 7 11 0 0 18 117 6 1 10 0 0 2 10 0 15 19 78 0 0 10 131 10 0 0 131 10 10 0 131 14 10 131 11 113 11 10 10 133 131 10 10 133 131 10 133 131 10 131		26		1	0	0	0		0	2	122	0	0	3	0	221
Less than 5 years 20 16 0 0 1 0 36 2 8 29 0 0 1 0 113 Typhold Fever 2 7 11 0 0 18 117 6 1 45 0 0 6 213 5 years or more 2 2 10 0 18 115 6 1 10 0 5 0 169 Less than 5 years 0 5 1 0 0 2 0 0 35 0 14 0 44 chicken pox 23 4 3 0 3 5 30 4 2 97 0 4 4 180 5 years or more 15 3 3 0 2 3 17 2 1 57 0 1 0 149 5 6 sthan 5 years 8 1 0 0 16 0 3 6 0 1 2 7 0 81<				0								0			5	366
Less than 5 years 20 16 0 0 1 0 36 2 8 29 0 0 1 0 113 Typhold Fever 2 7 11 0 0 18 117 6 1 45 0 0 6 213 5 years or more 2 2 10 0 18 115 6 1 10 0 5 0 169 Less than 5 years 0 5 1 0 0 2 0 0 35 0 14 0 44 chicken pox 23 4 3 0 2 3 0 2 97 0 4 4 180 5 years or more 15 3 3 0 2 3 17 2 1 57 0 1 0 14 180 5 years or more 2 95 0 0 16 0 3 6 0 1 2 7 0 81 1	5 years or more	50	25	0	0	2	0	95	13	11	49	0	0	3	5	253
Typhoid Fever 2 7 11 0 0 18 117 6 1 45 0 0 6 0 213 Syears or more 2 2 10 0 0 18 115 6 1 10 0 0 5 0 169 Less than 5 years 0 5 1 0 3 5 30 4 2 97 0 4 4 1 180 Syears or more 15 3 3 0 2 3 17 2 1 57 0 1 0 1 180 Syears or more 15 3 3 0 2 3 17 2 1 40 0 3 4 0 105 Less than 5 years 8 1 0 0 1 2 0 1 2 7 0 81 Less than 5 years		20	16	0	0	1	0	36	2	8	29	0	0	1	0	
5 years or more 2 2 10 0 18 115 6 1 10 0 5 0 169 Less than 5 years 0 5 1 0 0 2 0 0 35 0 1 0 44 chicken pox 23 4 3 0 3 5 30 4 2 97 0 4 4 1 180 5 years or more 15 3 3 0 2 3 7 2 1 57 0 1 0 11 10 110 10 110 Less than 5 years 8 1 0 0 19 0 6 12 0 1 3 11 0 10 149 5 years or more 2 44 0 0 3 6 0 1 2 7 0 81 Less than 5 years 0 51 0 0 0 3 6 0 1 2 1 0		2	7	11	0	0	18			1			0	6		
Less than 5 years 0 5 1 0 0 2 0 0 35 0 1 0 44 chicken pox 23 4 3 0 3 5 30 4 2 97 0 4 4 1 180 5 years or more 15 3 3 0 2 3 17 2 1 57 0 1 0 1 105 Less than 5 years 8 1 0 0 1 2 13 2 1 40 0 3 4 0 75 Others 2 95 0 0 16 0 3 6 0 1 2 7 0 11 0 149 9 0 6 12 0 1 2 7 0 81 1 149 149 149 149 149 149 149 140 140 16 12 11 12 13 11 0 14 16		1				0	18			1			0	5		
chicken pox 23 4 3 0 3 5 30 4 2 97 0 4 4 1 180 5 years or more 15 3 3 0 2 3 17 2 1 57 0 1 0 1 105 Less than 5 years 8 1 0 0 1 2 13 2 1 57 0 1 0 1 105 Less than 5 years 8 1 0 0 1 2 13 2 1 40 0 3 4 0 75 Others 2 95 0 0 0 19 0 6 12 0 1 3 11 0 149 5 years or more 2 44 0 0 3 6 0 0 1 4 0 688 Brucellosis 7 4 13 1 6 5 17 11 2 2 0 0<		0	5			0	0	2	0		35		0	1	0	
5 years or more 15 3 3 0 2 3 17 2 1 57 0 1 0 1 105 Less than 5 years 8 1 0 0 1 2 13 2 1 40 0 3 4 0 75 Others 2 95 0 0 0 19 0 6 12 0 1 3 11 0 149 5 years or more 2 44 0 0 0 16 0 3 6 0 1 2 7 0 81 Less than 5 years 0 51 0 0 0 3 0 3 6 0 1 2 7 0 81 Less than 5 years 0 0 5 0 0 3 6 0 1 1 2 0 0 2 0 0 33 3 3 0 1 0 3 3 1 1			4		0	3						0	4	4		
Less than 5 years 8 1 0 0 1 2 13 2 1 40 0 3 4 0 75 Others 2 95 0 0 0 19 0 6 12 0 1 3 11 0 149 5 years or more 2 44 0 0 16 0 3 6 0 1 2 7 0 81 Less than 5 years 0 51 0 0 0 3 0 3 6 0 1 2 7 0 81 Less than 5 years 0 51 0 0 0 3 0 3 6 0 1 2 7 0 81 Less than 5 years 0 0 5 0 0 4 0 0 9 0 0 2 0 0 S years or more 1 2 0 0 1 0 1 0 1 0 1 </td <td></td> <td></td> <td></td> <td></td> <td></td> <td>2</td> <td></td> <td></td> <td></td> <td></td> <td></td> <td></td> <td></td> <td>0</td> <td></td> <td></td>						2								0		
Others 2 95 0 0 19 0 6 12 0 1 3 11 0 149 5 years or more 2 44 0 0 16 0 3 6 0 1 2 7 0 81 Less than 5 years 0 51 0 0 0 3 0 3 6 0 0 1 4 0 68 Brucellosis 7 4 13 1 6 5 21 11 2 11 0 0 22 0 103 5 years or more 7 4 8 1 6 5 17 11 2 2 0 0 20 0 83 Less than 5 years 0 0 5 0 0 0 31 0 0 1 0 37 Less than 5 years 0 0 0		8	1	0	0		2	13	2		40	0		4		
5 years or more 2 44 0 0 16 0 3 6 0 1 2 7 0 81 Less than 5 years 0 51 0 0 0 3 6 0 0 1 4 0 68 Brucellosis 7 4 13 1 6 5 21 11 2 11 0 0 22 0 103 5 years or more 7 4 8 1 6 5 17 11 2 2 0 0 20 0 83 Less than 5 years 0 0 5 0 0 0 4 0 0 9 0 0 2 0 20 83 Less than 5 years 0 0 0 0 0 0 0 0 0 0 31 0 0 0 37 23 <						0										
Less than 5 years051000303660014068Brucellosis74131652111211002201035 years or more74816651711220020083Less than 5 years0050040090020083Less than 5 years1200310020083Mumps12003100200835 years or more1200310020083Less than 5 years00001010031002002020Mumps12000101003100110465 years or more12000000000000000000000000000000000000000000000000		-														
Brucellosis 7 4 13 1 6 5 21 11 2 11 0 0 22 0 103 5 years or more 7 4 8 1 6 5 17 11 2 2 0 0 20 0 83 Less than 5 years 0 0 5 0 0 4 0 9 0 0 2 0 83 Less than 5 years 0 0 5 0 0 4 0 9 0 0 2 0 20 Mumps 1 2 0 0 1 0 10 0 31 0 0 1 0 4 37 S years or more 1 2 0 0 0 0 0 0 0 0 0 0 37 Less than 5 years 11 0 0 0		0	51	0		0	3	0	3	6	0	0	1			
5 years or more 7 4 8 1 6 5 17 11 2 2 0 0 20 0 83 Less than 5 years 0 0 5 0 0 4 0 0 9 0 0 20 20 20 20 20 20 20 20 20 20 20 20 20 20 20 20 20 20 20 20 20 20 20 20 20 20 20 20 20 20 20 20 20 20 20 20 20 20 20 20 20 20 20 20 20 20 20 20 20 20 20 20 20 20 20 20 20 20 20 20 20 20 20 20 20 20 20 20 20 20 20 20 20 20 20 20 20 20 20 20 20 20 20		7	4				5				11	0				
Less than 5 years 0 0 5 0 0 4 0 9 0 0 2 0 20 Mumps 1 2 0 0 1 0 10 0 0 31 0 0 1 0 46 5 years or more 1 2 0 0 1 0 1 0 31 0 0 1 0 37 Less than 5 years 0 0 0 0 0 9 0 0 31 0 0 1 0 37 Less than 5 years 0 0 0 0 0 0 0 0 0 0 0 9 0 0 0 0 0 0 0 9 0 0 0 0 0 0 0 0 0 0 0 0 0 0 0 0 0 0 0 0 0 0 0 0 0 0 0 0 0		1														
Mumps 1 2 0 0 1 0 10 0 31 0 0 1 0 46 5 years or more 1 2 0 0 1 0 1 0 31 0 0 1 0 37 Less than 5 years 0 0 0 0 0 0 0 0 0 9 0 0 0 0 0 9 0 0 0 0 0 9 0 0 0 0 0 9 0 0 0 0 0 9 0 0 0 0 0 9 0 0 0 0 0 0 0 0 0 0 0 0 0 0 0 0 0 0 0 0 0 0 0 0 0 0 0 0 0 0 0 0																
5 years or more 1 2 0 0 1 0 31 0 0 1 0 37 Less than 5 years 0 0 0 0 0 0 9 0 0 0 0 9 0 0 0 0 9 0 0 0 0 9 0 0 0 0 9 0 0 0 0 0 9 0 0 0 0 0 9 0 0 0 0 0 0 0 0 0 0 0 0 0 0 0 0 0 0 0 0 0 0 0 0 0 0 0 0 0 0 0 0 0 0 0 0 0 0 0 0 0 0 0 0 0 0 0 0 0 0 0		1	2	0	0						31					
Less than 5 years 0 0 0 0 0 9 0 0 0 0 9 0 0 0 0 0 9 0 0 0 0 0 0 0 0 0 0 0 0 0 0 0 0 0 0 0 0 0 0 0 0 0 0 0 0 0 0 0 0 0 0 0 0 0 0 0 0 0 0 0 0 0 0 0 0 0 0 0 0 0 0 0 0 0 0 0 0 0 0 0 0 0 0 0 0 0 0 0 0 0 0 0 0 0 0 0 0 0 0 0 0 0 0 0 0		1														
Tuberculosis 11 0 0 3 0 0 0 0 0 1 0 15 5 years or more 11 0 0 0 0 0 0 0 0 1 0 15 Less than 5 years 0 0 0 0 0 0 0 0 0 0 0 1 0 15																
5 years or more 11 0 0 0 3 0 0 0 0 0 1 0 15 Less than 5 years 0 0 0 0 0 0 0 0 0 0 0 0 0 0 1 0 15				0	0											
Less than 5 years 0 0 0 0 0 0 0 0 0 0 0 0 0 0 0 0 0 0 0		1														
							5									
			-				904					971	629		-	