

EWARS Weekly Bulletin

Week No.9: (22 - 28 February 2015)



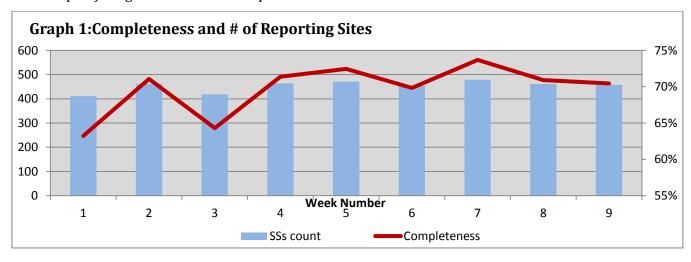
Syria: The PH&CCD Directorates-MOH & WHO

Highlights:

- ❖ 1 AFP case was detected in Hamah.
- ❖ An increase in number of AJS cases was noticed this week
- ❖ There is an increase in number of SARI cases was noticed this week.

Completeness& Timeliness of Reporting

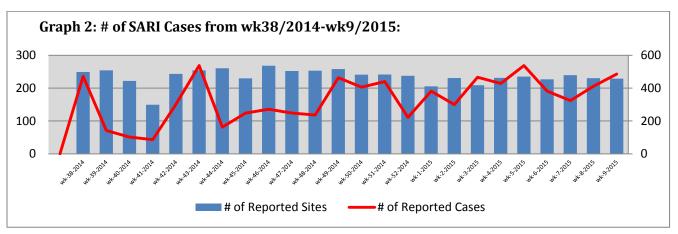
❖ The overall completeness of reporting was 70%; (458 out of total 650 EWARS sentinel sites). (See Graph 1). 14 governorates have reported this week.



❖ Timeliness of reporting is 97%.

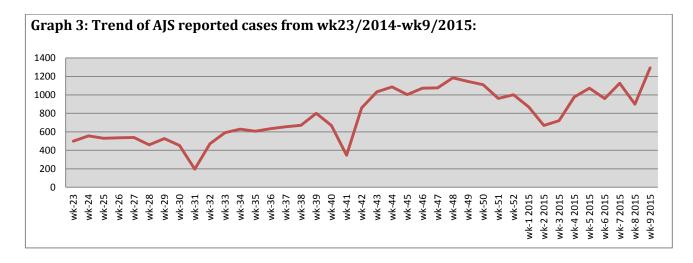
The Morbidity Cases

- ❖ Out of the 168,191 total consultations, a total of 16,657cases were reported; of which 9,443 cases were Influenza like Illness (57%), 3,280 cases were Acute Diarrhoea (20%), 1,292 cases of AJS, 243 cases of Sever Acute Respiratory Infection, 48 cases of Bloody Diarrhoea, 40 cases of Suspected Measles, 21 cases of Meningitis, and 1 AFP case.
- ❖ Below chart reflects the trend in the number of SARI cases in 2014 and 2015 in the period between week 38 2014 and week 9-2015.



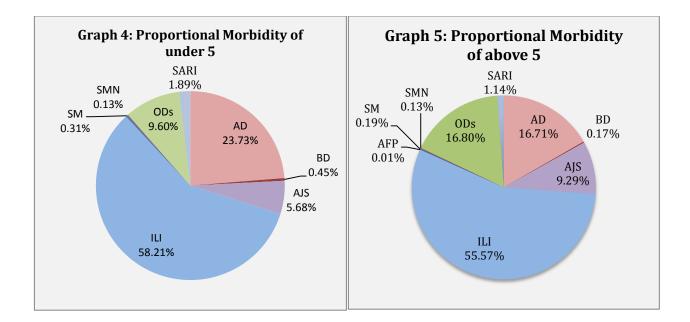
EWARS week: 9-2015 Page 1of 4

❖ Graph 3displays the trend of the (30,492) AJS cases between wk23/2014-wk9/2015. The distribution of the cases per governorates shows that Damascus, Idleb, and Rural Damascus have the highest number of cases for this week. An increase in the number of cases was noticed for this week.



- ❖ In total, 2,289 cases were reported as "other diseases". The most important diseases reported within this group were: 390 cases of Leishmaniasis (most of which were reported from Hamah 30%, Rural Damascus 18%, and Aleppo 16%), 121 cases of Typhoid (most of which were reported from Rural Damascus 33%, DierEzor 31%, and Idleb 26%), 51 cases of Brucellosis (most of which were reported from Damascus 31% and Rural Damascus 20%), 19 cases of Pertussis and 16 cases of TB.
- ❖ 58% of the cases were distributed among ≥ 5 age group.
- ❖ ILI consists (58.21%) of the cases among <5 and (55.52%) among \geq 5, while AD cases consists (23.72%) among <5 and (16.69%) among \geq 5.
- ❖ Graphs 4 and 5 below show the proportional morbidity among < 5 and ≥ 5 year age groups respectively.

EWARS week: 9-2015 Page 2of 4



❖ 51% of cases were distributed among males.

The Response

AFP: Stool samples were collected from the AFP case and sent to the reference lab in Damascus. The last national vaccination campaign was implemented between 15th and 19th February.

AJS and water and food borne diseases An awareness campaign about food and water borne diseases was continued in public health centres, the IDPs shelters, schools, and through media (TV programmes, radio programmes, newspapers ...).

EWARS week: 9-2015 Page 3of 4

Table-1: Distribution of cases per age group, and by Governorate-week-9, 2015:

| Code | age group | Idleb | Hassaka | Raqua | Sweida | Qunaitra | Lattakia | Aleppo | Hamah | Homs | Daraa | Damascus | DierEzor | Rural Damascus | Tartous | Grand Total | |
|-----------------------|--------------|-------|---------|-------|--------|----------|----------|--------|-------|------|-------|----------|----------|-------------------|---------|-------------|-------|
| AD | < 5 | 175 | 83 | 75 | 91 | 49 | 174 | 123 | 80 | 53 | 90 | 330 | 162 | 158 | 36 | 1679 | 3280 |
| | ≥ 5 | 241 | 63 | 40 | 93 | 73 | 104 | 84 | 72 | 78 | 40 | 337 | 137 | 189 | 50 | 1601 | |
| BD | < 5 | 0 | 4 | 0 | 4 | 4 | 6 | 1 | 0 | 0 | 8 | 1 | 4 | 0 | 0 | 32 | 48 |
| | ≥ 5 | 0 | 0 | 0 | 3 | 4 | 0 | 0 | 0 | 1 | 2 | 4 | 2 | 0 | 0 | 16 | |
| AWD | < 5 | 0 | 0 | 0 | 0 | 0 | 0 | 0 | 0 | 0 | 0 | 0 | 0 | 0 | 0 | 0 | 0 |
| | ≥ 5 | 0 | 0 | 0 | 0 | 0 | 0 | 0 | 0 | 0 | 0 | 0 | 0 | 0 | 0 | 0 | |
| AJS | < 5 | 144 | 2 | 19 | 5 | 6 | 14 | 8 | 14 | 29 | 3 | 49 | 72 | 37 | 0 | 402 | 1292 |
| | ≥5 | 175 | 0 | 8 | 17 | 7 | 21 | 32 | 48 | 45 | 3 | 296 | 69 | 168 | 1 | 890 | |
| ILI | < 5 | 351 | 5 | 41 | 430 | 11 | 601 | 676 | 101 | 84 | 85 | 562 | 503 | 293 | 376 | 4119 | 9443 |
| | ≥5 | 617 | 1 | 23 | 598 | 12 | 535 | 717 | 174 | 146 | 79 | 837 | 462 | 512 | 611 | 5324 | |
| AFP | < 5 | 0 | 0 | 0 | 0 | 0 | 0 | 0 | 0 | 0 | 0 | 0 | 0 | 0 | 0 | 0 | 1 |
| | ≥5 | 0 | 0 | 0 | 0 | 0 | 0 | 0 | 1 | 0 | 0 | 0 | 0 | 0 | 0 | 1 | |
| SM | < 5 | 3 | 1 | 8 | 2 | 0 | 1 | 0 | 0 | 0 | 0 | 3 | 4 | 0 | 0 | 22 | 40 |
| | ≥ 5 | 10 | 0 | 2 | 0 | 0 | 1 | 0 | 0 | 0 | 0 | 0 | 5 | 0 | 0 | 18 | |
| SMN | < 5 | 1 | 0 | 0 | 0 | 0 | 1 | 0 | 4 | 0 | 0 | 3 | 0 | 0 | 0 | 9 | 21 |
| | ≥ 5 | 5 | 0 | 1 | 0 | 0 | 0 | 0 | 2 | 0 | 0 | 4 | 0 | 0 | 0 | 12 | |
| SARI | < 5 | 4 | 57 | 0 | 5 | 0 | 0 | 0 | 49 | 0 | 0 | 19 | 0 | 0 | 0 | 134 | 243 |
| | ≥ 5 | 7 | 25 | 0 | 9 | 0 | 0 | 0 | 14 | 0 | 0 | 50 | 0 | 4 | 0 | 109 | |
| Others | < 5 | 39 | 0 | 1 | 0 | 60 | 30 | 254 | 26 | 8 | 22 | 33 | 71 | 131 | 4 | 679 | 2289 |
| | ≥ 5 | 230 | 0 | 4 | 10 | 88 | 144 | 364 | 145 | 73 | 24 | 119 | 89 | 307 | 13 | 1610 | |
| Total Sum of < 5 | | 717 | 152 | 144 | 537 | 130 | 827 | 1062 | 274 | 174 | 208 | 1000 | 816 | 619 | 416 | 7076 | 16657 |
| Total Sum of \geq 5 | | 1285 | 89 | 78 | 730 | 184 | 805 | 1197 | 456 | 343 | 148 | 1647 | 764 | 1180 | 675 | 9581 | 10007 |
| Total | | 2002 | 241 | 222 | 1267 | 314 | 1632 | 2259 | 730 | 517 | 356 | 2647 | 1580 | 1799 | 1091 | 16657 | |

EWARS week: 9-2015