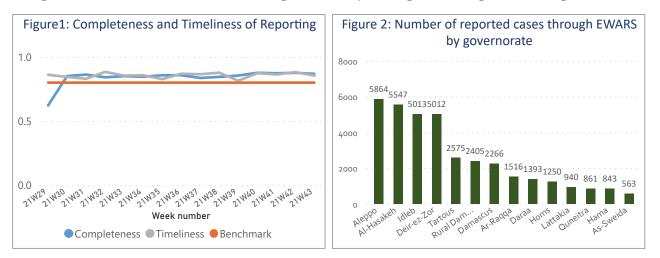


Highlights

- A total of 233,853 consultations were recorded in all the 14 governorates
- The leading causes of morbidity among all age groups were Influenza Like Illness 19,822 (53.14%) and Acute Diarrhea 8,280 (22.2%).
- A total of 23,197 suspected COVID-19 cases were reported by EWARS system, Most of the cases were reported from Aleppo (3,822), Idleb (3,101) and Deir-ez-Zor (2,845)
- MoH reported 1,924 confirmed cases of COVID-19, the cumulative number of COVID-19 confirmed cases is 43,146
- 2 AFP cases reported Deir-ez-Zor.
- 23 suspected measles cases in Idleb (13) Daraa (3) Aleppo (3) Damascus (2) Rural Damascus (1) Al-Hasakeh (1)

Performance Indicators

• A total of 1,190 out of 1,369 active reporting sites (86.92%) in all 14 governorates of Syria reported through EWARS, with 85.46% timeliness among those sites providing data during the week (Figure 1)



Morbidity

• A total of 233,853 consultations were recorded in 1,190 health facilities in 14 governorates. Among them, 37,302 cases were EWARS notifiable health conditions (Figure 2)

• The leading causes of morbidity among all age groups were Influenza Like Illness 19,822 (53.14%) and Acute Diarrhea 8,280 (22.2%).

• Of the 37,302 total reported cases, 51.48% (19,203) were female, and 36.36% (13,564) were children under 5 years old

• Children under 5 years of age 52.9% of cases are ILI, and ILI representing 53.27% of the cases above 5 years during this reporting period (Figure 3)

• The proportional morbidity of ILI is 8.48% and the upwards trend was observed: 0.61% from the previous week (Figure 4)

• The proportional morbidity of AD is 3.54% and the **down**wards trend was observed: -0.68% from the previous week (Figure 4)

Figure 3: Proportional morbidity by age group

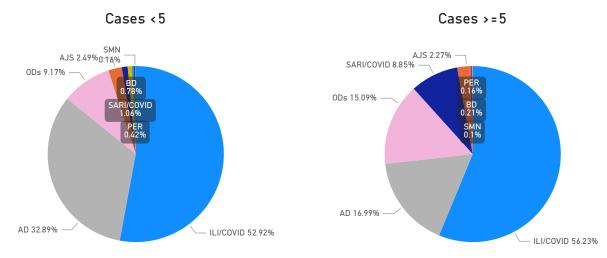
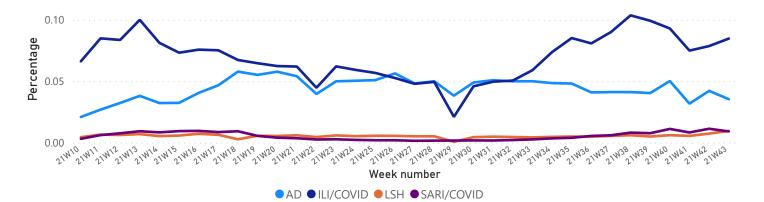


Figure 4: Proportion of Morbidity of top 4 diseases among the total consultation by week



1. Waterborne Diseases

- There was 1 case of acute watery diarrhea (AWD)
- A total of 8,280 AD cases were reported during this week

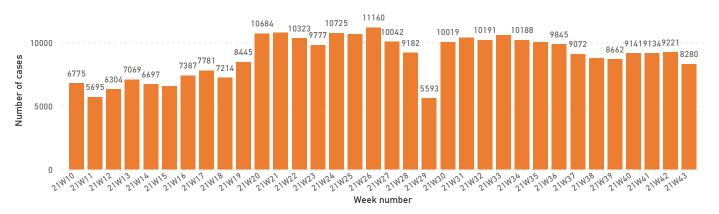


Figure 5: Number of acute diarrhea by week

2. Vaccine Preventable Diseases

• 26 cases of acute flaccid paralysis (AFP) were reported in this week

• Number of suspected measles in thre reporting week was (23) cases. Most cases were reported from Idleb (13) Daraa (3) Aleppo (3) Damascus (2) Rural Damascus (1) Al-Hasakeh (1).

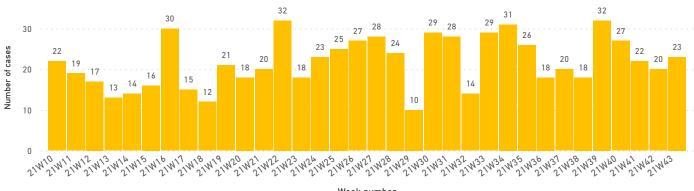


Figure 6: Suspected measles cases by week

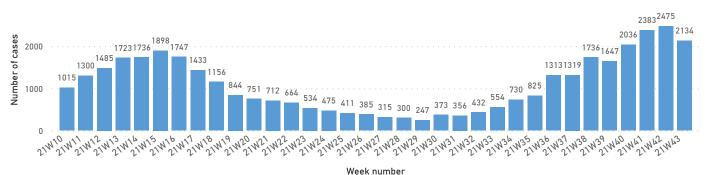
3. Respiratory Diseases

Week number

• In total, 19,822 ILI cases were reported during week.

• In total, 3,375 SARI cases were reported, and the trend is shown in (Figure 7). Most of the cases were reported from Idleb (1,241) Aleppo (366) Tartous (340) As-Sweida (273) Hama (267) Damascus (241) Daraa (236) Al-Hasakeh (113) (113) Rural Damascus (80) Ar-Raqqa (77) Deir-ez-Zor (22) Lattakia (4) Quneitra (2)





4. Other Diseases

• 4,637 cases were reported as "other diseases" through EWARS. The health conditions with the highest incidents were Leishmaniasis (2,233) Lice (1,042) and Scabis (385)

• During this week, most of suspected leishmaniasis cases were reported from AI-Hasakeh (1,161) Aleppo (681) Idleb (149)

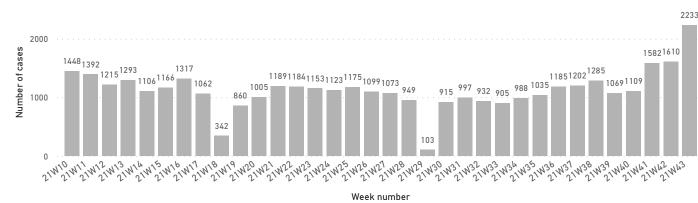


Figure 8: Suspected Leishmaniasis cases by week

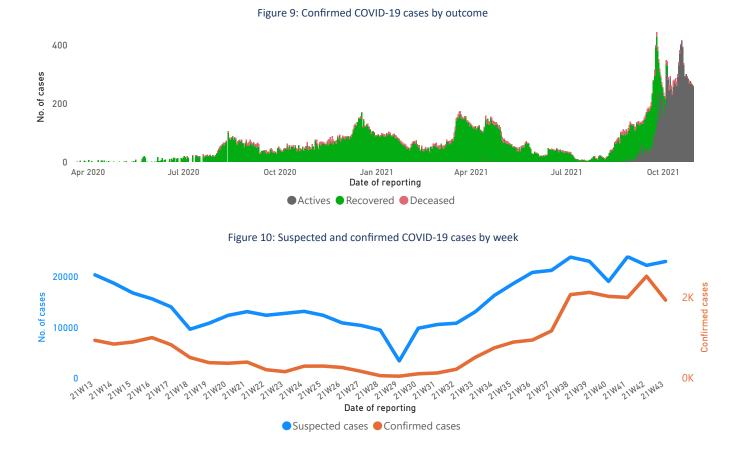
COVID-19

• As of 30 October 2021, a total of 43146 confirmed cases – in 14 governorates, Damascus (8,390) (19.45%), Lattakia (7,828) (18.14%), Aleppo (7,193) (16.67%), Homs (4,646) (10.77%), Rural Damascus (4,118) (9.54%), Tartous (2,593) (6.01%), Dar'a (2,199) (5.1%), As-Sweida (2,037) (4.72%), Hama (1,986) (4.6%), Quneitra (790)(1.83%), Al-Hasakeh (689) (1.6%), Deir-ez-Zor (645) (1.49%), Ar-Raqqa (25) (0.06%), Idleb (7) (0.02%),

• Number of deaths related to COVID-19 is 2,560 in 11 governorates, CFR 5.9%

• A total of 23,197 suspected COVID-19 cases were reported by EWARS system, in this week. Most of cases were reported from Aleppo (3,822), Idleb (3,101) and Deir-ez-Zor (2,845)

• 10829 cases are Still Active (25.1%), 29,624 cases are Recovered (68.66%). (6.24%),



Comparison with Previous Week by Health

DiseaseName	21W40	21W41	21W42	21W43	Total
Acute bloody diarrhea	158	179	175	153	665
Acute Diarrhea	9,141	9,134	9,221	8,280	35,776
Acute Flaccid Paralysis	7	2	6	2	17
Acute Watery diarrhea (suspected cholera)	0	0	0	1	1
Brucellosis	136	159	149	150	594
chicken pox	116	138	143	168	565
Influenza Like Illness	16,939	21,565	17,196	19,822	75,522
Leishmaniasis	1,109	1,582	1,610	2,233	6,534
Lice	814	775	930	1,042	3,561
Measles and Rubella	27	22	20	23	92
Meningitis	56	50	39	45	190
Mumps	95	110	107	82	394
Others	147	195	167	279	788
Pertussis	72	51	70	93	286
SARI	2,036	2,383	2,475	2,134	9,028
Scabis	339	336	295	385	1,355
Suspected Hepatitis (Jaundice)	673	700	648	847	2,868
Tuberculosis	16	26	23	17	82
Typhoid Fever	229	260	265	281	1,035
Total	32,110	37,667	33,539	36,048	139,364

Case Distribution by Age Group, and by Governorate

Week

2021 Week 43 (24 - 30 October 2021)

WEEK			JU OCIUDE	2021)											
DiseaseGroup	Aleppo	Al- Hasakeh	Ar-Raqqa	As- Sweida	Damascus	Daraa	Deir-ez- Zor	Hama	Homs	ldleb	Lattakia	Quneitra	Rural Damascus	Tartous	Total
Priority Diseases	4,850	4,102	1,452	547	2,221	1,258	4,593	660	1,181	3,982	868	831	2,309	2,557	31,411
Suspected Hepatitis	135	15	240	0	20	15	125	36	134	62	51				84
(Jaundice) Less than 5 years	48	7	108	0	7	6	93	11	13	29	14	0	1	0	333
5 years or more	87	8	132	0	13	9	32	25	121	33	37	2	6	5	510
SARI	366	113	77	273	241	236	22	267	113	0	4	2	80	340	2,134
Less than 5 years	18	17	9	1	52	0	0	20	1	0	0	2	0	24	144
5 years or more	348	96	68	272	189	236	22	247	112	0	4	0	80	316	1,990
Pertussis	2	0	0	0	0	0	54 34	0	1	36 20	0	0	0	0 0	93 57
Less than 5 years	0	0	0	0	0	0	20	0	0	16	0	0	0	0	30
5 years or more Meningitis	1	0		0			6	6	1	11	- 0	0	3	0	45
Less than 5 years	1	0	9	0	1	1	2	2	1	4	0	0	1	0	22
5 years or more	0	0	3	0	3	0	4	4	0	7	0	0	2	0	23
Measles and Rubella	3	1	0	0			0	0	0	13	0	0	1	0	23
Less than 5 years	3	1	0	0	2	3	0	0	0	4	0	0	1	0	14
5 years or more Influenza Like Illness	0 3,456	0 2,605	0 561	0 234	0 1,475	0 808	0 2,823	0 162	0 742	9 1.860	0 622	0 762	0 1,733	0	9 19,822
Less than 5 years	3,456	1,022	285	44	535	184	2,823	76	207	928	235	216	545	1,979 318	7,176
5 years or more	2,329	1,583	276	190	940	624	1,369	86	535	932	387	546	1,188	1,661	12,646
Acute Watery diarrhea (suspected cholera)	0	0	0			0	0		1				0		1
Less than 5 years	0	0	0			0	0		0						C
5 years or more		0				0			1				0		1
Acute Flaccid Paralysis	0	0	0	0	11	0	2	0	0	0	0	0	0	0 0	2
Less than 5 years	0	0	0	0	0	0	1	0	0	0	0	0	0	0	
5 years or more Acute Diarrhea	887	1.360	496	39		186	1.494	189	189	2.000	191	65		233	8,280
Less than 5 years	466	759	276	16	273	79	962	129	63	1,020	114	24	212	66	4,459
5 years or more	421	601	220	23	193	107	532	60	126	980	77	41	273	167	3,821
Acute bloody diarrhea	0	8	66	1	2	9	67	0	0	0	0	0	0	0	153
Less than 5 years	0	8	31	1	0	5	61	0	0	0	0	0	0	0	106
5 years or more	0	0	35 64	0	2	4	6	0	0	0	0	0	0	0	47
Other Diseases Typhoid Fever	1,014	1,445 0	15	16 0		135 83	<u>419</u> 121	183 4	69 2	1,031 46	72 0	<u>30</u>	96 7	18 0	4,637 281
Less than 5 years	2	0	0		0	0	16	0	0	30	0	0	1	0	49
5 years or more	0	0	15	0	1	83	105	4	2	16	0	0	6	0	232
Tuberculosis	6			0	-	0		1	0		0		6	0	17
Less than 5 years	0	0	0	0	0	0	0	0	0	0	0		0	0	0 17
5 years or more Scabis	73	30	0	7		4		14	27	122	7	0	0	2	385
Less than 5 years	12	10	0	0	2	1	10	2	7	38	0	0	0	0	82
5 years or more	61	20	0	7	9	3	77	12	20	84	7	0	1	2	303
Others	5	126		0	4	45	14	2	14	3	0	7	27	6	279
Less than 5 years	2	61	0	0	1	3	14	0	1	1	0	4	3	0	90
5 years or more	3		26	0	3	42	0	2	13	2	0	3	24	6	189
Mumps	2	1	7	0	0	0 0	6 5	0	1	64 3	1 0	0 0	0	0 0	82 12
Less than 5 years 5 years or more	1	0	6	0	0	0	1	0	0	61	1	0	0	0	70
Lice	224	118									54				
Less than 5 years	35	51	0	1	1	1	8	3	0	233	2	3	0	0	338
5 years or more	189	67	1	2	11	0	22	20	6	302	52	14	18	0	704
Leishmaniasis	681	1,161	4					102	17	149	10	0		9	2,233
Less than 5 years	100 581	332 829	0	0	0	0	32	15 87	0	82 67	1	0	6	0	568 1,665
5 years or more chicken pox	10								17	67 96	9				
Less than 5 years	5	4	3	0	1	1	25	1	1	45	0	2	4	0	89
5 years or more	5	0	5	0	1	0	10	0	0	51	0	4	3	0	79
Brucellosis	11		3						1		0			1	150
Less than 5 years	4	0	0	0	0	0	7	1	0	1	0	0	2	0	15
5 years or more	7	5	3	4	7	1	40	35	1	12	0	0	19	1	135
Total	5,864	5,547	1,516	563	2,266	1,393	5,012	843	1,250	5,013	940	861	2,405	2,575	36,048