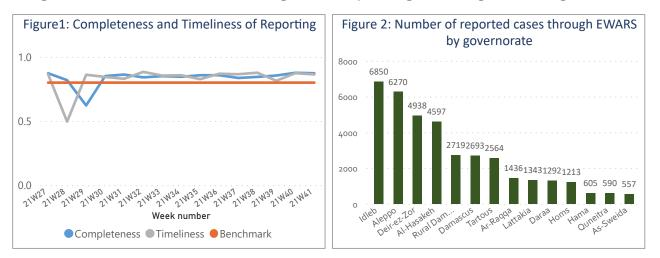


# Highlights

- A total of 287,604 consultations were recorded in all the 14 governorates
- The leading causes of morbidity among all age groups were Influenza Like Illness 21,565 (57.25%) and Acute Diarrhea 9,134 (24.25%).
- A total of 23,948 suspected COVID-19 cases were reported by EWARS system, Most of the cases were reported from Aleppo (4,172), Idleb (3,852) and Deir-ez-Zor (2,846)
- MoH reported 1,992 confirmed cases of COVID-19, the cumulative number of COVID-19 confirmed cases is 38,705
- 2 AFP cases reported in Damascus (2).
- 22 suspected measles cases in Idleb (9) Daraa (5) Aleppo (4) Rural Damascus (2) Tartous (1) Damascus (1)

# **Performance Indicators**

• A total of 1,190 out of 1,362 active reporting sites (87.37%) in all 14 governorates of Syria reported through EWARS, with 86.39% timeliness among those sites providing data during the week (Figure 1)



# Morbidity

• A total of 287,604 consultations were recorded in 1,190 health facilities in 14 governorates.

Among them, 37,667 cases were EWARS notifiable health conditions (Figure 2)

• The leading causes of morbidity among all age groups were Influenza Like Illness 21,565 (57.25%) and Acute Diarrhea 9,134 (24.25%).

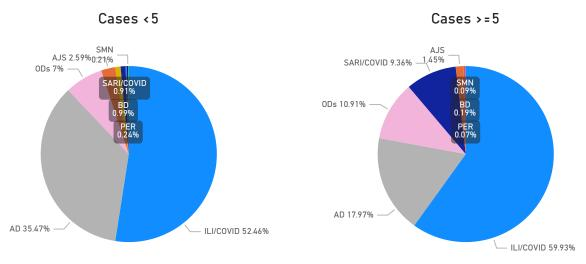
• Of the 37,667 total reported cases, 51.07% (19,237) were female, and 35.89% (13,519) were children under 5 years old

• Children under 5 years of age 52.46% of cases are ILI, and ILI representing 59.93% of the cases above 5 years during this reporting period (Figure 3)

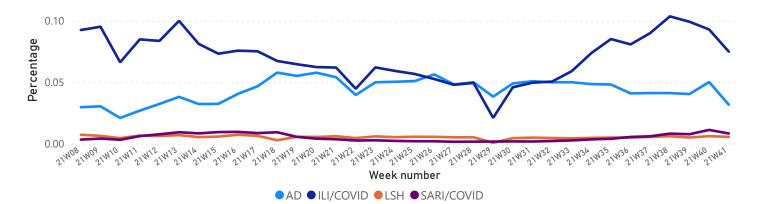
• The proportional morbidity of ILI is 9.3% and the **down**wards trend was observed: 1.8% from the previous week (Figure 4)

• The proportional morbidity of AD is 5.02% and the **down**wards trend was observed: 1.84% from the previous week (Figure 4)

## Figure 3: Proportional morbidity by age group

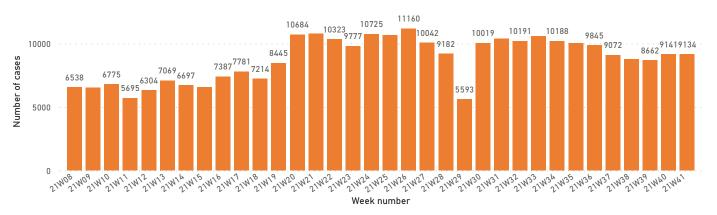


## Figure 4: Proportion of Morbidity of top 4 diseases among the total consultation by week





- There was 0 case of acute watery diarrhea (AWD)
- A total of 9,134 AD cases were reported during this week

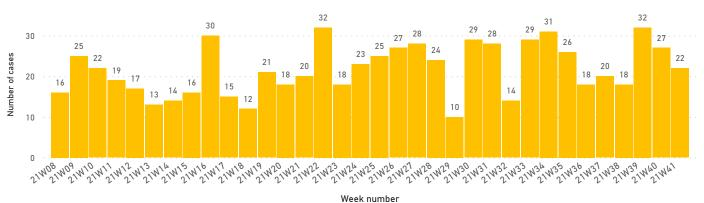


## Figure 5: Number of acute diarrhea by week

## 2. Vaccine Preventable Diseases

• 2 cases of acute flaccid paralysis (AFP) were reported in this week

• Number of suspected measles in thre reporting week was (22) cases. Most cases were reported from Idleb (9) Daraa (5) Aleppo (4) Rural Damascus (2) Tartous (1) Damascus (1).



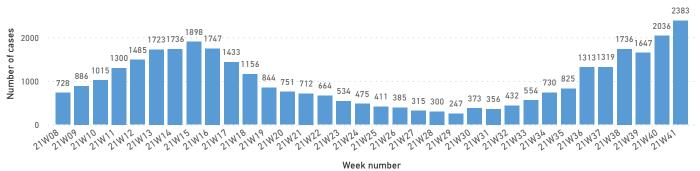
#### Figure 6: Suspected measles cases by week

## 3. Respiratory Diseases

• In total, 21,565 ILI cases were reported during week.

• In total, 2,383 SARI cases were reported, and the trend is shown in (Figure 7). Most of the cases were reported from Tartous (603) Aleppo (478) As-Sweida (252) Damascus (225) Daraa (217) Rural Damascus (155) Homs (110) Hama (99) Ar-Raqqa (72) Al-Hasakeh (64) Deir-ez-Zor (63) Quneitra (45)

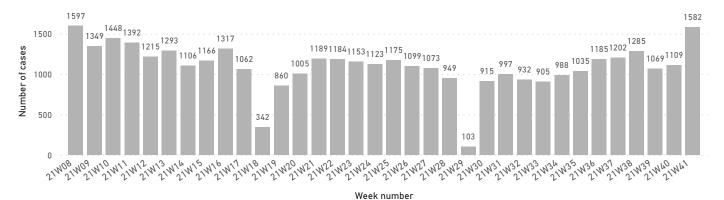
#### Figure 7: SARI cases by week



## 4. Other Diseases

• 3581 cases were reported as "other diseases" through EWARS. The health conditions with the highest incidents were Leishmaniasis (1582) Lice (775) and Scabis (336)

• During this week, most of suspected leishmaniasis cases were reported from Al-Hasakeh (675) Aleppo (540) Idleb (152)



#### Figure 8: Suspected Leishmaniasis cases by week

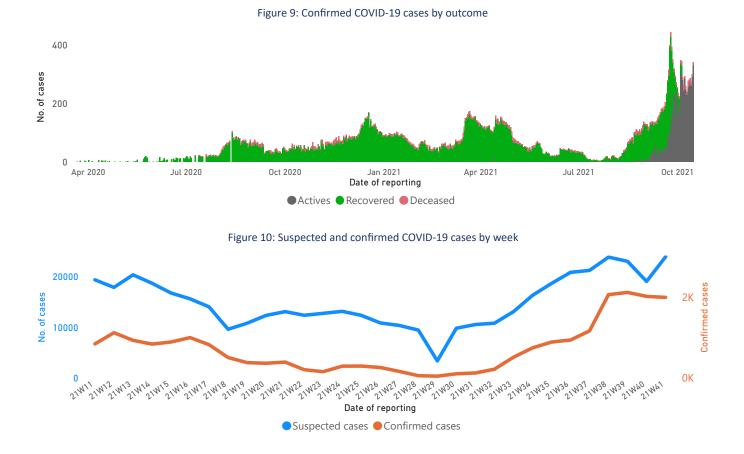
# COVID-19

• As of 16 October 2021, a total of 38,705 confirmed cases – in 14 governorates, Damascus (7,668) (19.81%), Lattakia (7,035) (18.18%), Aleppo (6,480) (16.74%), Homs (4,141) (10.7%), Rural Damascus (3,725) (9.62%), Tartous (2,379) (6.15%), Dar'a (1855) (4.79%), Hama (1,766) (4.56%), As-Sweida (1,755) (4.53%), Quneitra (689)(1.78%), Deir-ez-Zor (598) (1.55%), Al-Hasakeh (582) (1.5%), Ar-Raqqa (25) (0.06%), Idleb (7) (0.02%),

• Number of deaths related to COVID-19 is 2,391 in 11 governorates, CFR 6.2%

• A total of 23,948 suspected COVID-19 cases were reported by EWARS system, in this week. Most of cases were reported from Aleppo (4,172), Idleb (3,852) and Deir-ez-Zor (2,846)

• 6,444 cases are Still Active (16.65%), 29,624 cases are Recovered (76.54%).



# Comparison with Previous Week by Health

DiseaseName	21W38	21W39	21W40	21W41	Total
Acute bloody diarrhea	136	130	158	179	603
Acute Diarrhea	8,750	8,662	9,141	9,134	35,687
Acute Flaccid Paralysis	11	7	7	2	27
Acute Watery diarrhea (suspected cholera)	0	0	0	0	0
Brucellosis	194	194	136	159	683
chicken pox	160	136	116	138	550
Influenza Like Illness	22,027	21,290	16,939	21,565	81,821
Leishmaniasis	1,285	1,069	1,109	1,582	5,045
Lice	646	729	814	775	2,964
Measles and Rubella	18	32	27	22	99
Meningitis	41	39	56	50	186
Mumps	85	102	95	110	392
Others	243	245	147	195	830
Pertussis	48	54	72	51	225
SARI	1,736	1,647	2,036	2,383	7,802
Scabis	324	329	339	336	1,328
Suspected Hepatitis (Jaundice)	625	623	673	700	2,621
Tuberculosis	18	21	16	26	81
Typhoid Fever	303	312	229	260	1,104
Total	36,650	35,621	32,110	37,667	142,048

# Case Distribution by Age Group, and by Governorate

Week

2021 Week 41 (10 - 16 October 2021)

DiseaseGroup	Aleppo		Ar-Raqqa	As-	Damascus	Daraa	Deir-ez-	Hama	Homs	Idleb	Lattakia	Quneitra	Rural	Tartous	Total
•		Hasakeh		Sweida			Zor						Damascus		
Priority Diseases Suspected Hepatitis (Jaundice)	<u>5,476</u> 130	3,760 18	1,391 221	547 8	2,649 18	1,190 23	4,554 130	<u>431</u> 30	<u>1,144</u> 40	5,897 52	1,298 9	578 5	2,619 9	<u>2,552</u> 7	34,086 700
Less than 5 years	62	5	139	0	8	2	82	5	11	27	4	3	2	0	350
5 years or more	68	13	82	8	10	21	48	25	29	25	5	2	7	7	350
SARI Less than 5 years	478	64 21	72 16	252 0	225 57	217 0	63 0	99 6	110 2	0	0	45 0	155 0	603 9	2,383 123
5 years or more	466	43	56	252	168	217	63	93	108	0	0	45	155	594	2,260
Pertussis	4	1	0	0	0	0	32	0	0	14	0	0	0	0	51
Less than 5 years	4	1	0	0	0	0	24	0	0	4	0	0	0	0	33
5 years or more	0	0	0		0	0	8	0	0	10	0		0	0	18
Meningitis Less than 5 years	4	0	15 7	2	4	2	4	0	0	12 6	1 0	1	1	4	50 28
5 years or more	0	0	8	1	3	1	2	0	0	6	1	0	0	0	22
Measles and Rubella	4	0	0	0	1	5	0	0	0	9	0	0	2	1	22
Less than 5 years	4	0	0	0	1	5	0	0	0	4	0	0	1	1	16
5 years or more	0	0	0	0	0	0	0	0	0	5	0	0	1	0	6
Influenza Like Illness	3,694 1,222	2,397 838	544 275	251 62	1,804 666	666 226	2,783 1,391	146 77	845 239	3,852 641	848 416	444 137	1,630 478	1,661 424	21,565 7,092
Less than 5 years 5 years or more	2,472	1,559	269	189	1,138	440	1,392	69	606	3,211	432	307	1,152	1,237	14,473
Acute Watery diarrhea (suspected cholera)	0	0	0			0	0		0				0		0
Less than 5 years	0	0	0			0	0		0						0
5 years or more		0				0			0				0		0
Acute Flaccid Paralysis	0	0	0	0	2	0	0	0	0	0	0	0	0	0 0	2
Less than 5 years 5 years or more	0	0	0	0	1	0	0	0	0	0	0	0	0	0	1
Acute Diarrhea	1,160	1,266	487	34		266	1,449	155	149	1.958	439	83		276	9,134
Less than 5 years	662	724	274	11	334	100	940	115	70	991	166	32	265	111	4,795
5 years or more	498	542	213	23	256	166	509	40	79	967	273	51	557	165	4,339
Acute bloody diarrhea	2	14 10	52 31	0	5 5	11 5	93 79	1	0	0	1	0	0	0 0	179 134
Less than 5 years	0	4	21	0	0	6	14	0	0	0	0	0	0	0	45
5 years or more Other Diseases	794	837	45	10			384	174	69	953	45	12		12	3,581
Typhoid Fever	6	1	14	0		56	116	4	3	49	2	0	9	0	260
Less than 5 years	1	0	0	0	0	1	9	0	0	33	2	0	1	0	47
5 years or more Tuberculosis	5 12	1	14	0	0	55 0	107	4	3	16 3	0	0	8	0	213 26
Less than 5 years	0	0	0	0	0	0	0	0	0	0	U		0	1 0	28
5 years or more	12	0	0	1	4	0	0	0	0	3	0		5	1	26
Scabis	68	13	0				78	13	31	106	5	0	2	5	336
Less than 5 years	25	5	0	1	2	0	16	0	10	35	1	0	0	0	95
5 years or more	43	8	0	3	8	20	62	13	21	71	4	0	2	5	241 195
Less than 5 years	1	42	0	0	9	4	11	0	4	0	0	3	3	0	77
5 years or more	1	37	0	0	3	25	0	0	10	0	0	5	37	0	118
Mumps	2								1	88	4			0	110
Less than 5 years	2	0	0	0	0	0	11	0	0	6	0	0	0	0	19
5 years or more	0 129	0 65	2	0	0	0 15	1	0 22	1	82 473	4	0	1	0 4	91 775
Lice Less than 5 years	127	28	0	0	2	8	6	4	0	187	11	0	7	4	270
5 years or more	112	37	0	0	4	7	25	18	0	286	6	0	6	4	505
Leishmaniasis	540	675	18					102	13	152	15			2	1,582
Less than 5 years	80	161	4	0	0	0	14	17	1	80	2	0	0	0	359
5 years or more	460	514	14	1			47	85	12	72	13	0	1	2	1,223
chicken pox Less than 5 years	17	0 0	7	0	0	0	22 17	1 0	0	74 32	2 0	4	11 3	0 0	138 67
5 years or more	6	0	4	0	0	0	5	1	0	42	2	3	8	0	71
Brucellosis	18	4	4	4	10	1	53	32	7	8	0	0	18	0	159
Less than 5 years	1	0	0	0	0	0	8	2	0	1	0	0	1	0	13
5 years or more	17	4	4	4	10	1	45	30	7	7	0	0	17	0	146
Total	6,270	4,597	1,436	557	2,693	1,292	4,938	605	1,213	6,850	1,343	590	2,719	2,564	37,667