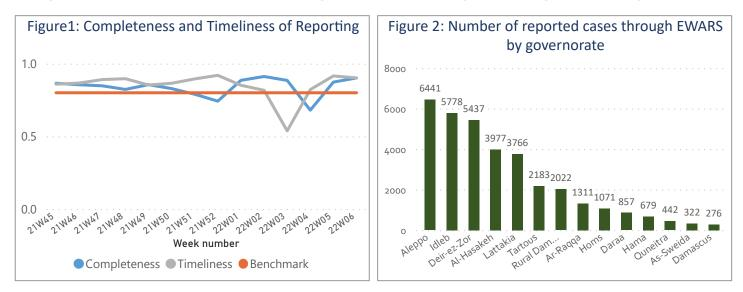


Highlights

- A total of 245,108 consultations were recorded in all the 14 governorates
- The leading causes of morbidity among all age groups were Influenza Like Illness 20,298 (58.73%) and Acute Diarrhea 7,412 (21.45%).
- A total of 21,475 suspected COVID-19 cases were reported by EWARS system, Most of the cases were reported from Aleppo (3,955), Deir-ez-Zor (3,037) and Idleb (2,922)
- MoH reported 800 confirmed cases of COVID-19, the cumulative number of COVID-19 confirmed cases is 52,626
- 10 AFP cases reported in Deir-ez-Zor (6) Aleppo (2) Rural Damascus (1) Al-Hasakeh (1).
- 12 suspected measles cases in Idleb (4) Lattakia (3) Al-Hasakeh (2) As-Sweida (2) Aleppo (1)

Performance Indicators

• A total of 1,279 out of 1,418 active reporting sites (90.2%) in all 14 governorates of Syria reported through EWARS, with 90.23% timeliness among those sites providing data during the week (Figure 1)



Morbidity

• A total of 245,108 consultations were recorded in 1,279 health facilities in 14 governorates. Among them, 34,562 cases were EWARS notifiable health conditions (Figure 2)

• The leading causes of morbidity among all age groups were Influenza Like Illness 20,298 (58.73%) and Acute Diarrhea 7,412 (21.45%).

• Of the 34,562 total reported cases, 50.26% (17,372) were female, and 38.65% (13,358) were children under 5 years old

• Children under 5 years of age 57.31% of cases are ILI, and ILI representing 59.63% of the cases above 5 years during this reporting period (Figure 3)

• The proportional morbidity of ILI is 8.28% and the upwards trend was observed: 1.32% from the previous week (Figure 4)

• The proportional morbidity of AD is 3.02% and the upwards trend was observed: 0.57% from the previous week (Figure 4)

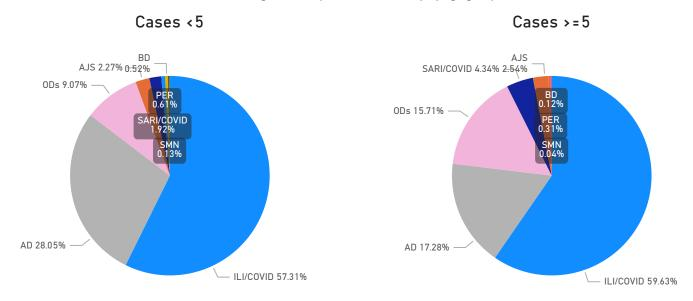
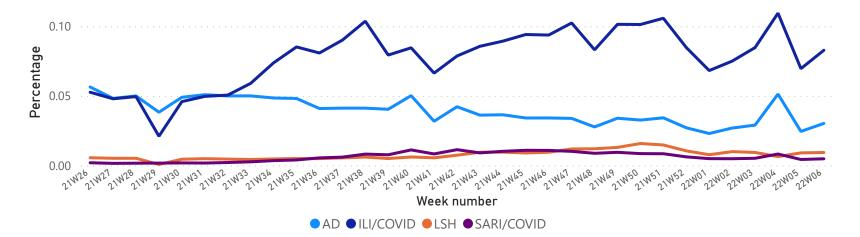


Figure 4: Proportion of Morbidity of top 4 diseases among the total consultation by week



1. Waterborne Diseases

- There was 0 case of acute watery diarrhea (AWD)
- A total of 7,412 AD cases were reported during this week

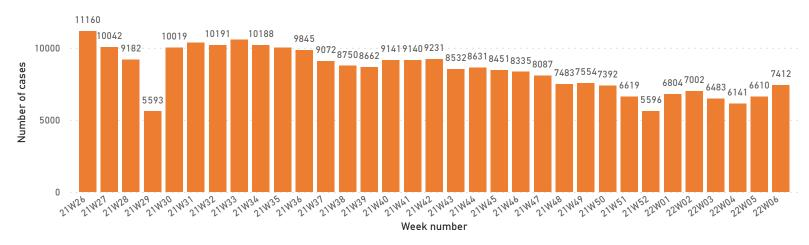


Figure 5: Number of acute diarrhea by week

2. Vaccine Preventable Diseases

• 10 cases of acute flaccid paralysis (AFP) were reported in this week

• Number of suspected measles in thre reporting week was (12) cases. Most cases were reported from Idleb (4) Lattakia (3) AI-Hasakeh (2) As-Sweida (2) Aleppo (1).

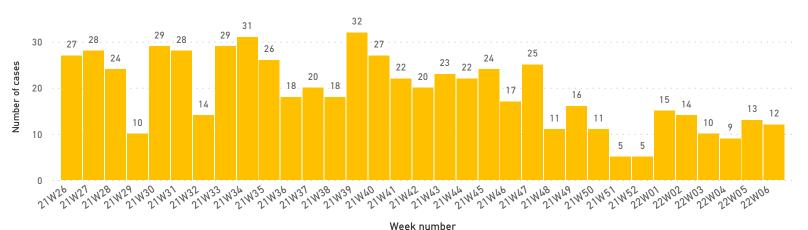


Figure 6: Suspected measles cases by week

3. Respiratory Diseases

• In total, 20,298 ILI cases were reported during week.

• In total, 1,177 SARI cases were reported, and the trend is shown in (Figure 7). Most of the cases were reported from Aleppo (358) Tartous (159) Al-Hasakeh (126) Lattakia (126) Hama (92) As-Sweida (72) Damascus (51) Rural Damascus (50) Deir-ez-Zor (44) Homs (43) Ar-Raqqa (28) Daraa (20) Quneitra (8)

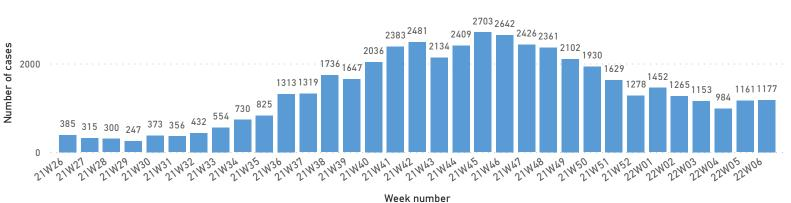


Figure 7: SARI cases by week

4. Other Diseases

• 4,544 cases were reported as "other diseases" through EWARS. The health conditions with the highest incidents were Leishmaniasis (2,287) Lice (787) and Scabis (434)

• During this week, most of suspected leishmaniasis cases were reported from Aleppo (1,026) Al-Hasakeh (642) Hama (191)

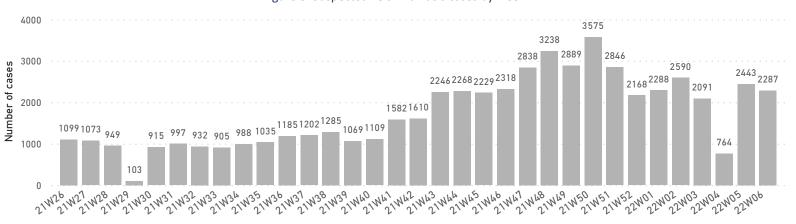


Figure 8: Suspected Leishmaniasis cases by week

Week number

COVID-19

As of 12 February 2021, a total of 52,626 confirmed cases – in 14 governorates, Damascus (10,036) (19.07%), Lattakia (8,983) (17.07%), Aleppo (8,194) (15.57%), Homs (5,650) (10.74%), Rural Damascus (4,886) (9.28%), Tartous (3,517) (6.68%), Dar'a (3,194) (6.07%), As-Sweida (2,860) (5.43%), Hama (2,633) (5%), Quneitra (976) (1.85%), Al-Hasakeh (868) (1.65%), Deir-ez-Zor (797) (1.51%), Ar-Raqqa (25) (0.05%), Idleb (7) (0.01%),

• Number of deaths related to COVID-19 is 3,026 in 11 governorates, CFR 5.8%

• A total of 21,475 suspected COVID-19 cases were reported by EWARS system, in this week. Most of cases were reported from Aleppo (3,955), Deir-ez-Zor (3,037) and Idleb (2,922)

• 1,493 cases are Sum of Active (2.84%), 48,043 cases are Sum of Recovery (91.29%).

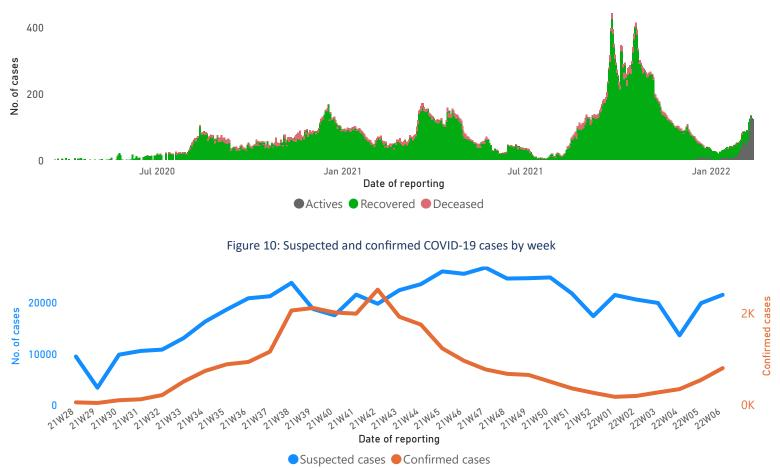


Figure 9: Confirmed COVID-19 cases by outcome

Comparison with Previous Week by Health

DiseaseName	22W03	22W04	22W05	22W06	Total
Acute bloody diarrhea	96	98	64	95	353
Acute Diarrhea	6,483	6,141	6,610	7,412	26,646
Acute Flaccid Paralysis	3	3	5	10	21
Acute Watery diarrhea (suspected cholera)	0	0	0	0	0
Brucellosis	92	68	115	133	408
chicken pox	191	179	174	221	765
Influenza Like Illness	18,941	13,102	18,801	20,298	71,142
Leishmaniasis	2,091	764	2,443	2,287	7,585
Lice	730	521	703	787	2,741
Measles and Rubella	10	9	13	12	44
Meningitis	24	42	34	25	125
Mumps	72	85	88	82	327
Others	223	63	291	380	957
Pertussis	141	155	114	148	558
SARI	1,153	984	1,161	1,177	4,475
Scabis	348	305	375	434	1,462
Suspected Hepatitis (Jaundice)	719	692	729	841	2,981
Tuberculosis	38	5	57	57	157
Typhoid Fever	156	165	152	163	636
Total	31,511	23,381	31,929	34,562	121,385

Case Distribution by Age Group, and by Governorate

Week

2022 Week 06 (6 - 12 February 2022)

DiseaseGroup	Aleppo	Al- Hasakeh	Ar-Raqqa	As- Sweida	Damascus	Daraa	Deir-ez- Zor	Hama	Homs	Idleb	Lattakia	Quneitra	Rural Damascus	Tartous	Total
Priority Diseases Suspected Hepatitis (Jaundice)	<u>5,139</u> 140	2,993 8	1,221 187	<u>310</u> 1	262 84	799 11	4,803 140	<u>414</u> 44	961 55	<u>4,829</u> 53	<u>3,619</u> 42	431 5	1,925 7	2,164 64	29,870 841
Less than 5 years	48	4	107	0	0	7	74	5	18	24	9	2	0	5	303
5 years or more	92	4	80	1	84	4	66	39	37	29	33	3	7	59	538
SARI	358 116	126 31	28 10	72 0	51 0	20 0	44 33	92 40	43 0	0 0	126 9	8 0	50 0	159 17	1,177
Less than 5 years	242	95	10	72	51	20	11	52	43	0	117	8	50	142	256 921
5 years or more Meningitis	1	0	6		1	20			43	11	2	0		0	25
Less than 5 years	1	0	5	1	0	0	3	0	0	5	2	0	0	0	17
5 years or more	0	0	1	0	1	0	0	0	0	6	0	0	0	0	8
Measles and Rubella	1		0				-		0	4		0		0	12
Less than 5 years	1	2	0	2	0	0	0	0	0	0	2	0	0	0	7
5 years or more	0	0	0	0	0	0	0	0	0	4	1	0	0	0	5
Influenza Like Illness Less than 5 years	3,597 1,117	2,189 930	615 326	206 41	79 18	498 155	2,993 1,570	135 76	715 183	2,922 1,453	2,782 896	344	1,546 497	1,677 279	20,298 7,655
5 years or more	2,480	1,259	289	165	61	343	1,423	59	532	1,469	1,886	230	1,049	1,398	12,643
Acute Watery diarrhea (suspected cholera)	0	0	0			0	0		0				0		0
Less than 5 years	0	0	0			0	0		0						0
5 years or more		0				0			0				0		0
Acute Flaccid Paralysis	2	1	0	0	0	0	6 5	0	0	0 0	0	0	1	0	10 9
Less than 5 years 5 years or more	0	0	0	0	0	0	1	0	0	0	0	0	0	0	1
Acute Diarrhea	1,038	663	355	28		263	1,567	143	148	1,839	662	74		264	7,412
Less than 5 years	493	335	219	9	16	112	937	81	78	910	293	27	137	100	3,747
5 years or more	545	328	136	19	31	151	630	62	70	929	369	47	184	164	3,665
Acute bloody diarrhea	2	4	30	0		-		0	0	0		0	-	0	95
Less than 5 years	0	4	15 15	0	0	5	44	0	0	0	2	0	0	0	70 25
5 years or more Other Diseases	1,302	984	90				634	265	110	949	147	11		19	4,692
Typhoid Fever	1,302	0	12					3	2	56	0	0		0	163
Less than 5 years	1	0	3		0	0	5	0	0	30	0	0	0	0	39
5 years or more	9	0	9	0	0	7		3	2	26	0	0	5	0	124
Tuberculosis	24 0	1 0	0	0	2	0	0	0	0	7 5	20		2 0	1 0	57 5
Less than 5 years	24	1	0	0	2	0	0	0	0	2	20		2	1	52
5 years or more Scabis	81		5			6		15	20	125		0		5	434
Less than 5 years	10	21	1	0	1	1	11	1	1	47	1	0	1	0	96
5 years or more	71	33	4	4	1	5	69	14	19	78	25	0	10	5	338
Pertussis	3									51			_		148
Less than 5 years	0	0	5	0	0	0	46	0	3	25 26	3	0	0	0	82 66
5 years or more Others	0		0	0								5		0	380
Less than 5 years	0	98	0	0	0	4	0	1	2	0	0	3	30	0	111
5 years or more	0	139	0	0	0	33	47	1	20	0	0	2	27	0	269
Mumps	0												-		82
Less than 5 years	0	1	0	0	0	0	4	0	0	4	0	0	0	0	9
5 years or more	0 130	2	1	0	0	0	67	0 38	0	62	44	0	0 23	0	73
Lice Less than 5 years	24	39 13	5	0	1 0	0	24	38	39 3	393 151	2	3 0	4	0 0	787 232
5 years or more	106	26	5	0	1	0		32	36	242	42	3		0	555
Leishmaniasis	1,026	642	40			0			14	115	51				2,287
Less than 5 years	202	260	14	0	0	0		39	2	49	6	0		1	622
5 years or more	824	382	26	6	1	0	129	152	12	66	45	0	10	12	1,665
chicken pox	9 6	7	2 0	0	5	4		1 0	3	129 52	2 1	3	8	0 0	221 85
Less than 5 years	3	4	2	0	4	2		1	2	77	1	1	4	0	136
5 years or more Brucellosis	19		14												133
Less than 5 years	1	0	8	0	0	0	2	1	0	0	0	0	1	0	13
5 years or more	18	1	6	2	3	4	55	14	3	7	0	0	7	0	120
Total	6,441	3,977	1,311	322	276	857	5,437	679	1,071	5,778	3,766	442	2,022	2,183	34,562