

#### Trauma



55,706
Supported trauma cases\*

# **Immunization**



57% (24,890) DPT3 coverage rate



66% (28,747) Measles 2 coverage rate



65% (28,444) Polio 3 coverage rate

# **Primary Health Care**



5 (DoH)
Public PHC facilities/DoH
received medical equipment
and supplies directly by WHO



958,433
Public PHC consultations

## **Health Information**



87
Field visits (assessments, supervision, monitoring and evaluation)

## Secondary Health Care



27

Hospitals supported with medical equipment and supplies directly by WHO\*\*

## **Mental Health**



8,468

Mental health and psychosocial support interventions provided by NGOs



137

Health facilities and community centers providing MHPSS services



3% (59 out off 1,801) mhGAP trainees\*\*\*

## **EWARS**



1,295
Sentinel sites



85%

Sentinel sites submitting weekly surveillance reports



90%

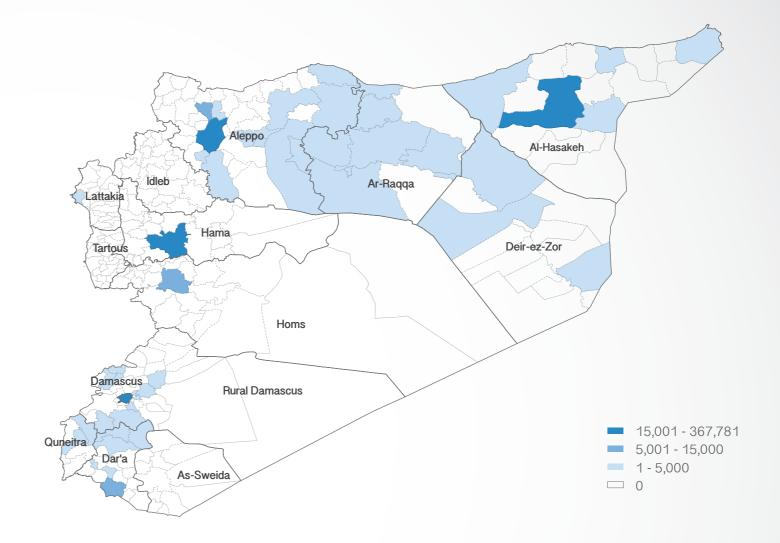
Alerts investigated and responded to timely manner



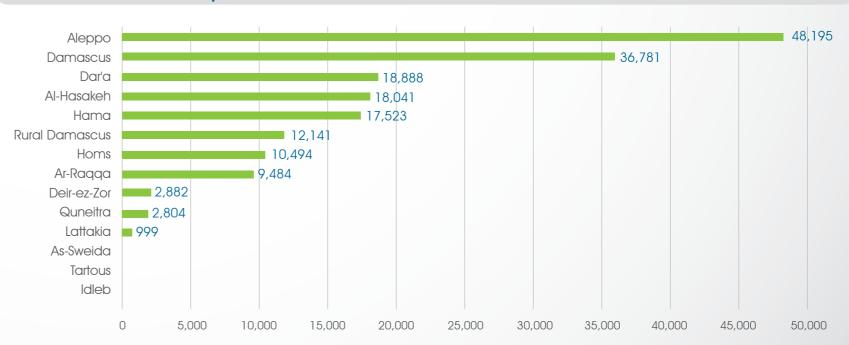
Top 5 reported morbidities

- 1. Influenza like illnesses
- 2. Acute Diarrhea
- 3. Leishmaniasis
- 4. Lice
- 5. Acute Jaundice Syndrome

# Number of treatment courses provided at sub-district level



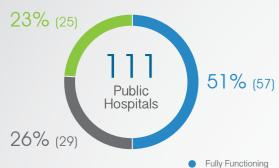
# Treatment courses provided



<sup>\*</sup> Based on public hospital received support from WHO

<sup>\*\*</sup> Other undefined hospitals are supported indirectly throughout MoH and MoHE at central level

## **HeRAMS** Functionality Status



 Partially Functioning Non-Functioning 0.2% (3) No Report

45.9% (830)



**WASH** 



Points tested for drinking water quality (from IDPs camps)



Drinking water reported points tested and found to be of sub-standard quality (from IDPs camps)



46

Points tested for drinking water quality (from uncontrolled sources)



Drinking water reported points tested and found to be of sub-standard quality (from uncontrolled sources)

## **Attacks**



Attacks



Health workers killed or injured

#### National NGO coordination



25

National NGOs as implementing



Supported PHC centers by WHO implementing partners



Rolled out mobile medical teams



Supported static medical points



5

IDPs camps/settlements covered by WHO partners



67,186

PHC outpatient consultations provided by WHO partners



42,303

Treatment courses provided by national NGOs



3,581 Referral cases



Trauma cases supported by WHO partners



687

People with disabilities assisted by WHO partners

## Operations Support and Logistic



178,232

Treatment courses provided across the country



Completed dispatches across the country



25

Weight (tons) of completed dispatches across the country

		Planed	Delivered	Fully Removed
<b>₽</b> ₽	IA Convoys	6 IA convoys planned to reach the besieged locations	O IA convoys that reached besieged locations	
	Medicines	12 Weight of medicines (tons) planned for delivery under IA convoys	O Weight of medicines (tons) delivered under IA convoys	O Weight of medicines (tons) fully removed from IA convoys
0	Health kits	15 Weight of health kits (tons) planned for delivery under IA convoys	O Weight of health kits (tons) delivered under IA convoys	O Weight of health kits (tons) fully removed from IA convoys
× × ×	Medical equipment	Weight of medical equipment (tons) planned for delivery under IA convoys	O Weight of medical equipment (tons) delivered under IA convoys	O Weight of medical equipment (tons) fully removed from IA convoys
	Shipments	37 Weight of shipments (medicines, kits, equipment) (tons) planned to be delivered under IA convoys	O Weight of shipments (medicines, kits, equipment) (tons) delivered under IA convoys	O Weight of shipments (medicines, kits, equipment) (tons) fully removed from IA convoys
	Medical treatments	350,000  Number of medical treatments planned to be delivered under IA convoys	O Number of medical treatments delivered under IA convoys	O Number of medical treatmens fully removed from IA convoys

## **Nutrition**



23

Stabilization Centers for treatment of complicated SAM



Cases for treatment of complicated SAM



Nutrition surveillance centers



69,334 Children screened under 5

# Healthcare providers trained



Total of healthcare providers trained

<sup>\*</sup> Number of trainees on MHPSS topics: Number of non-specialized community workers and health care providers received trainings on MHPSS