## **WEEKLY AWD/CHOLERA SITUATION REPORT - SOMALIA**

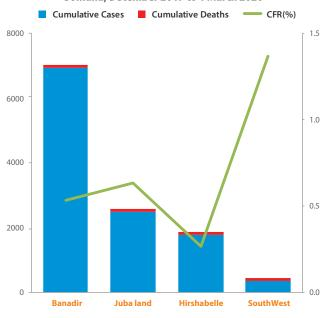
Epidemiological Week 9 (24 February to 1 March 2020)



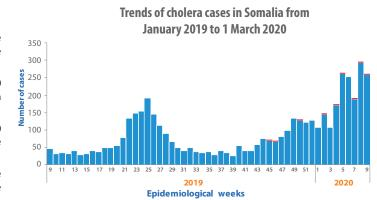
## **Highlights**

- During week 9, a total of 257 new cases of cholera and 1 death were reported from 18 districts of Banadir, Jowhar district Middle Shabelle and 3 districts of Hiran regions. No case was reported from other areas
- Since December 2017, a total of 11 642 cumulative cases, including 60 deaths (CFR 0.5%), were reported from three (3) states of Somalia (Hirshabelle, Jubbaland and South West state) and Banadir region
- Since December 2017 a cumulative attack rate of 260 cases per 100 000 populations was reported, with Kismayo (Jubbaland) and Daynile (Banadir) districts being the most affected districts
- Though the overall case-fatality rate (CFR) was 0.5%, higher rates were observed in Abdilaziz, Karan and Kurtunwarey districts exceeding the WHO's threshold of <1% case fatality rate</li>
- Of the 1 326 stool samples tested for culture since December 2017, 350 samples were tested positive for Vibrio cholerae serotype Ogawa
- Culture and sensitivity tests performed at the central public health laboratory in Mogadishu, show that the isolated Vibrio cholerae, O1, serotype Ogawa is sensitive to chloramphenicol and tetracycline but resistant to ampicillin and nalidixic acid

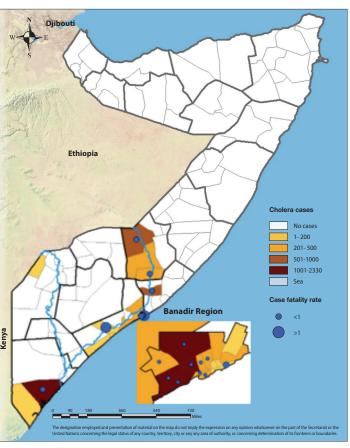




Regions



Distribution of cholera cases from December 2017 to week 9/2020



## **Summary statistics**

257 new cases of cholera and 1 deaths were reported during week 9, of which 170 (66.14%) were children under 5 years of age

11 642 cumulative cases including 60 deaths were reported since
December 2017 when the outbreak began, of which 7 331 (62.9%) were
children under 5 years of age and 5 627 (48.3%) cases were females

1 781 cumulative cases of cholera and 10 deaths have been reported in 2020

Suspected cholera cases, attack rate, deaths and case fatality rate by district (December 2017 to 1 March 2020)

State/region	Districts	Cumulative cases	Population	Cumulative Deaths	CFR (%)	Attack Rate
Banadir	Abdul Aziz	23	47 332	1	4.3	49
	Bondere	40	109 840	0	0.0	36
	Dharkenly	1 047	163 855	1	0.1	639
	Danyile	1 301	93 977	12	0.9	1384
	Hamar Jabjab	366	95 296	2	0.5	384
	Hamar Weyn	89	100 088	0	0.0	89
	Hawl Wadag	267	118 585	1	0.4	225
	Heliwa	57	131 341	0	0.0	43
	Hodan	1 443	251 045	2	0.1	575
	Kahda	162	112 130	1	0.6	144
	Karan	109	253 106	1	0.9	43
	Madina	1 377	173 573	5	0.4	793
	Shangani	21	43 775	0	0.0	48
	Shibis	21	172 842	0	0.0	12
	Waberi	233	100 540	2	0.9	232
	Wardegly	263	128 159	2	0.8	205
	Yaqshid	126	314 160	0	0.0	40
	Belet Weyne	874	222 251	6	0.7	393
Hirshabelle	Bulo Burti	154	95 403	0	0.0	161
	Jalalaqsi	127	73 861	1	0.9	172
	Jowhar	753	291 189	4	0.6	259
Jubaland	Belet Hawa	94	108 876	0	0.0	86
	Kismayo	2 330	139 585	15	0.6	1669
	Badade	30	45 956	0	0.0	65
South West	Afgoi	153	263 633	0	0.0	58
	Brava	14	111 433	0	0.0	13
	Kurtunwaarey	31	211 924	4	12.9	15
	Marka	137	511 031	0	0.0	27
Total		11 642	4 484 786	60	0.5	260

<sup>\*</sup> Case fatality rate > 1% has been highlighted as red \* Banadir is not classified as a state