## WEEKLY CHOLERA/AWD SITUATION REPORT - SOMALIA Epidemiological Week 40 (-3-9 October 2022)

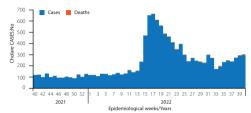


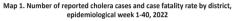
## **Highlights**

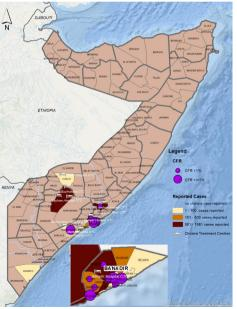
- Uninterrupted cholera transmission has been reported in Banadir region of Somalia since October 2017
- During week 40 299 new suspected cases and 6 associated deaths were reported from 25 drought-affected districts of Somalia. (Table 1)
- Since epidemiological week 1 of 2022, a total of 11 028 suspected cases of cholera including 69 associated deaths (CFR 0.6%) were reported from 25 districts of Somalia
- Since epidemiological week 1, 2022 a cumulative attack rate (CAR) of 263 cases per 100 000 population was reported. Daynile (1882 per 100,000 cases), Kahda (1033 per 100 000 cases) and Dharkenley (986 per 100 000 cases) districts in Banadir have reported the highest CAR amongst all the affected districts (Table 2).
- The overall case fatality rate (CFR) of 0.6% was reported from 25 drought-affected districts. However, in 5 of these districts, the CFR exceeded the emergency threshold of ≥1% for emergency settings. These districts include Wanlaweyne (8.3%), Shibis (4.3%), Kismayo (2.2%) Kurtunwarey (1.5%) and Hawlwadag (1.5%)
- Of the 1 457 stool samples collected and analyzed, 230 (15.8%) samples tested positive for *Vibrio cholerae* 01 serotype Ogawa, 7(0.5%) samples were tested positive for *Vibrio cholerae* 01 Inaba in Daynile and 1(0.07%) sample positive for *Vibrio cholerae* 01 Hikojima in Marka.
- Culture and sensitivity studies conducted in the national public health reference laboratory in Mogadishu showed that the *V. cholera* serotypes isolate is sensitive to chloramphenicol and tetracycline but resistant to ampicillin and nalidixic acid.

Table 1: suspected cholera cases, deaths and case fatality rates reported in week 39-40 and cumulative cases from week 1-40,2022										
District/	Outbreak start date	Week 39			Week 40			Cumulative number from week 1-39		
Region		Cases	Deaths	CFR (%)	Cases	Deaths	CFR (%)	Cases	Deaths	CFR (%)
Benadir	October, 2017	34	1	2.9	30	0	0.0	4845	38	0.8
Baidoa	January, 2021	17	0	0.0	17	0	0.0	2387	0	0.0
Marka	March, 2022	16	0	0.0	48	0	0.0	475	0	0.0
Afgoye	October, 2022	8	0	0.0	6	0	0.0	897	6	0.7
Kurtunwarey	June, 2022	7	0	0.0	6	0	0.0	203	3	1.5
Jowhar	April, 2022	7	0	0.0	8	0	0.0	1030	4	0.4
Hudur	May, 2022	28	0	0.0	23	0	0.0	392	0	0.0
Wanlaweyn	January, 2022	0	0	0.0	0	0	0.0	12	1	8.3
Kismayo	Sept, 2022	175	3	1.7	161	6	3.7	787	17	2.2
Total		292	4	1.4	299			11,028	69	0.6











## **Summary Statistics**

New cases in Week 40 (3-9 October 2022) 299 new cases 151 (50.5%) are children below 5 years 148 (49.5%) are women 6 associated deaths (CFR 1.0%) Cumulative cases Week 1-40 (Jan 1-9 October 2022) 11 028 cumulative cases 7223 (65.5%) are children below 5 years 5403 (48.9%) are women 3617 (32.8%) are severe cases 69 cholera-associated deaths (CFR 0.6%) 54 (78.3%) of the deaths are children below 5 years

Table 2: reported cholera cases, deaths, case- fatality rate (CFR) and cumulative attack rate										
(CAR) by districts (epidemiological week 1- 40 2022)										
State/region	Number	District	Cases	Deaths	CFR (%)	Population	Attack Rate (per 100,000 population)			
Banadir	1	Abdul Aziz	27	0	0.0	51 040	53			
	2	Bondere	48	0	0.0	140 872	34			
	3	Danyile	1421	18	1.3	75 499	1882			
	4	Dharkenly	621	1	0.2	62 968	986			
	5	Hamar Jabjab	151	1	0.7	83 706	180			
	6	Hamar Weyn	18	0	0.0	99 783	18			
	7	Hawl Wadag	136	2	1.5	90 118	151			
	8	Heliwa	63	0	0.0	100 038	63			
	9	Hodan	714	4	0.6	164 941	433			
	10	Kahda	325	4	1.2	31 455	1033			
	11	Karan	109	0	0.0	283 781	38			
	12	Madina	768	7	0.9	115 451	665			
	13	Shangani	19	0	0.0	56 143	34			
	14	Shibis	25	1	4.0	183 743	14			
	15	Waberi	120	0	0.0	117 189	102			
	16	Wardegly	115	0	0.0	123 536	93			
	17	Yaqshid	165	0	0.0	296 031	56			
SouthWest	18	Afgoye	897	6	0.7	228 291	393			
	19	Baidoa	2387	0	0.0	385 120	620			
	20	Kurtunwarey	203	3	1.5	110 661	183			
	21	Merka	475	0	0.0	326 240	146			
	22	Hudur	392	0	0.0	157 336	249			
	23	Walaweyn	12	1	8.3	263 176	5			
Hirshabelle	24	Jowhar	1030	4	0.4	368 661	279			
Lower Juba	25	Kismayo	787	17	2.2	281 817	279			
Total			11,028	69	0.6	4 197 595	263			