

**SOMALIA** 

## **DROUGHT RESPONSE**

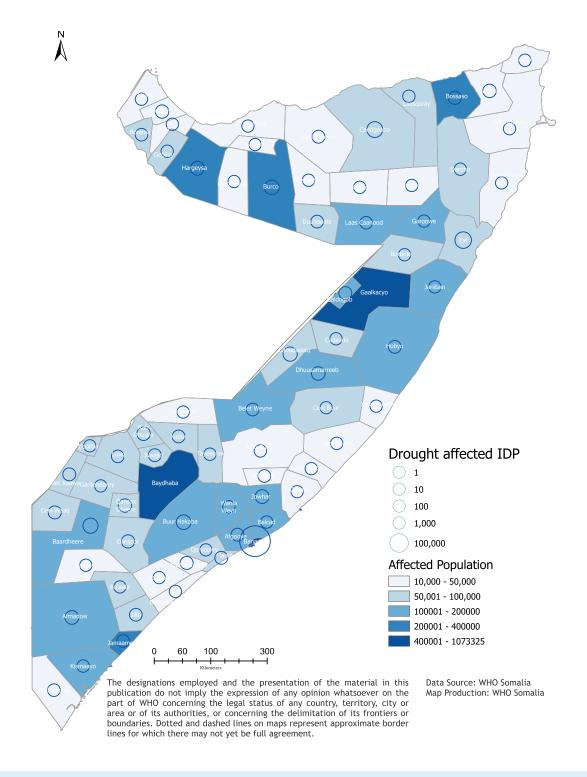
1 January - 30 September 2022









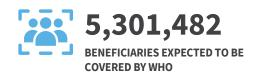


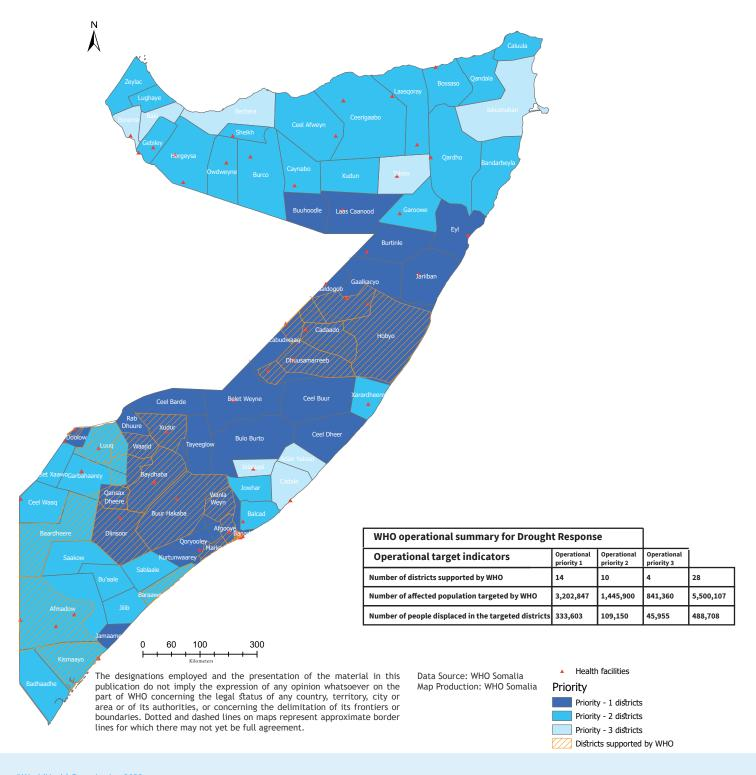


1 January - 30 September 2022









1 January - 30 September 2022



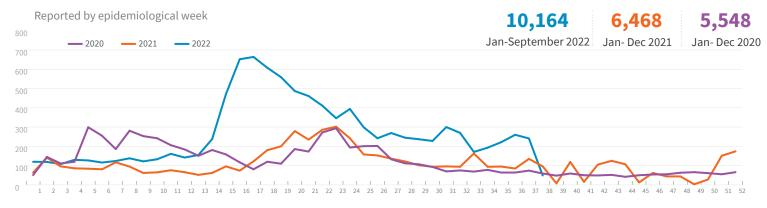






### 1. Epidemic disease situation

### **Cholera cases reported**





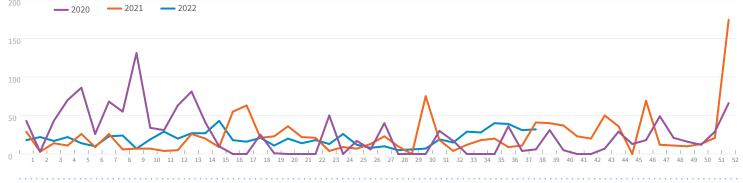
Reported by epidemiological week

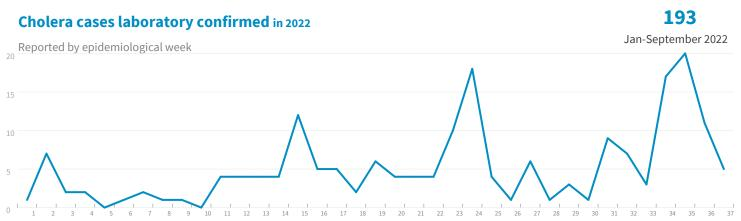
1,036

1,073

1,247

Jan- Dec 2021 Jan- Dec 2020 Jan-September 2022





\*Source: MOH & EWARN



1 January - 30 September 2022

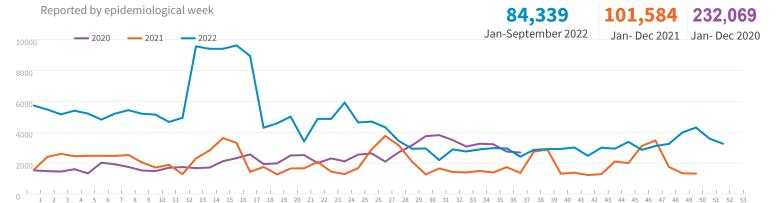








#### **Acute diarrhoeal disease cases**



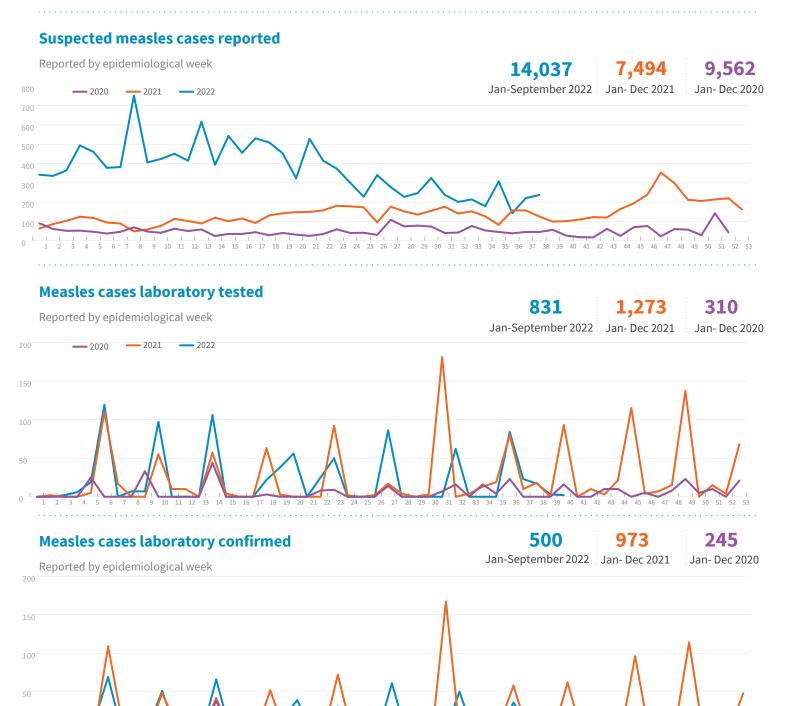


1 January - 30 September 2022











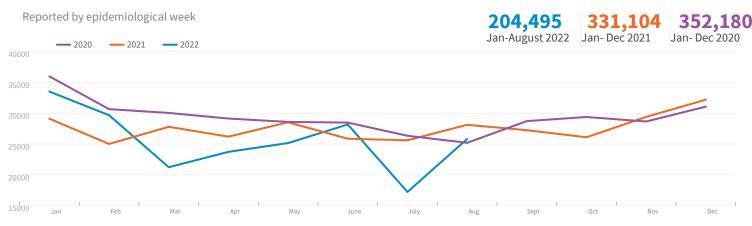
1 January - 30 September 2022

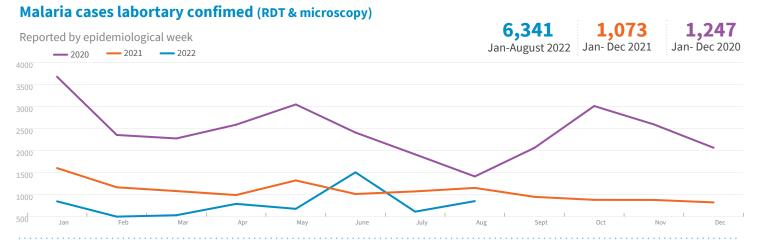


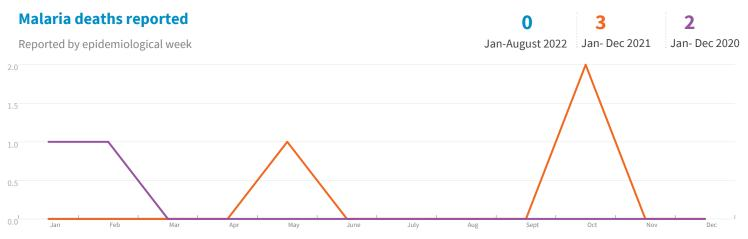




### Suspected malaria cases tested (RDT & microscopy)\*









1 January - 30 September 2022









# 2. Admission and treatment outcome of severely acute malnourished children with medical complications\*

(Reported from 53 stabilization centres across the country supported by WHO)

MONTH	NEW ADMISSION	CURED	DEATH
AUGUST	2,781	2,575	76
JULY	2,730	2,197	68
JUNE	2,602	2,104	70
MAY	1,900	1,548	29
APRIL	1,546	1,268	27
MARCH	2,367	2,135	45
FEBRUARY	1,271	1,048	30
JANUARY	1,507	1,250	30
TOTAL	16,704	14,125(84%)	375(2.5%)
YEAR	NEW ADMISSION	CURED	DEATH
JAN-AUG 2022	16,704	14,125 (84%)	375(2.5%)
JAN- DEC 2021	14,340	12,198(85%)	328(2.0%)
JAN- DEC 2020	12,096	10,441(85%)	292(2.0%)





1 January - 30 September 2022







### 3. Outreach services supported by WHO in the drought-affected districts

### Children received childhood vaccine (Penta\_1, Penta\_3, IPV\_1, IPV\_2, MCV\_1, MCV\_2)

256,896

JUNE 51,539
MAY 36,217
APRIL 38,750
MARCH 17,466



#### **Pregnant women received TD2**

22,216

TOTAL NUMBER

AUGUST

JULY

SEPTEMBER	3,097
AUGUST	3,645
JULY	3,007
JUNE	4,006
MAY	4,221
APRIL	2,893
MARCH	1,347

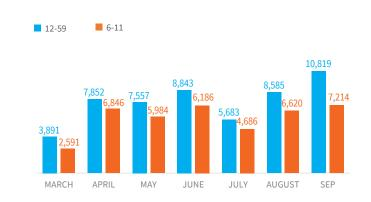


#### **Distribution of vitamin A supplementaion**

93,357

TOTAL NUMBER

	6-11 MONTHS	12-59 MONTHS
SEPTEMBER	7,214	10,819
AUGUST	6,620	8,585
JULY	4,686	5,683
JUNE	6,186	8,843
MAY	5,984	7,557
APRIL	6,846	7,852
MARCH	2,591	3,891
	40,127	53,230



©WorldHealthOrganization 2022 Contact : Abdi Abdulkadir :abdiab@who.int



1 January - 30 September 2022



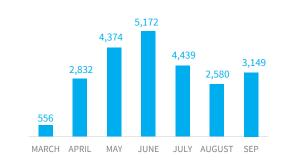




#### Children treated with ORS and Zinc for diarrhoeal disease

23,390 TOTAL NUMBER

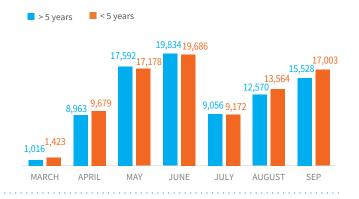
SEPTEMBER	3,149
AUGUST	2,580
JULY	3,493
JUNE	5,172
MAY	4,734
APRIL	3,706
MARCH	556



#### **Outreach Patient Consultation**

172,264 TOTAL NUMBER

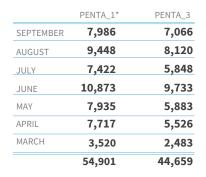
	> 5 YEARS	< 5 YEARS
SEPTEMBER	17,003	15,528
AUGUST	13,564	12,570
JULY	9,056	9,172
JUNE	19,834	19,686
MAY	17,178	17,592
APRIL	8,963	9,679
MARCH	1,016	1,423
	86,614	85,650

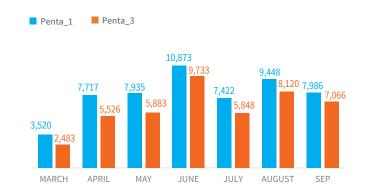


#### Children Received Penta\_1 & Penta\_3 vaccine

99,560

TOTAL NUMBER





<sup>\*</sup> ZERO-DOSE CHILDREN



**SOMALIA** 

### **DROUGHT RESPONSE**

1 January - 30 September 2022







# 4. Interventions by Community Health Workers (CHWs) deployed by WHO in the drought-affected districts

### Number of people reached with health promotion messages

including repeat visits to households

**10,932,132**TOTAL NUMBER

SEPTEMBER	1,769,097
AUGUST	1,781,170
JULY	1,175,658
JUNE	685,079
MAY	1,946,529
APRIL	1,927,748
MARCH	1,646,851



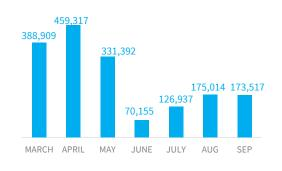
#### **Household visits by the CHWs**

including repeat visits

1,725,241

TOTAL NUMBER

SEPTEMBER	173,517
AUGUST	175,014
JULY	126,937
JUNE	70,155
MAY	331,392
APRIL	459,317
MARCH	388,909

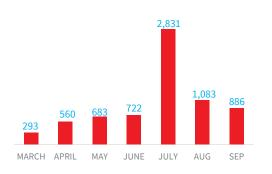


### **Cummunity deaths reported by CHWs**

7,058

TOTAL NUMBER







1 January - 30 September 2022





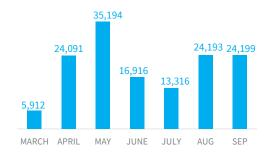


### Number of children screened for malnutrition 223,635

### Number of children identified as having no acute malnutrition (green) on MUAC measurement

**143,821** TOTAL NUMBER

SEPTEMBER	24,199
AUGUST	24,193
JULY	13,316
JUNE	16,916
MAY	35,194
APRIL	24,091
MARCH	5,912



#### Number of children identified as moderate acute malnourished (yellow) on MUAC measurement

**54,945** TOTAL NUMBER

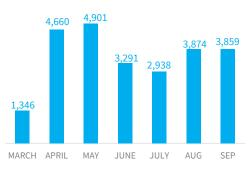
SEPTEMBER	9,850
AUGUST	9,778
JULY	5,704
JUNE	5,861
MAY	11,667
APRIL	9,289
MARCH	2,796



### Number of children identified as severe acute malnourished (red ) on MUAC measurement

**24,869**TOTAL NUMBER

SEPTEMBER	3,859
AUGUST	3,874
JULY	2,938
JUNE	3,291
MAY	4,901
APRIL	4,660
MARCH	1,346



\*CHW data is a daily update, offline data might be uploaded which relects the previous month da



1 January - 30 September 2022



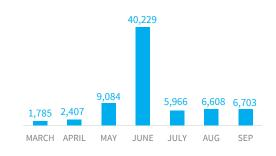




#### **Children received deworming tablets**

**72,782** TOTAL NUMBER

SEPTEMBER	6,703
AUGUST	6,608
JULY	5,966
JUNE	40,229
MAY	9,084
APRIL	2,407
MARCH	1,785

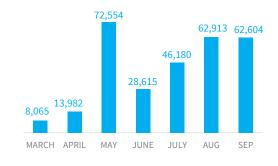


#### Lactating mothers educated on IYCF\*

294,913

TOTAL NUMBER

SEPTEMPER	62,604
AUGUST	62,913
JULY	46,180
JUNE	28,615
MAY	72,554
APRIL	13,982
MARCH	8,065



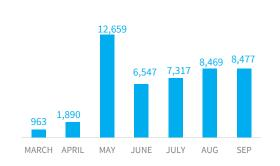
\*IYCF= Infant and Child Feeding

### Pregnant women received iron/folic acid tablets

46,322

TOTAL NUMBER







1 January - 30 September 2022



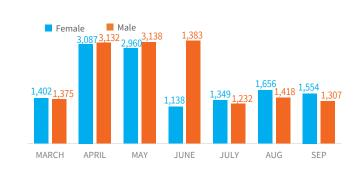




#### Children treated with ORS and Zinc for diarrhoeal disease

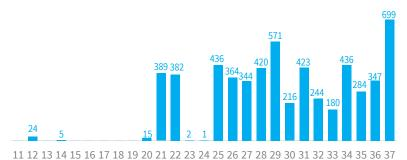
**26,131**TOTAL NUMBER

	FEMALE	MALE
SEPTEMBER	1,554	1,307
AUGUST	1,656	1,418
JULY	1,349	1,232
JUNE	1,138	1,383
MAY	2,960	3,138
APRIL	3,087	3,132
MARCH	1,402	1,375
	13,146	12,985



#### Children whose oxygen (O2) saturation level was mesured using pulse oximetry

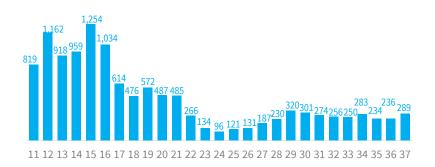




11 12 13 14 13 10 17 18 19 20 21 22 23 24 23 20 27 28 29 30 31 32 33 34 33 30

#### Number of children with respiratory infections referred to PHCs

**12,388** TOTAL NUMBER



 $@WorldHealthOrganization 2022 \\ Contact: Sulaiman Bangura: sbangura@who.int | Abdi Abdulkadir:abdiab@who.int | Abdi Abdulkadir:abdiabwho.int | Abdi Abdulkadir:abdiabwho.int | Abdi Abdulkadir:abdi$