

DROUGHT RESPONSE

1 January - 31 October 2022

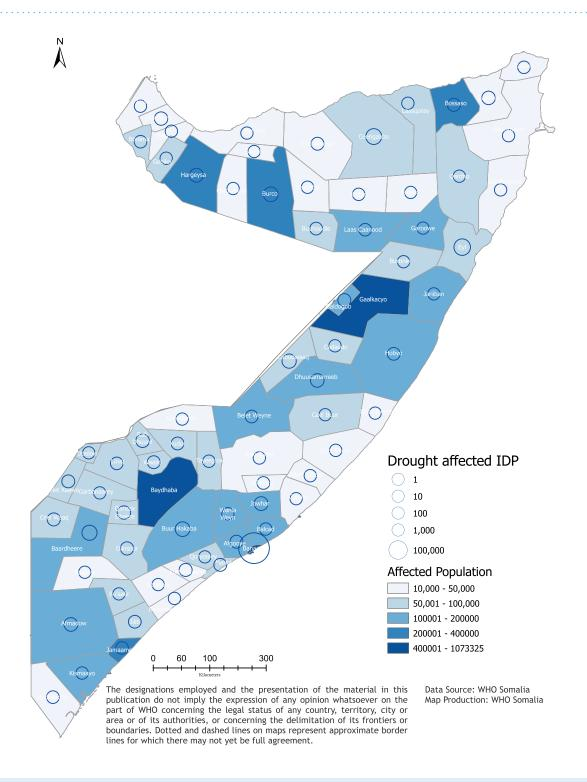
16.9 M

TOTAL POPULATION











DROUGHT RESPONSE

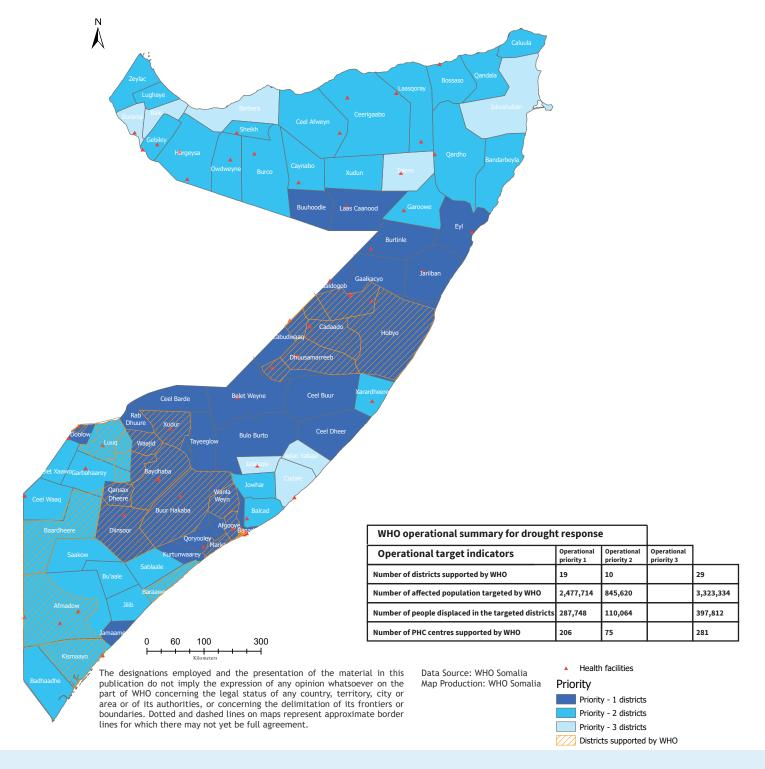
1 January - 31 October 2022













1 January - 31 October 2022



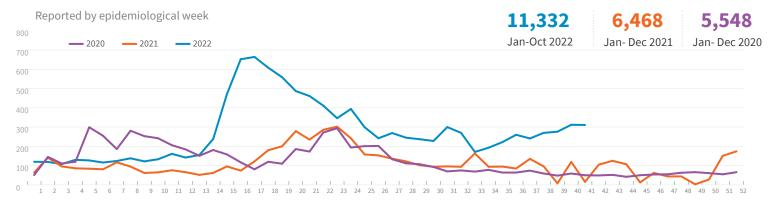






1. Epidemic disease situation

Cholera cases reported



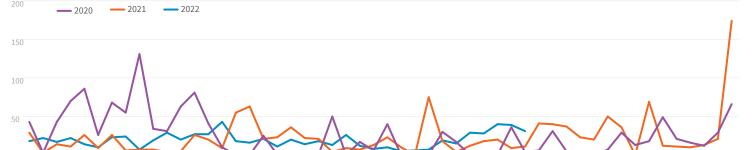


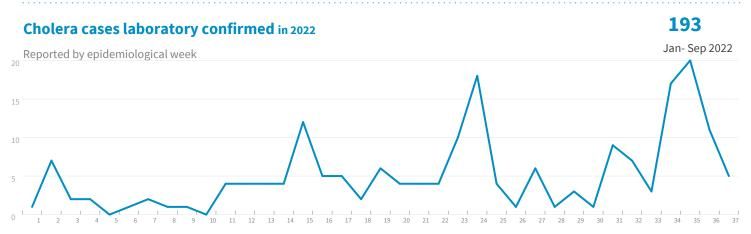
Reported by epidemiological week

1,036 Jan- Sep

1,073

1,247 Jan- Dec 2021 Jan- Dec 2020





*Source: MOH & EWARN



1 January - 31 October 2022







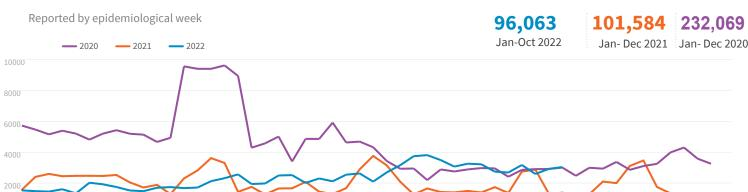


71





Acute diarrhoeal disease cases





SOMALIA

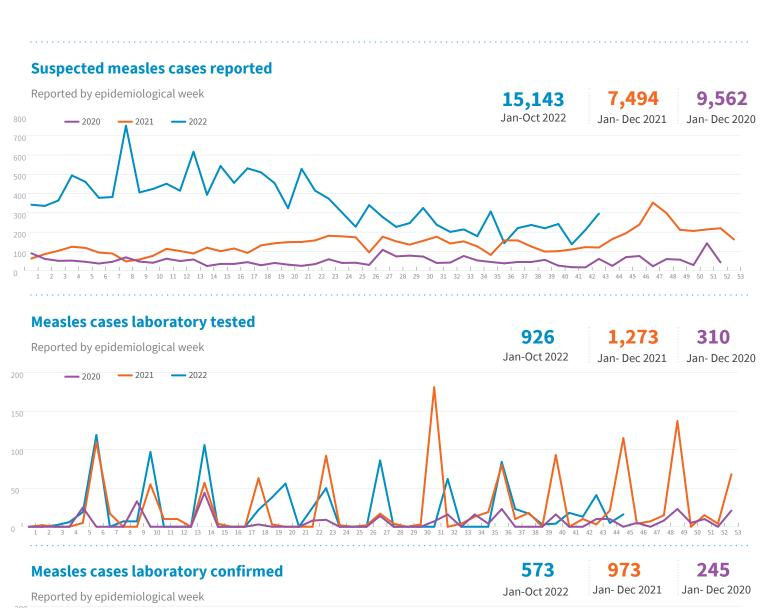
1 January - 31 October 2022

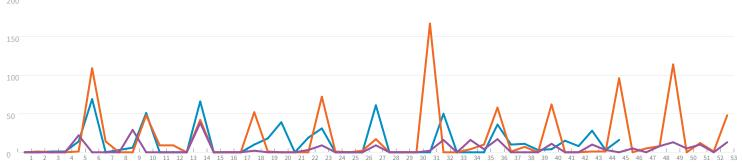














DROUGHT RESPONSE

1 January - 31 October 2022

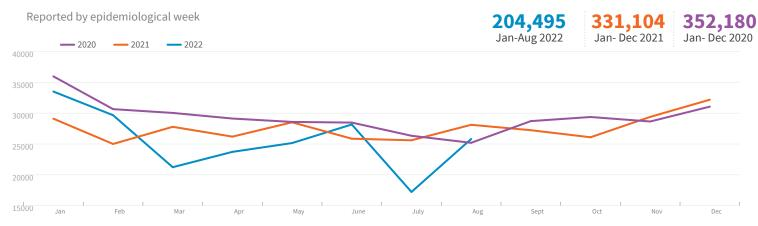




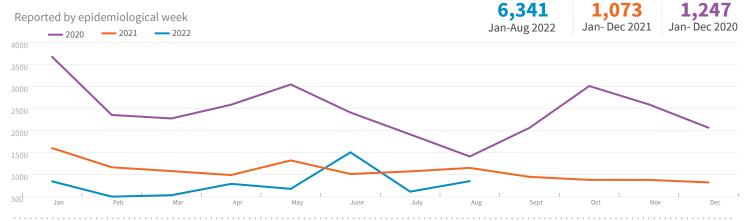


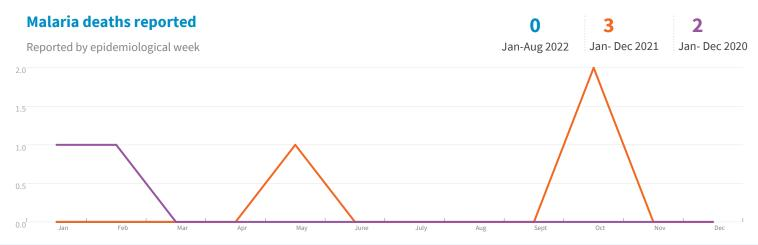


Suspected malaria cases tested (RDT & microscopy)*











SOMALIA

1 January - 31 October 2022





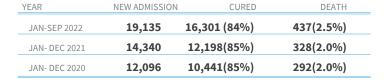


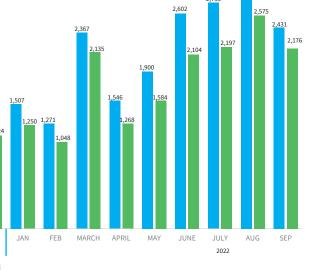


Admission and treatment outcome of severely acute malnourished children with medical complications*

(Reported from 53 stabilization centres across the country supported by WHO)

MONTH	NEW ADMISSION	CURED	DEATH
SEPTEMBER	2,431	2,176	62
AUGUST	2,781	2,575	76
JULY	2,730	2,197	68
JUNE	2,602	2,104	70
MAY	1,900	1,548	29
APRIL	1,546	1,268	27
MARCH	2,367	2,135	45
FEBRUARY	1,271	1,048	30
JANUARY	1,507	1,250	30
TOTAL	19,135	16,301(84%)	437(2.5%)





DEC



DROUGHT RESPONSE

1 January - 31 October 2022









3. Outreach services supported by WHO in the drought-affected districts

Children received childhood vaccine (Penta_1, Penta_3, IPV_1, IPV_2, MCV_1, MCV_2)

283,185

TOTAL NUMBER

OCTOBER	17,289
SEPTEMBER	42,231
AUGUST	46,440
JULY	33,253
JUNE	51,539
MAY	36,217
APRIL	38,750
MARCH	17,466

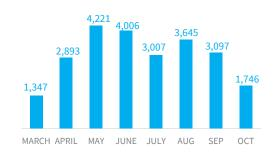


Pregnant women received TD2

23,962

TOTAL NUMBER

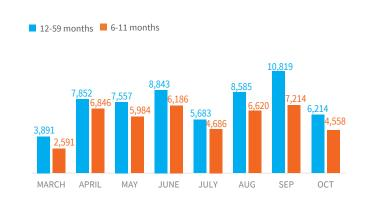
OCTOBER	1,746
SEPTEMBER	3,097
AUGUST	3,645
JULY	3,007
JUNE	4,006
MAY	4,221
APRIL	2,893
MARCH	1,347



Distribution of vitamin A supplementaion

104,129

	6-11 MONTHS	12-59 MONTHS
OCTOBER	4,558	6,214
SEPTEMBER	7,214	10,819
AUGUST	6,620	8,585
JULY	4,686	5,683
JUNE	6,186	8,843
MAY	5,984	7,557
APRIL	6,846	7,852
MARCH	2,591	3,891
	44,685	59,444





DROUGHT RESPONSE

1 January - 31 October 2022









Children treated with ORS and Zinc for diarrhoeal disease

26,278 TOTAL NUMBER

0	CTOBER	2,888
S	EPTEMBER	3,149
Α	UGUST	2,580
J	ULY	3,493
J	UNE	5,172
M	IAY	4,734
Α	PRIL	3,706
M	IARCH	556



Outreach patient consultation

198,006

TOTAL NUMBER

OCTOBER	13,860	12,356
SEPTEMBER	17,003	15,528
AUGUST	13,564	12,570
JULY	9,056	9,172
JUNE	19,834	19,686
MAY	17,178	17,592
APRIL	8,963	9,679
MARCH	1,016	1,423
	100,474	98,006

> 5 YEARS

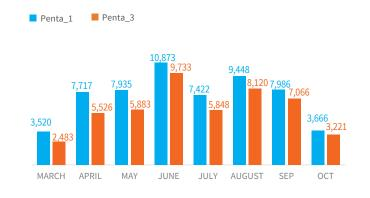
< 5 YEARS



Children Received Penta_1 & Penta_3 vaccine

106,447 TOTAL NUMBER

	PENTA_1*	PENTA_3
OCTOBER	3,666	3,221
SEPTEMBER	7,986	7,066
AUGUST	9,448	8,120
JULY	7,422	5,848
JUNE	10,873	9,733
MAY	7,935	5,883
APRIL	7,717	5,526
MARCH	3,520	2,483
	58,567	47,880



^{* 7}FRO-DOSE CHILDREN



DROUGHT RESPONSE

1 January - 31 October 2022









4. Interventions by Community Health Workers (CHWs) deployed by WHO in the drought-affected districts

Number of people reached with health promotion messages

including repeat visits to households

12,571,192

TOTAL NUMBER

OCTOBER	1,639,060
SEPTEMBER	1,769,097
AUGUST	1,781,170
JULY	1,175,658
JUNE	685,079
MAY	1,946,529
APRIL	1,927,748
MARCH	1,646,851



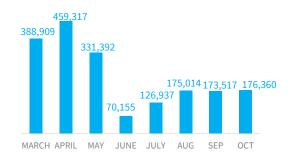
Household visits by the CHWs

including repeat visits

1,901,601

TOTAL NUMBER

OCTOBER	176,360
SEPTEMBER	173,517
AUGUST	175,014
JULY	126,937
JUNE	70,155
MAY	331,392
APRIL	459,317
MARCH	388,909



Cummunity deaths reported by CHWs

8,127







1 January - 31 October 2022









Number of children screened for malnutrition 269,168

Number of children identified as having no acute malnutrition (green) on MUAC measurement

174,896 TOTAL NUMBER

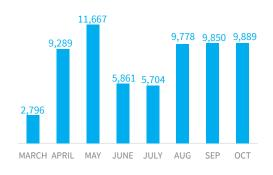
OCTOBER	31,075
SEPTEMBER	24,199
AUGUST	24,193
JULY	13,316
JUNE	16,916
MAY	35,194
APRIL	24,091
MARCH	5,912



Number of children identified as moderate acute malnourished (yellow) on MUAC measurement

64,834TOTAL NUMBER

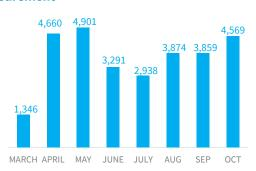
OCTOBER	9,889
SEPTEMBER	9,850
AUGUST	9,778
JULY	5,704
JUNE	5,861
MAY	11,667
APRIL	9,289
MARCH	2,796



Number of children identified as severe acute malnourished (red) on MUAC measurement

29,438TOTAL NUMBER

OCTOBER	4,569
SEPTEMBER	3,859
AUGUST	3,874
JULY	2,938
JUNE	3,291
MAY	4,901
APRIL	4,660
MARCH	1,346



 ullet CHW data is a daily update, offline data might be uploaded which relects the previous month data



1 January - 31 October 2022









Children received deworming tablets

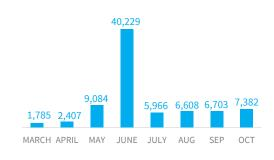
80,164

6,703 SEPTEMBER TOTAL NUMBER AUGUST 6,608 JULY 5,966 JUNE 40,229

OCTOBER

MAY 9,084 2,407 APRIL MARCH 1,785

7,382



Lactating mothers educated on IYCF*

361,669

TOTAL NUMBER

OCTOBER	66,756
SEPTEMPER	62,604
AUGUST	62,913
JULY	46,180
JUNE	28,615
MAY	72,554
APRIL	13,982
MARCH	8,065

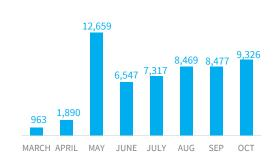


*IYCF= Infant and Young Child Feeding

Pregnant women received iron/folic acid tablets

55,648







DROUGHT RESPONSE

1 January - 31 October 2022





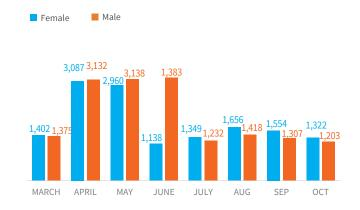




Children treated with ORS and Zinc for diarrhoeal disease

28,656
TOTAL NUMBER

	FEMALE	MALE
OCTOBER	1,322	1,203
SEPTEMBER	1,554	1,307
AUGUST	1,656	1,418
JULY	1,349	1,232
JUNE	1,138	1,383
MAY	2,960	3,138
APRIL	3,087	3,132
MARCH	1,402	1,375
	14,468	14,188



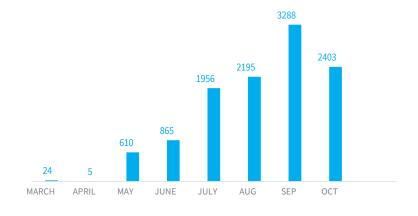
Children whose oxygen (O2) saturation level was mesured using pulse oximetry

4,810TOTAL NUMBER



Number of children with respiratory infections referred to PHCs

11,346TOTAL NUMBER



©WorldHealthOrganization 2022



1 January - 31 October 2022









5. Outpatient consultation in 281 health facilities supported by WHO

Outpatient consultation

3,249,269

	OUT PATIENT
OCTOBER	355,824
SEPTEMBER	400,112
AUGUST	396,887
JULY	353,252
JUNE	371,494
MAY	348,479
APRIL	308,823
MARCH	251,472
FEBRUARY	217,599
JANUARY	245,327

