

DROUGHT RESPONSE

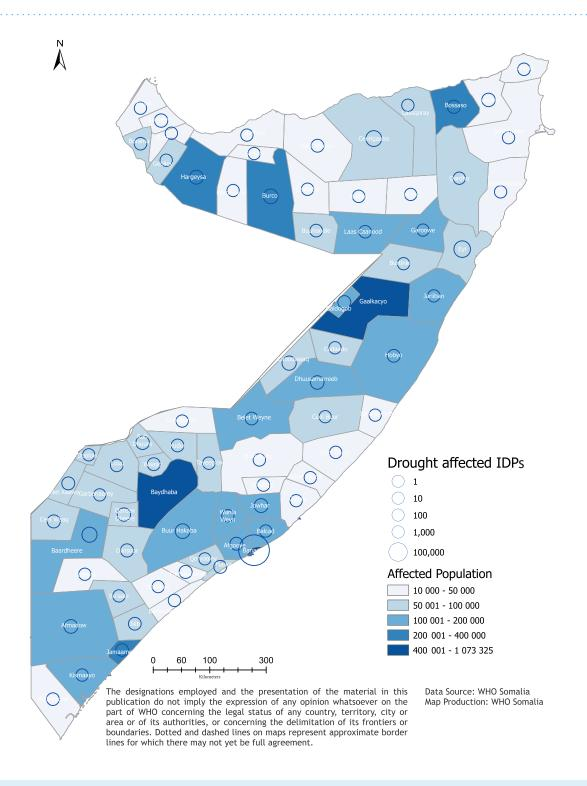
1 January - 30 November 2022

TOTAL POPULATION











SOMALIA

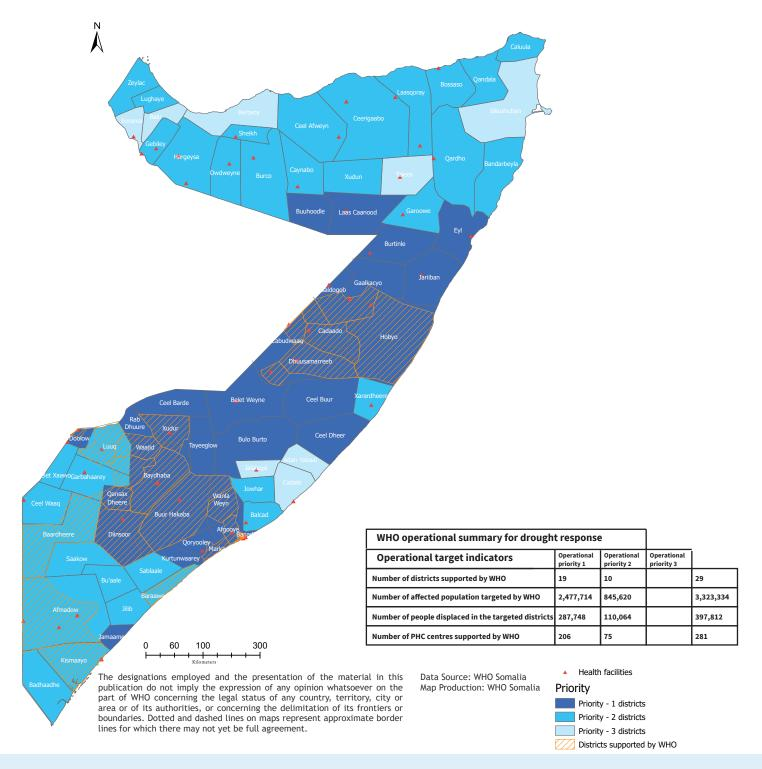
1 January - 30 November 2022













1 January - 30 November 2022



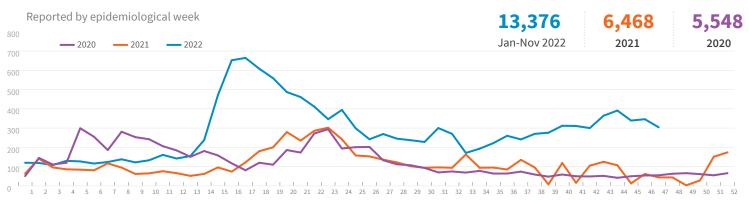


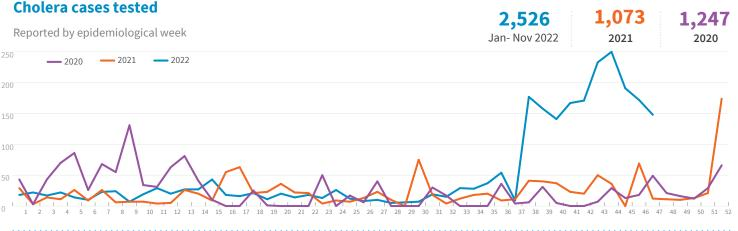


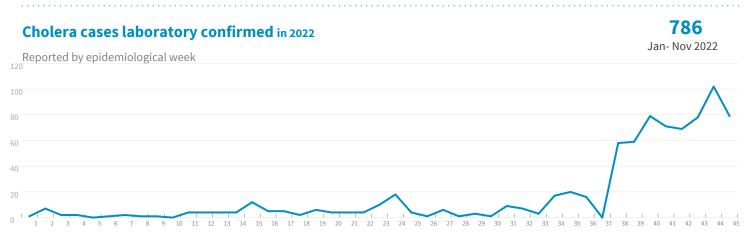


1. Epidemic disease situation

Cholera cases reported









1 January - 30 November 2022



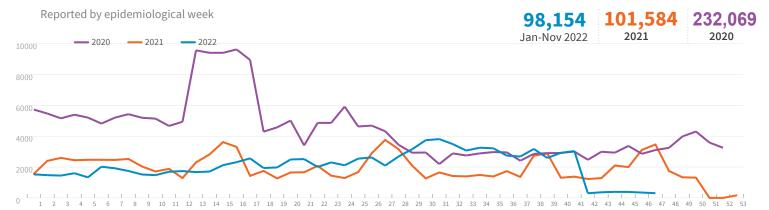








Acute diarrhoeal disease cases





DROUGHT RESPONSE

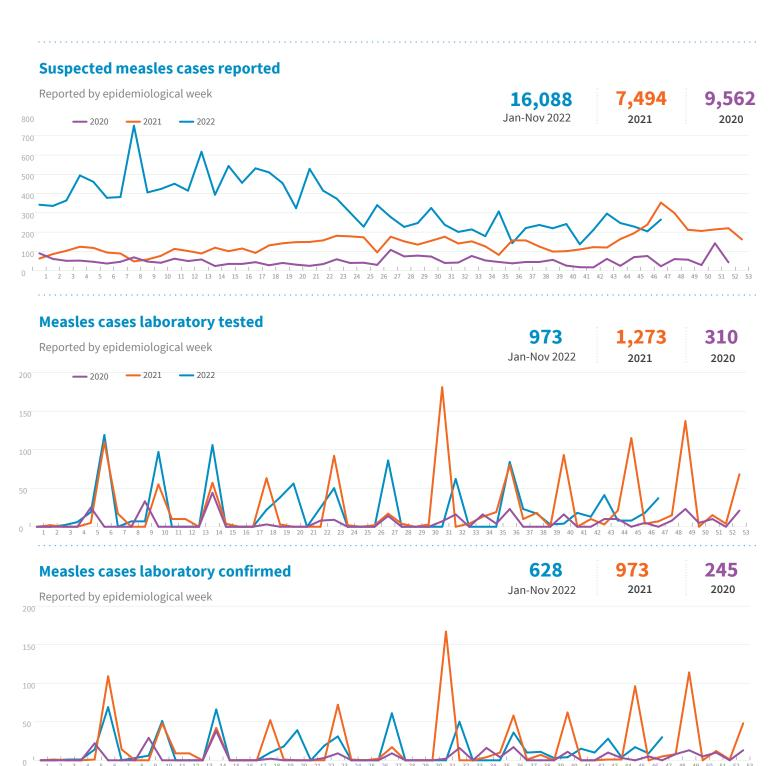
1 January - 30 November 2022













DROUGHT RESPONSE

1 January - 30 November 2022

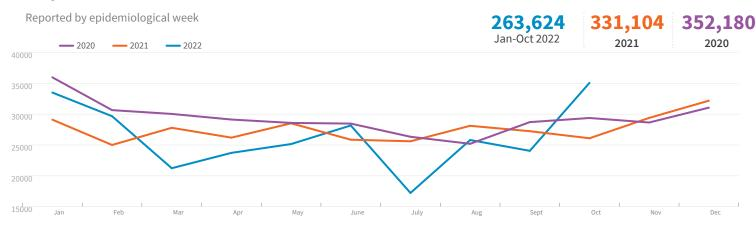




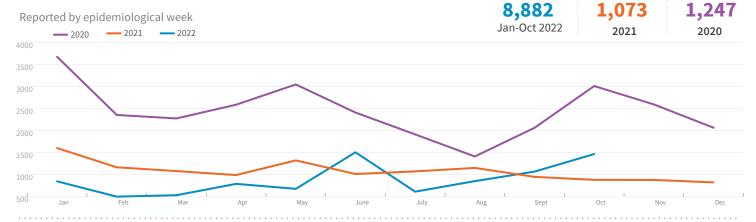




Suspected malaria cases tested (RDT & microscopy)*



Malaria cases labortary confimed (RDT & microscopy)*



Malaria deaths reported*

Reported by epidemiological week

0 Jan-Oct 2022 **3** 2021

2 2020





DROUGHT RESPONSE

1 January - 30 November 2022









Admission and treatment outcome of severely acute malnourished children with medical complications*

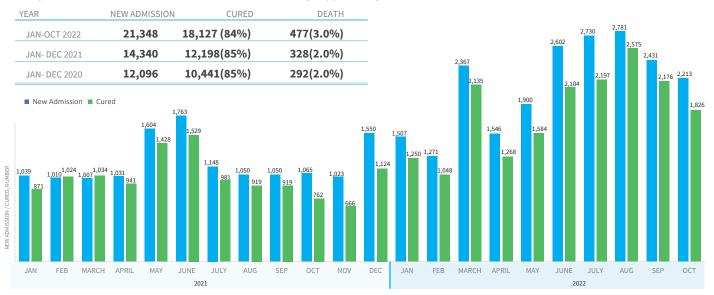
(Reported from 53 stabilization centres across the country supported by WHO)

MONTH	NEW ADMISSION	CURED	DEATH
OCTOBER	2,213	1,826	40
SEPTEMBER	2,431	2,176	62
AUGUST	2,781	2,575	76
JULY	2,730	2,197	68
JUNE	2,602	2,104	70
MAY	1,900	1,548	29
APRIL	1,546	1,268	27
MARCH	2,367	2,135	45
FEBRUARY	1,271	1,048	30
JANUARY	1,507	1,250	30
TOTAL	21,348	18,127 (84%)	477(3%)

Cumulative admission and treatment outcome of severely acute malnourished children

with medical complications*

(Reported from 53 stabilization centres across the country supported by WHO)





DROUGHT RESPONSE

1 January - 30 November 2022









3. Outreach services supported by WHO in the drought-affected districts

Children received childhood vaccine (Penta_1, Penta_3, IPV_1, IPV_2, MCV_1, MCV_2)

328,258

TOTAL NUMBER

NOVEMBER	45,073
OCTOBER	17,289
SEPTEMBER	42,231
AUGUST	46,440
JULY	33,253
JUNE	51,539
MAY	36,217
APRIL	38,750
MARCH	17,466



Pregnant women received TD2

26,970

TOTAL NUMBER

NOVEMBER	3,008
OCTOBER	1,746
SEPTEMBER	3,097
AUGUST	3,645
JULY	3,007
JUNE	4,006
MAY	4,221
APRIL	2,893
MARCH	1,347

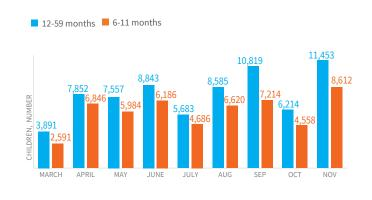


Children received vitamin A supplements

117,712

TOTAL NUMBER

	6-11 MONTHS	12-59 MONTHS
NOVEMBER	8,612	11,453
OCTOBER	4,558	6,214
SEPTEMBER	7,214	10,819
AUGUST	6,620	8,585
JULY	4,686	5,683
JUNE	6,186	8,843
MAY	5,984	7,557
APRIL	6,846	7,852
MARCH	2,591	3,891
	50,706	67,006



NOTE: DATA REPORTED FROM MARCH



DROUGHT RESPONSE

1 January - 30 November 2022











Children treated with ORS and Zinc for diarrhoeal disease

29,434TOTAL NUMBER

NOVEMBER	3,712
OCTOBER	2,888
SEPTEMBER	3,149
AUGUST	2,580
JULY	3,493
JUNE	5,172
MAY	4,734
APRIL	3,706
MARCH	556



Outreach patient consultation

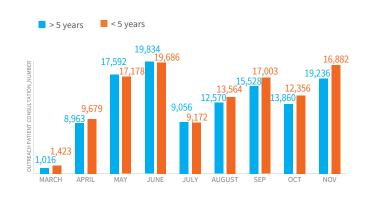
234,598

TOTAL NUMBER

NOVEMBER	19,236	16,882
OCTOBER	13,860	12,356
SEPTEMBER	17,003	15,528
AUGUST	13,564	12,570
JULY	9,056	9,172
JUNE	19,834	19,686
MAY	17,178	17,592
APRIL	8,963	9,679
MARCH	1,016	1,423
	119,710	114,888

> 5 YEARS

< 5 YEARS

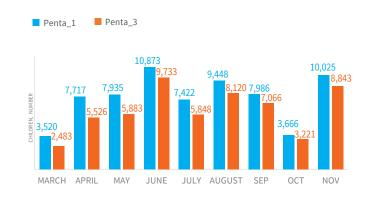


Children received Penta_1 & Penta_3 vaccine

125,315

TOTAL NUMBER

	PENTA_1*	PENTA_3
NOVEMBER	10,025	8,843
OCTOBER	3,666	3,221
SEPTEMBER	7,986	7,066
AUGUST	9,448	8,120
JULY	7,422	5,848
JUNE	10,873	9,733
MAY	7,935	5,883
APRIL	7,717	5,526
MARCH	3,520	2,483
	68,592	56,723



* ZERO-DOSE CHILDREN



DROUGHT RESPONSE

1 January - 30 November 2022









4. Interventions by Community Health Workers (CHWs) deployed by WHO in the drought-affected districts

Number of people reached with health promotion messages

including repeat visits to households

14,044,642TOTAL NUMBER

NOVEMBER	1,473,450
OCTOBER	1,639,060
SEPTEMBER	1,769,097
AUGUST	1,781,170
JULY	1,175,658
JUNE	685,079
MAY	1,946,529
APRIL	1,927,748
MARCH	1,646,851



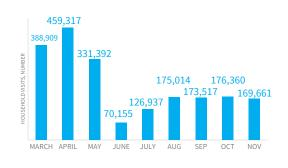
Household visits by the CHWs

including repeat visits

2,071,262

TOTAL NUMBER

NOVEMBER	169,661
OCTOBER	176,360
SEPTEMBER	173,517
AUGUST	175,014
JULY	126,937
JUNE	70,155
MAY	331,392
APRIL	459,317
MARCH	388,909



Cummunity deaths reported by CHWs

9,046

TOTAL NUMBER





©WHO 2022



DROUGHT RESPONSE

1 January - 30 November 2022









312,210 Number of children screened for malnutrition

MARCH

NOVEMBER

OCTOBER

MAY

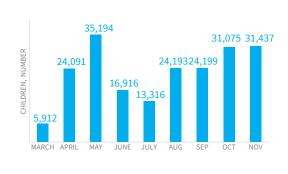
APRIL

MARCH

Number of children identified as having no acute malnutrition (green) on MUAC measurement

206,333 TOTAL NUMBER

NOVEMBER	31,437
OCTOBER	31,075
SEPTEMBER	24,199
AUGUST	24,193
JULY	13,316
JUNE	16,916
MAY	35,194
APRIL	24,091



Number of children identified as moderate acute malnourished (yellow) on MUAC measurement

5,912

10,604

9,889

11,667

9,289

2,796

75,438 TOTAL NUMBER

		,
	SEPTEMBER	9,850
	AUGUST	9,778
	JULY	5,704
	JUNE	5,861

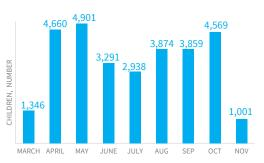


Number of children identified as severe acute malnourished (red) on MUAC measurement

30,439

TOTAL NUMBER

NOVEMBER	1,001
OCTOBER	4,569
SEPTEMBER	3,859
AUGUST	3,874
JULY	2,938
JUNE	3,291
MAY	4,901
APRIL	4,660
MARCH	1,346





DROUGHT RESPONSE

1 January - 30 November 2022





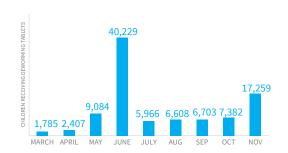




Children received deworming tablets

97,423 TOTAL NUMBER

NOVEMBER	17,259
OCTOBER	7,382
SEPTEMBER	6,703
AUGUST	6,608
JULY	5,966
JUNE	40,229
MAY	9,084
APRIL	2,407
MARCH	1,785

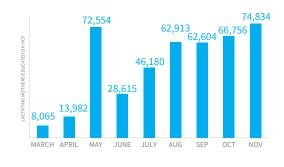


Lactating mothers educated on IYCF*

436,503

TOTAL NUMBER

NOVEMBER	74,834
OCTOBER	66,756
SEPTEMPER	62,604
AUGUST	62,913
JULY	46,180
JUNE	28,615
MAY	72,554
APRIL	13,982
MARCH	8,065



*IYCF= Infant and Young Child Feeding

Pregnant women received iron/folic acid tablets

75,026

TOTAL NUMBER





©WHO 2022



DROUGHT RESPONSE

1 January - 30 November 2022





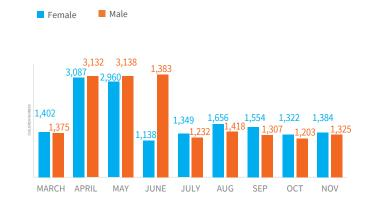




Children treated with ORS and Zinc for diarrhoeal disease

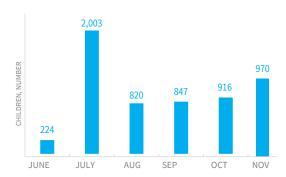
31,365TOTAL NUMBER

FEMALE		MALE
NOVEMBER	1,384	1,325
OCTOBER	1,322	1,203
SEPTEMBER	1,554	1,307
AUGUST	1,656	1,418
JULY	1,349	1,232
JUNE	1,138	1,383
MAY	2,960	3,138
APRIL	3,087	3,132
MARCH	1,402	1,375
	15,852	15,513



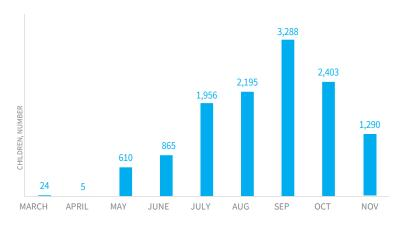
Children whose oxygen (O2) saturation level was mesured using Pulse Oximetry

5,780 TOTAL NUMBER



Number of children with respiratory infections referred to PHCs

12,636TOTAL NUMBER



©WHO 2022



1 January - 30 November 2022









5.Outpatient consultation in 281 health facilities supported by WHO

Outpatient consultation

3,547,563

TOTAL NUMBER

	OOTTATIENT
NOVEMBER	298,294
OCTOBER	355,824
SEPTEMBER	400,112
AUGUST	396,887
JULY	353,252
JUNE	371,494
MAY	348,479
APRIL	308,823
MARCH	251,472
FEBRUARY	217,599
JANUARY	245,327

OLITPATIENT

