

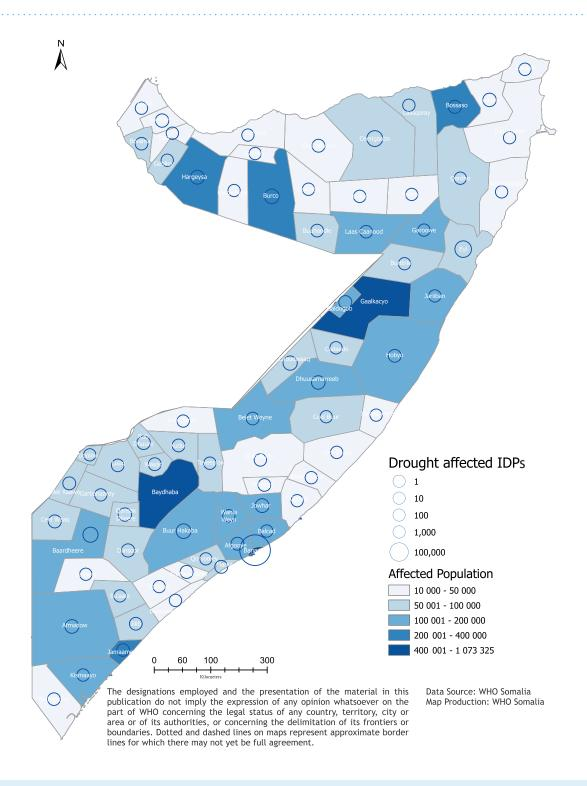
January - December 2022 1 - 31 January 2023













January - December 2022 1 - 31 January 2023

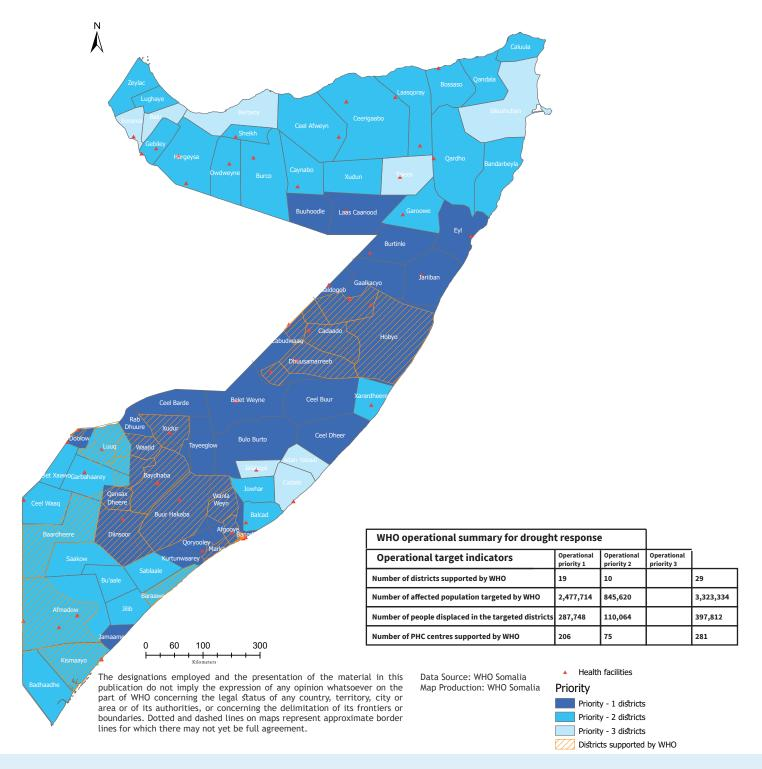
SOMALIA









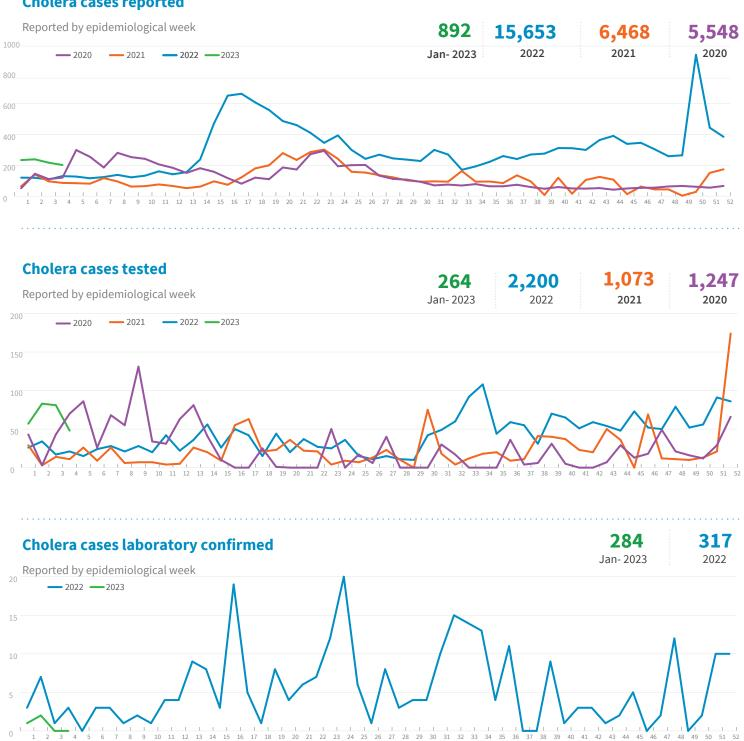




January - December 2022 1 - 31 January 2023

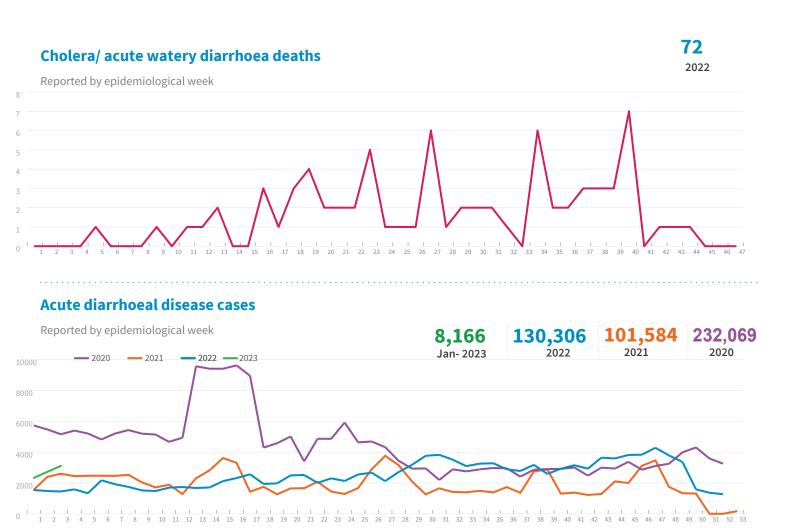
1. Epidemic disease situation

Cholera cases reported



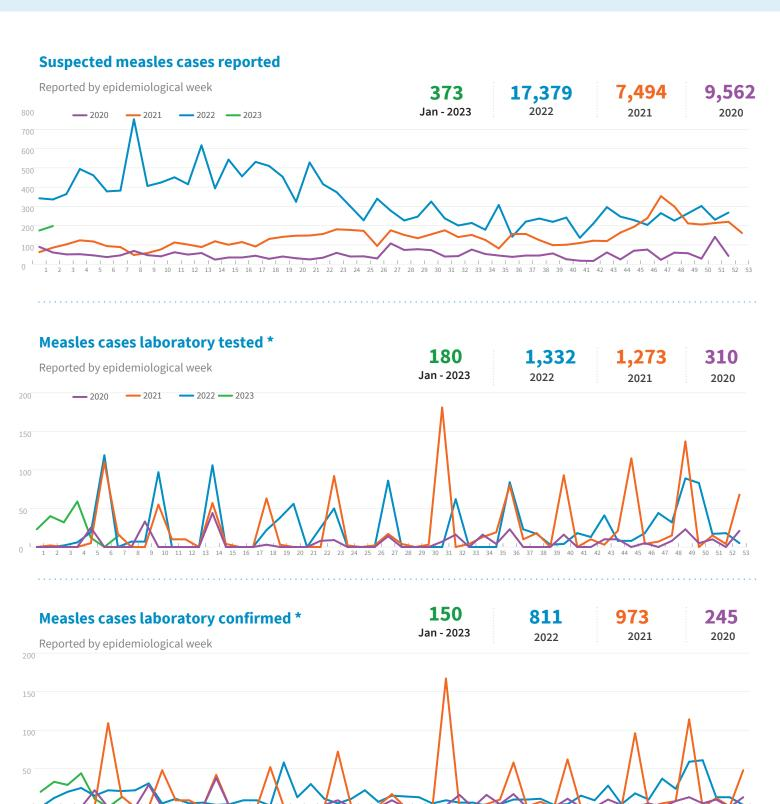


January - December 2022 1 - 31 January 2023





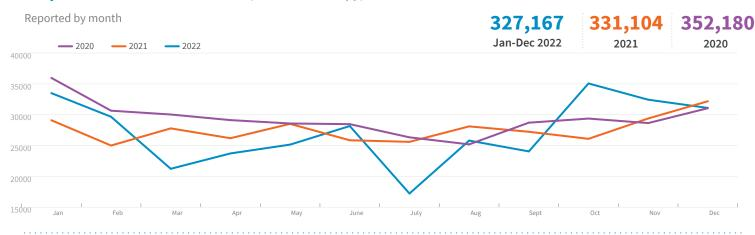
January - December 2022 1 - 31 January 2023



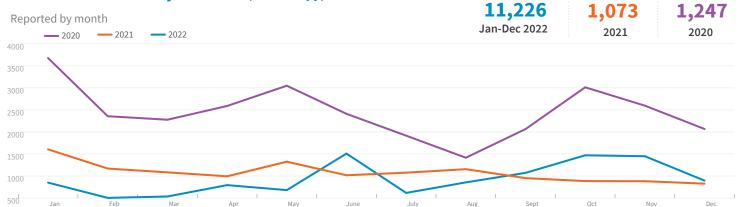


January - December 2022 1 - 31 January 2023

Suspected malaria cases tested (RDT & microscopy)*







Malaria deaths reported*

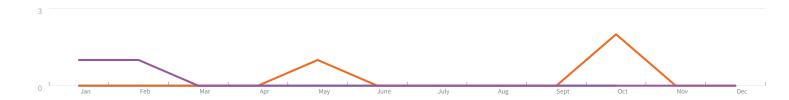
Reported by month

O Jan-Dec 2022

3 2021

2 2020







January - December 2022 1 - 31 January 2023

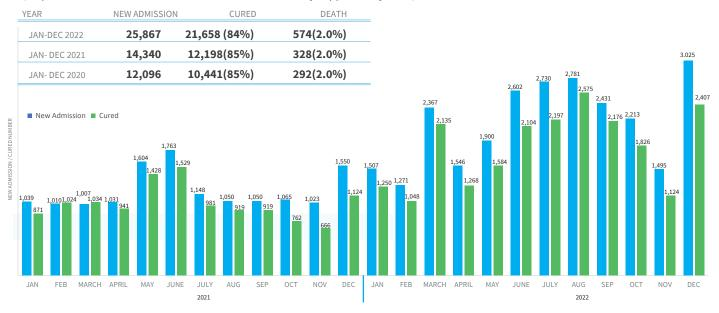
Admission and treatment outcome of severely acute malnourished children with medical complications*

(Reported from 53 stabilization centres across the country supported by WHO)

MONTH	NEW ADMISSION	CURED	DEATH
DECEMBER	3,025	2,407	63
NOVEMBER	1,495	1,124	34
OCTOBER	2,213	1,826	40
SEPTEMBER	2,431	2,176	62
AUGUST	2,781	2,575	76
JULY	2,730	2,197	68
JUNE	2,602	2,104	70
MAY	1,900	1,548	29
APRIL	1,546	1,268	27
MARCH	2,367	2,135	45
FEBRUARY	1,271	1,048	30
JANUARY	1,507	1,250	30
TOTAL	25,867	21,658 (84%)	574(2.5%)

Cumulative admission and treatment outcome of severely acute malnourished children with medical complications*

(Reported from 53 stabilization centres across the country supported by WHO)



07



January - December 2022 1 - 31 January 2023

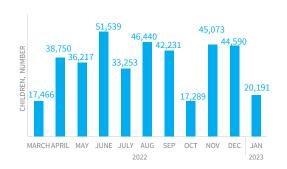
3. Outreach services supported by WHO in the drought-affected districts

Children received childhood vaccine (Penta_1, Penta_3, IPV_1, IPV_2, MCV_1, MCV_2)

348,449

TOTAL NUMBER

20,191		JAN
		YEAR
20,191	2023	JAN
328,258	EC 2022	JAN- D

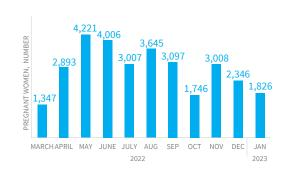


Pregnant women received TD2

31,142

TOTAL NUMBER

26	1,8		JAN
=			YEAR
	1,826	2023	JAN
	29,316	EC 2022	JAN- D

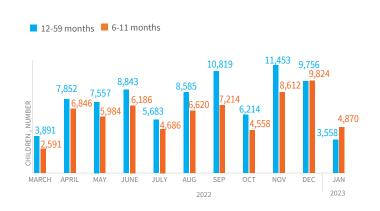


Children received vitamin A supplements

152,202

TOTAL NUMBER

		6-11 MONTHS	12-59 MONTHS
JAN		4,870	3,558
YEAR			
JAN	2023	4,870	3,558
JAN- D	EC 2022	63,121	80,653



NOTE: DATA REPORTED FROM MARCH

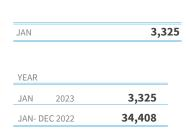


January - December 2022 1 - 31 January 2023

Children treated with ORS and Zinc for diarrhoeal disease

34,408

TOTAL NUMBER





Outreach patient consultation

301,196

TOTAL NUMBER

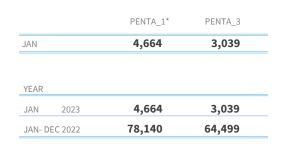
		> 5 YEARS	< 5 YEARS
JAN		11,399	10,156
YEAR			
JAN	2023	11,399	10,156
JAN- D	EC 2022	119,710	135,292

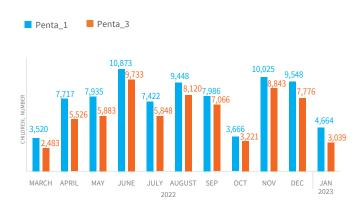


Children received Penta_1 & Penta_3 vaccine

150,342

TOTAL NUMBER





^{*} ZERO-DOSE CHILDREN



January - December 2022 1 - 31 January 2023

4. Interventions by Community Health Workers (CHWs) deployed by WHO in the drought-affected districts

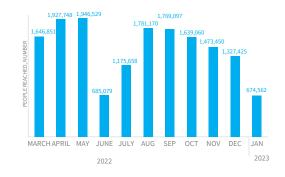
Number of people reached with health promotion messages

including repeat visits to households

16,046,629

TOTAL NUMBER

674,562		JAN
		YEAR
		, (
674,562	2023	JAN
15 272 067	FC 2022	1441 0
15,372,067	EC 2022	JAN- D



Household visits by the CHWs

including repeat visits

2,312,857

TOTAL NUMBER

79,955		JAN
		YEAR
79,955	2023	JAN
2,232,902	EC 2022	JAN- D

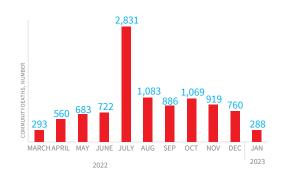


Cummunity deaths reported by CHWs

10,094

TOTAL NUMBER

28		JAN
		YEAR
288	2023	JAN
9,806	EC 2022	JAN- D



©WHO 2022



January - December 2022 1 - 31 January 2023

Number of children screened for malnutrition 385,260

Number of children identified as having no acute malnutrition (green) on MUAC measurement

254,520

TOTAL NUMBER

JAN		16,27
YEAR		
JAN	2023	16,278

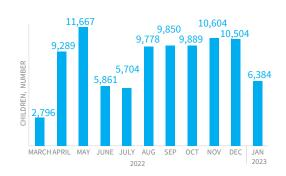


Number of children identified as moderate acute malnourished (yellow) on MUAC measurement

92,326

TOTAL NUMBER

6,384	IAN
	YEAR
2023 6,384	JAN
2022 85,942	JAN- DEC



Number of children identified as severe acute malnourished (red) on MUAC measurement

38,414

TOTAL NUMBER

2,624		JAN
		YEAR
2,624	2023	JAN
35,790	EC 2022	IAN- D



 ullet CHW data is a daily update, offline data might be uploaded which relects the previous month data



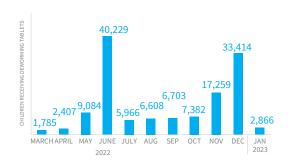
January - December 2022 1 - 31 January 2023

Children received deworming tablets

133,703

TOTAL NUMBER

2,866		JAN
		YEAR
2,866	2023	JAN
130,837		JAN- D



Lactating mothers educated on IYCF*

554,151

TOTAL NUMBER

		YEAR
30,527	2023	JAN
523,624	EC 2022	JAN- D



*IYCF= Infant and young Child Feeding

Pregnant women received iron/folic acid tablets

106,562

TOTAL NUMBER





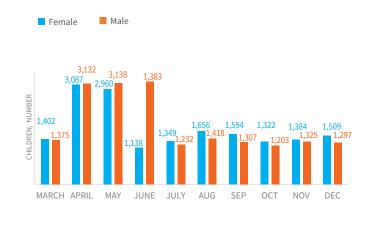
©WHO 2022

January - December 2022 1 - 31 January 2023

Children treated with ORS and Zinc for diarrhoeal disease*

34,171 TOTAL NUMBER

	FEMALE	MALE
DECEMBER	1,509	1,297
NOVEMBER	1,384	1,325
OCTOBER	1,322	1,203
SEPTEMBER	1,554	1,307
AUGUST	1,656	1,418
JULY	1,349	1,232
JUNE	1,138	1,383
MAY	2,960	3,138
APRIL	3,087	3,132
MARCH	1,402	1,375
	17,361	16,810



Children whose oxygen (O2) saturation level was mesured using Pulse Oximetry



TOTAL NUMBER

JAN		2,127
YEAR		
JAN	2023	2,127
JAN- D	EC 2022	7,059



Number of children with respiratory infections referred to PHCs

13,818

TOTAL NUMBER

JAN		511
YEAR		
JAN	2023	511





January - December 2022 1 - 31 January 2023

5.Outpatient consultation in 281 health facilities supported by WHO

Outpatient consultation

4,508,317

TOTAL NUMBER

YEAR			
	560,1		JAN
			VFAR
JAN 2023 560.172			I L/\I\
	560,172	2023	JAN
	3,948,145	FC 2022	



6.Single-dose cholera vaccination campgain (24-29 January 2023)

TARGETED POPULATION	TOTAL 1-4	TOTAL 5-15	TOTAL >15	TOTAL VACCINATED
995,886	149,555	300,712	454,962	905,229

7. Measles mass vaccination campaign for children under 5

8. Total beneficiaries covered by WHO

R			
	2023		1,671,283
JAN - DEC 2022			7,728,898