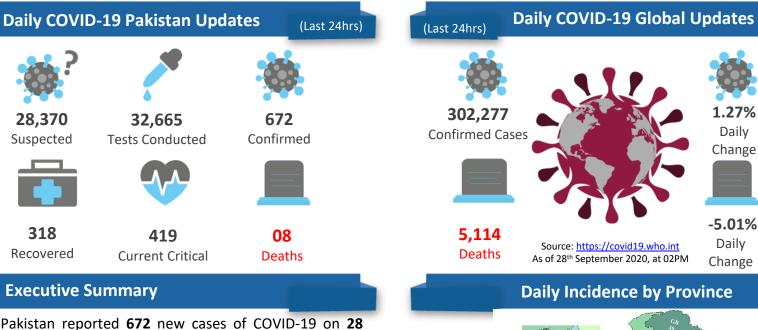
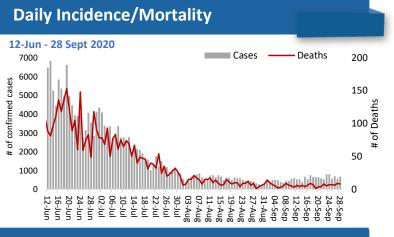
Tuesday, 29th September 2020 (Day - 216)

SITUATION REPORT COVID-19 PAKISTAN

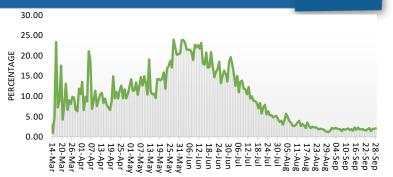




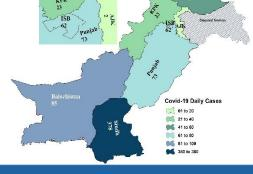
Pakistan reported **672** new cases of COVID-19 on **28 September 2020**. The total number of cases notified since the beginning of the outbreak is **311,516** with **6,474** deaths (CFR: **2.08%**). Out of the total **8,702** currently active cases, **684** cases are hospitalized, out of which **419** (**61.26%**) are in critical condition. **8,018** COVID-19 positive cases are at designated isolation facilities or in-home isolation. A total of **296,340** (**95.13%**) have recovered and discharged.

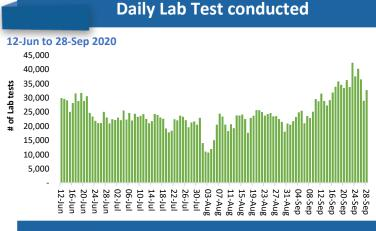


Daily COVID-19 Positivity Rate

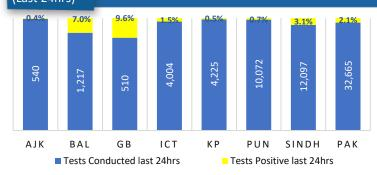


Funds Funds Requested: 21,5 Million USD Gaps: 9.73 Million USD





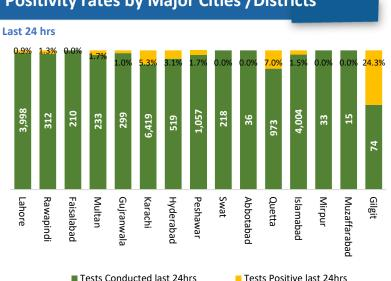
(Last 24hrs) COVID-19 Positivity rates by Province



WHO appreciates the contribution of donors (DFID, BMGF, DFATD Canada, JICA, UNOCHA, ECHO, South Korea, Czech Republic and Germany) to support Government of Pakistan respond to COVID-19 through WHO Pakistan.



Dr Palitha Mahipala, WHO Country representative (left), Dr Safi Malik Director General Health MoNHSR&C (Centre) and Mr. Nadeem Ahmad (right) at inaugural session



Positivity rates by Major Cities /Districts

Resumption of educational activities

Today, 29th September 2020, WHO Pakistan in collaboration with Ministry of National Health Services, Regulations and Coordination has conducted a consultation meeting with National stakeholders for development of reporting and monitoring system for SDG-3 at National and Provincial level.

The meeting was opened by WHO Country Representative Pakistan Dr Palitha Mahipala and Director General Health, Dr. Muhammad Safi Malik. Dignitaries including senior level officials from DG Health offices, SDGs focal persons and HMIS focal persons from all provinces. Social Policy Advisor Federal SDG unit, Ministry of Planning, Development and Special Initiative.

Summary Table by Major Cities/districts

		llomo or				
Districts	Stable	On low flow oxygen	On High flow oxygen	On Vent.	Home or elsewhere Isolation	
Lahore	11	08	37	13	176	
Rawalpindi	06	19	08	06	03	
Faisalabad	09	01	09	02	07	
Multan	02	00	00	16	28	
Karachi	11	33	90	29	1,601	
Hyderabad	02	05	00	00	11	
Peshawar	00	03	12	02	110	
Swat	00	00	00	00	45	
Abbottabad	00	06	00	00	47	
Quetta	08	10	01	00	883	
Islamabad	18	24	06	11	466	

Summary Table by Province

Provinces	Lab Status		Hospitalized				Home or		
	Tested	Positive	Stable	On low flow Oxygen	On High flow Oxygen	On Vent.	elsewhere Isolation	Recovered	Deaths
АЈК	45,796	2,663	19	06	00	00	234	2,332	72
Balochistan	97,838	15,177	08	10	01	00	1,413	13,600	145
GB	31,809	3,730	26	21	05	03	304	3,283	88
Islamabad	359,763	16,532	18	24	06	11	466	15,826	181
КР	365,035	37,727	01	13	12	03	468	35,971	1,259
Punjab	1,240,707	99,292	68	31	76	39	1,408	95,436	2,234
Sindh	1,341,258	136,395	125	38	91	29	3,725	129,892	2,495
Total	3,482,206	311,516	265	143	191	85	8,018	296,340	6,474

Source: Ministry of national health Services, regulations and coordination, National emergency operation center

Contact Details

Dr Palitha Mahipala WHO Representative WHO Country Office Islamabad – Pakistan Tel: +92 51 9255183 ail: mahipalap@who.int

Dr Michael Lukwiya

Incident Manager WHO Country Office Islamabad - Pakistan Tel: +92 51 9255184 Email: lukwiyam@who.int