SITUATION REPORT

OVID-19 PAKISTAN




Daily COVID-19 Pakistan Updates

(Last 24hrs)

16

Deaths



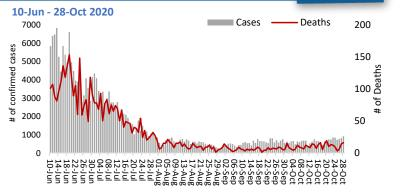
Executive Summary

Recovered

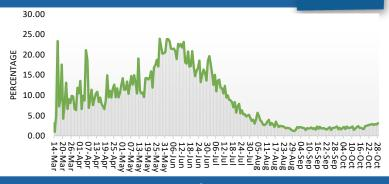
Pakistan reported 908 new cases of COVID-19 on 28 October 2020. The total number of cases notified since the beginning of the outbreak is 331,108 with 6,775 deaths (CFR: 2.05%). Out of the total 11,695 currently active cases, 897 cases are hospitalized, out of which 624 (69.57%) are in critical condition. 10,798 COVID-19 positive cases are at designated isolation facilities or inhome isolation. A total of 312,638 (94.42%) have recovered and discharged.

Current Critical

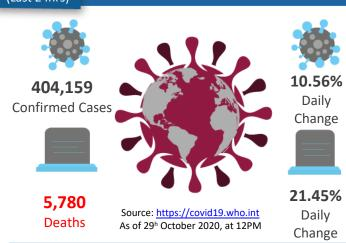
Daily Incidence/Mortality



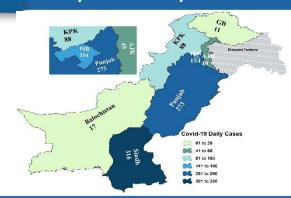
Daily COVID-19 Positivity Rate



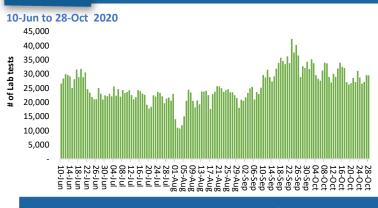
Daily COVID-19 Global Updates (Last 24hrs)



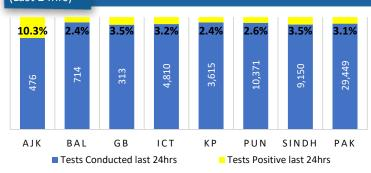
Daily Incidence by Province



Daily Lab Tests conducted



COVID-19 Positivity rates by Province



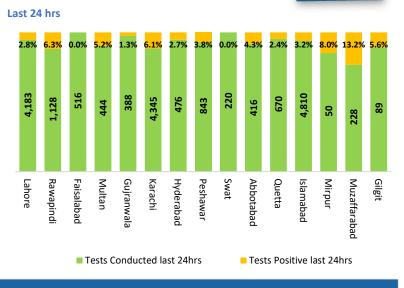






Dr Palitha Mahipala, WHO Country representative Pakistan, **Dr Tahir Nadeem**, Director KTH, **Prof. Dr Aamir Azhar**, Medical Director, KTH, during the meeting at Khyber Teaching Hospital, Peshawar

Positivity rates by Major Cities / Districts



Meetings & Coordination

Today, 29th October 2020, WHO Country Representative Pakistan, Dr Palitha Mahipala along with his team visited the Khyber Teaching Hospital, Peshawar. Director Khyber Teaching Hospital (KTH) Dr Tahir Nadeem welcomed the WR Pakistan.

Dr Muhammad Asghar, Clinical In charge, briefed WR about the Public Health Laboratory (PHL) MTI KTH Peshawar. He acknowledged the WHO Pakistan support to the PHL for the COVID-19 Pandemic response by highlighting the donation of two POCKIT fully automated PCR machines, one Real time PCR machine and continuous supply of reagents and Viral Transport Medium (VTM). He briefed the WR about the future plan for the PHL at KTH and requested for WHO country office Pakistan support.

Dr Tahir Nadeem, Director KTH, appreciated and obliged to Dr Palitha for his efforts and continued support to the country for the COVID-19 Pandemic response.

Summary Table by Major Cities/districts

		Home or				
Districts	Stable	On low flow oxygen	On High flow oxygen	On Vent.	Home or elsewhere Isolation	
Lahore	10	16	63	17	176	
Rawalpindi	33	30	08	04	03	
Faisalabad	00	03	08	05	07	
Multan	00	01	05	09	28	
Gujranwala	00	00	27	00	156	
Karachi	18	28	98	28	2,849	
Hyderabad	05	06	02	00	290	
Peshawar	00	05	40	01	117	
Swat	00	00	00	00	12	
Abbottabad	00	13	04	01	45	
Quetta	00	00	04	00	205	
Islamabad	16	45	20	27	1,483	

Summary Table by Province

Provinces	Lab Status		Hospitalized				Home or		
	Tested	Positive	Stable	On low flow Oxygen	On High flow Oxygen	On Vent.	elsewhere Isolation	Recovered	Deaths
AJK	61,973	3,938	17	13	06	00	769	3,045	88
Balochistan	128,553	15,876	00	00	04	00	227	15,496	149
GB	43,391	4,211	44	08	03	00	118	3,946	92
Islamabad	482,107	19,454	16	45	20	27	1,483	17,648	215
KP	478,140	39,277	00	31	53	03	480	37,437	1,273
Punjab	1,565,494	103,587	77	83	126	37	3,507	97,410	2,347
Sindh	1,616,946	144,765	119	37	100	28	4,214	137,656	2,611
Total	4,376,604	331,108	273	217	312	95	10,798	312,638	6,775

Source: Ministry of national health Services, regulations and coordination, National emergency operation center