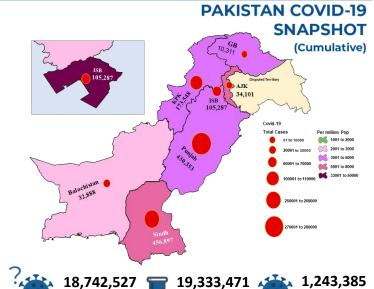
Wednesday, 29th September 2021 (1 Year & 216 Days)



Pakistan

PAKISTAN COVID-19 SITUATION REPORT













14.93%









353,802 Confirmed



20.86%

Daily Changes Daily Changes

5,924,819,985 Vaccine doses

1,167,189
Recovered



48,506 Active



27,690 Deaths

PAKISTAN SNAPSHOT

(LAST 24hr)



49,028 **Suspected**



48,836 **Tests**



1,560 <u>Co</u>nfirmed



2,970 **Recovered**



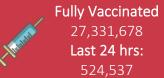
3,948 **Critical**



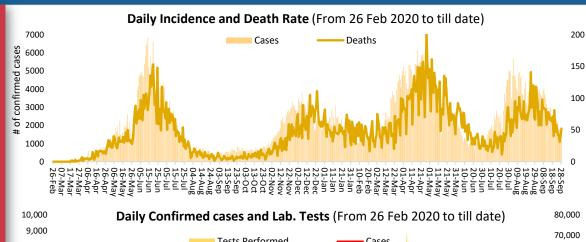
Deaths

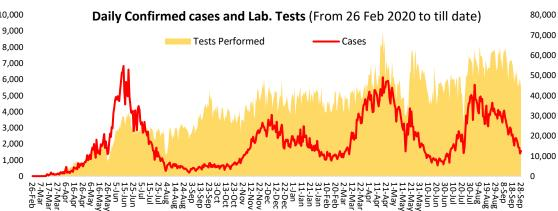
PAKISTAN VACCINE STATS













On 26th September 2021, WHO Country Representative Pakistan, Dr Palitha Mahipala visited Rawalpindi railway station. The purpose of the visit was to promote the "Wear mask, protect Pakistan" campaign that was launched at the WHO Country Office on 13th September 2021. This campaign is being promoted alongside other public health measures: social distancing, hand hygiene and cough etiquette in the prevention of spread of COVID 19. WR was accompanied by WHE Team Lead Dr Michael Lukwiya and other WHO Pakistan staff. At the station, Dr Palitha was received by the Divisional Superintendent, Pakistan Railway, Rawalpindi Division Mr Inam Ullah. The team distributed masks and IEC material to staff of railway station, passengers, and their kin. The WR later addressed people present including the press on the

Positivity Rate by Major Cities/Districts

Districts	Daily Trend	Test Conducted (Last 24hrs)	Positive Cases (Last 24hrs)	Positivity Rate (%)	
Abbottabad	made	364	3	0.8%	
Swat	- Mary Mary	165	1	0.6%	
Peshawar	May have the formation of the same	1130	69	6.1%	
Faisalabad		901	28	3.1%	
Gujranawala		108	5	4.6%	
Gujrat	aaaaaaaaaaa	192	9	4.7%	
Lahore		7492	429	5.7%	
Multan		514	22	4.3%	
Rawalpindi	mental and the little and the same	1074	29	2.7%	
Islamabad		4305	70	1.6%	
Karachi	and the water whom the water with the same	5004	213	4.3%	
Hyderabad	Markey Ma	1651	141	8.5%	
Mirpur	Mar Halland and and an anger and	69	0	0.0%	
Muzaffarabad	Harry for the war and the form the war harry and the same of the s	80	5	6.3%	

Summary Table by Province

Summary Table (Major Cities /Districts)

importance of wearing mask. The passengers and staff present

at the railway station appreciated the WHO donation.

		Home or				
Districts	Stable	On low flow oxygen	On High flow oxygen	On Vent	elsewhere Isolation	
Mirpur	02	02	06	00	141	
Muzaffarabad	00	01	02	00	60	
Quetta	00	00	02	00	92	
Gilgit	00	12	02	00	65	
Islamabad	23	82	107	33	2,016	
Abbottabad	00	17	50	00	25	
Peshawar	00	74	325	40	399	
Swat	00	10	79	05	00	
Bahawalpur	00	18	38	14	549	
Faisalabad	02	30	247	12	2,512	
Gujranwala	00	16	29	12	21	
Lahore	42	166	348	163	2,432	
Multan	00	112	12	79	1,024	
Rawalpindi	03	18	78	17	2,143	
Hyderabad	07	22	13	03	1,419	
Karachi	32	122	170	36	17,221	

Provinces	Lab Status				Hospitalized				s on	pə	Deaths
	Tested		Pos	sitive		Oxy	gen		ome Iatio	Total	De
	Last 24hrs	Total (PCR+RA)	Last 24hrs	Total	Stable	On low flow	On High flow	On Vent.	Home Isolation	Total Recovered	Total
AJK	733	302,127	27	34,101	03	07	18	00	638	32,698	737
Balochistan	906	434,716	13	32,888	04	00	02	00	166	32,368	348
GB	299	188,998	03	10,311	00	14	05	00	177	9,931	184
Islamabad	4,305	2,032,914	70	105,287	23	82	107	33	2,016	102,104	922
KP	10,012	2,971,653	195	173,548	00	302	714	46	3,852	163,109	5,525
Punjab	17,800	7,365,264	698	430,353	102	699	1,161	344	16,080	399,372	12,595
Sindh	14,781	6,037,799	554	456,897	74	162	213	39	21,423	427,607	7,379

Contact Details Dr Palitha Mahipala WHO Representative WHO Country Office Islamabad – Pakistan Tel: +92 51 9255183 Email: mahipalap@who.int