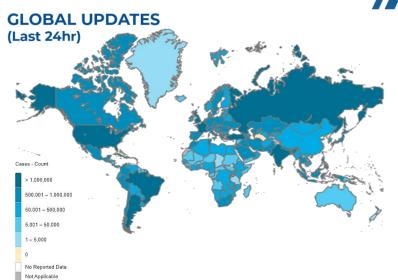
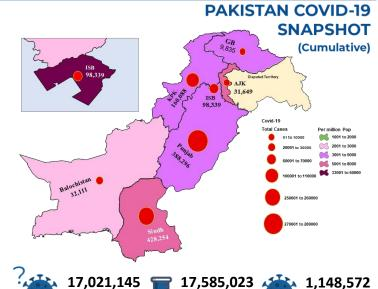
Saturday, 28th August 2021 (1 Year & 183 Days)



Pakistan

PAKISTAN CVID-19 SITUATION REPORT







Confirmed



Deaths





-22.55%

Daily Changes Daily Changes Vaccine doses













PAKISTAN SNAPSHOT

(LAST 24hr)



58,605 Suspected



61.306 **Tests** Confirmed



Recovered |

3,848 Recovered







200

150

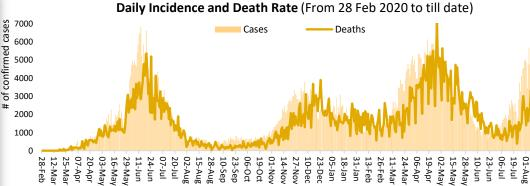
0

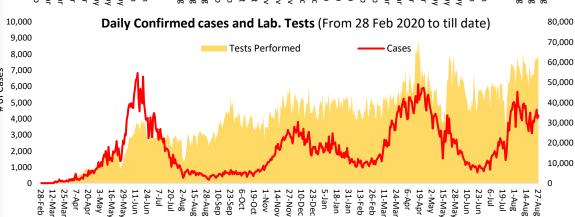
PAKISTAN VACCINE STATS

First Dose 39,951,787 Last 24 hrs: 702,290









Meetings & Coordination







On 26th August 2021, WHO Country Representative Pakistan Dr Palitha Mahipala participated in the launching ceremony of the School-based Deworming Program in Islamabad Capital Territory at Islamabad Model School F-7/1. The ceremony was graced by The Special Assistant to the Prime Minister on Capital Development Authority (CDA) Affairs, Mr. Ali Nawaz Awan, Parliamentary Secretary for Ministry of Education & Professional Training, Ms. Wajiha Akram, Parliamentary Secretary for National Health Services, Regulations & Coordination, Dr. Nausheen Hamid, Country Director for Technical Assistance partner to the government, IRD Pakistan, Ms. Aneeta Pasha and Program Director Pakistan Deworming Initiative, Mr. Qadeer Baig. The deworming week starts from 30th August to 4th September 2021 and targets 574,000 school-age children in 2000 government and private schools, as well as Deeni Madaris, in Islamabad Capital Territory.

In his speech, WR appreciated the efforts of the government of Pakistan and technical assistance of partners in combatting helminth infestation.

Positivity Rate by Major Cities/Districts

Districts	Daily Trend	Test Conducted (Last 24hrs)	Positive Cases (Last 24hrs)	Positivity Rate (%)	
Abbottabad		854	58	6.8%	
Swat	- when the same of	591	18	3.0%	
Peshawar	-Mary many Africa	1269	171	13.5%	
Faisalabad		814	68	8.4%	
Gujernawala		960	40	4.2%	
Gujrat	Maranya, arah	616	15	2.4%	
Lahore		7169	744	10.4%	
Multan	_dhuandhu	1050	115	11.0%	
Rawalpindi		2837	217	7.6%	
Islamabad	- many when we shake they	5386	383	7.1%	
Karachi	many harman Many man	5740	645	11.2%	
Hyderabad	white when when	1310	146	11.1%	
Mirpur	White Was property and was well and the	208	37	17.8%	
Muzaffarabad	httply there we will be proposed with his bond	226	10	4.4%	

Summary Table by Province

Summary Table (Major Cities /Districts)

		Home or			
Districts	Stable	On low flow oxygen	On High flow oxygen	On Vent	elsewhere Isolation
Mirpur	00	05	16	00	318
Muzaffarabad	00	05	14	00	451
Quetta	00	00	07	00	207
Gilgit	00	16	18	00	67
Islamabad	14	121	216	50	5,629
Abbottabad	00	110	102	00	256
Peshawar	00	52	422	43	1,790
Swat	00	68	112	08	06
Bahawalpur	00	17	85	15	23
Faisalabad	18	33	281	08	2,512
Gujranwala	00	11	80	05	02
Lahore	64	68	334	161	2,432
Multan	01	148	22	74	1,024
Rawalpindi	05	73	179	30	138
Hyderabad	01	38	42	03	3,671
Karachi	117	164	492	81	44,980

Provinces	Lab Status			Hospitalized				, u	pə	Deaths	
	Tested P		Pos	sitive		Oxygen			ome Iation	Total	
	Last 24hrs	Total (PCR+RA)	Last 24hrs	Total	Stable	On low flow	On High flow	On Vent.	Hor	Total Recovered	Total
AJK	1,356	274,466	171	31,649	00	29	57	01	3,315	27,554	693
Balochistan	1,249	398,409	57	32,111	10	03	09	00	514	31,237	338
GB	714	171,899	40	9,835	03	26	28	02	358	9,246	172
Islamabad	5,386	1,881,561	383	98,339	14	121	216	50	5,629	91,448	861
KP	11,662	2,628,836	605	160,088	00	703	977	54	6,128	147,317	4,909
Punjab	22,122	6,727,577	1,718	388,296	350	787	1,281	324	22,466	351,329	11,759
Sindh	18,817	5,502,275	1,217	428,254	152	228	614	86	48,572	371,799	6,803

Contact Details Dr Palitha Mahipala WHO Representative WHO Country Office Islamabad – Pakistan Tel: +92 51 9255183 Email: mahipalap@who.int