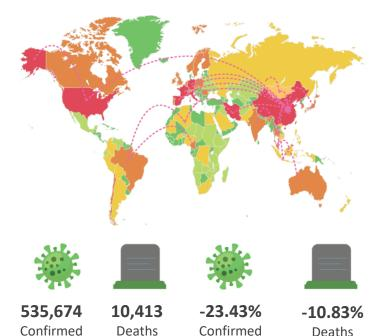
Pakistan

COVID-19 SITUATION REPORT




GLOBAL UPDATES (Last 24hr)



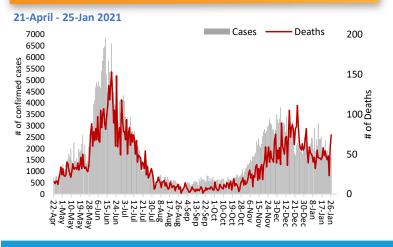
Daily change

Daily Change

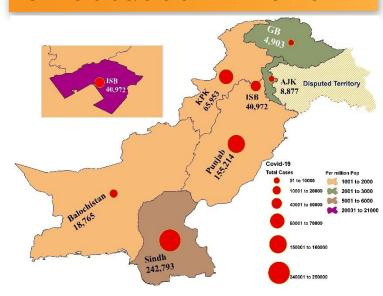
PAKISTAN UPDATES (Last 24hr)



INCIDENCE & DEATHS BY DATE

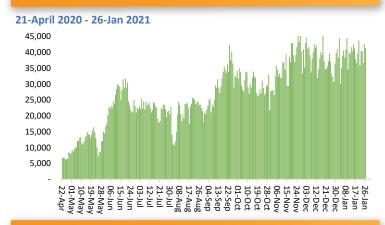


TOTAL CASES & CASES PER MILLION POP.

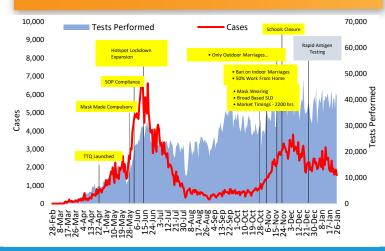


Pakistan reported **1,563** new cases of COVID-19 on **26** January **2021**. The total number of cases notified since the beginning of the outbreak is **537,477** with **11,450** deaths (CFR: **2.13%**). Out of the total **33,820** currently active cases **2,644** cases are hospitalized.

LAB TEST (PCR + RA) CONDUCTED BY DATE



TESTS PERFORMED VS CASES



WHO appreciates the contribution of donors (DFID, BMGF, DFATD Canada, JICA, UNOCHA, ECHO, South Korea, Czech Rrepublic and Germany) to support Government of Pakistan towards COVID-19 through WHO Pakistan.



POSITIVITY RATE BY MAJOR CITIES/DISTRICTS

Last 24 hrs			
Mirpur	72		12.5%
Karachi	4,850		10.3%
Peshawar	1,343		7.8%
Lahore	5,230		7.4%
Multan	469		5.3%
Faisalabad	1,006		4. <mark>0%</mark>
Rawalpindi	858		3.0 <mark>%</mark>
Quetta	326		2.8%
Bahawalpur	464		2.6 <mark>%</mark>
Islamabad	5,994		1.3%
Gujranwala	208		1.0%
Swat	284		0.7%
Abbotabad	359		0.3%
Gilgit	58		0.0%
Muzaffarabad	83		0.0%
■ Tests Conducted last 24hrs ■ Tests Positive last 24hrs			

SUMMARY TABLE BY PROVINCE

MEETINGS & COORDINATION

On 26th January 2021, World Health Organization Pakistan in collaboration with District Health Authority Gujrat conducted training on SARI, ILI, and COVID-19 surveillance. The training was held at Aziz Bhatti Shaheed Teaching Hospital, Gujrat.

The objective of the training was to build capacity of the health care workers on identification, reporting and testing of ILI / SARI cases and on basic clinical management of COVID-19 cases. Dr Afzal khokar, Head of the Medicine department, inaugurated the session. A total of 45 participants attended the training. The participants included 34 PGs/Medical Officers, 6 Paramedical staff, and 5 consultants. Senior Registrar Medicine department Dr Hina facilitated the session on management of suspected, probable, and confirmed COVID-19 cases.

During his closing remark, Dr Afzal khokar appreciated WHO Pakistan support for training hospital staff in surveillance and cases management.

SUMMARY TABLE (MAJOR CITIES/DISTRICTS)

		Hosp	Home or			
Districts	Stab le	On low flow oxygen	On High flow oxygen	On Vent	elsewhere Isolation	
Faisalabad	06	08	52	02	247	
Gujranwala	00	00	03	01	51	
Lahore	225	53	113	88	2432	
Multan	08	57	29	23	326	
Rawalpindi	36	59	52	05	273	
Karachi	79	166	510	89	15,414	
Hyderabad	00	33	01	00	834	
Abbottabad	00	19	01	00	36	
Peshawar	00	35	219	37	1,055	
Swat	00	01	15	00	111	
Quetta	00	00	07	00	104	
Islamabad	05	64	61	29	1,374	
Muzaffarabad	00	00	01	00	16	
Gilgit	00	02	02	00	01	

	Lab Status			Hospitalized				e on	l red	_ SI	
Provinces	Tested		Positive			Oxygen		On	Home olation	Total	Total Deaths
	Last 24hrs	Total (PCR+RA)	Last 24hrs	Total	Stable	On low flow	On High flow	Vent.	Hc Isol	Total Recovered	T
AJK	271	107,284	22	8,877	06	04	18	00	294	8,297	258
Balochistan	373	173,762	11	18,765	00	00	07	00	250	18,315	193
GB	323	75,847	01	4,903	00	03	02	00	15	4,781	102
Islamabad	5,994	957,782	80	40,972	05	64	61	29	1,374	38,970	469
KP	6,537	922,320	213	65,953	00	113	304	40	2,689	60,950	1,857
Punjab	16,704	2,861,258	497	155,214	377	277	288	141	9,598	139,887	4,646
Sindh	11,083	2,665,861	739	242,793	91	203	522	89	16,956	221,007	3,925

Contact Details Dr Palitha Mahipala

WHO Representative WHO Country Office Islamabad – Pakistan Tel: +92 51 9255183 Email: mahipalap@who.i

Dr Michael Lukwiya

Incident Manager WHO Country Office Islamabad - Pakistan Tel: +92 51 9255184 Email: lukwiyam@who.in