# SITUATION REPORT

03

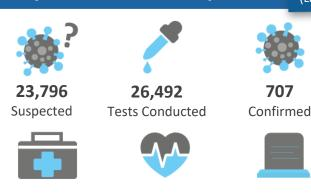
**Deaths** 

# OVID-19 PAKISTAN



#### **Daily COVID-19 Pakistan Updates**

(Last 24hrs)



#### **Executive Summary**

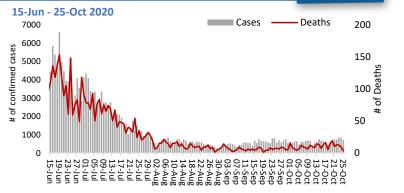
584

Recovered

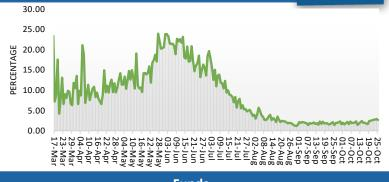
Pakistan reported 707 new cases of COVID-19 on 25 October 2020. The total number of cases notified since the beginning of the outbreak is 328,602 with 6,739 deaths (CFR: 2.05%). Out of the total 10,668 currently active cases, 834 cases are hospitalized, out of which 562 (67.39%) are in critical condition. 10,788 COVID-19 positive cases are at designated isolation facilities or inhome isolation. A total of 311,075 (94.66%) have recovered and discharged.

**Current Critical** 

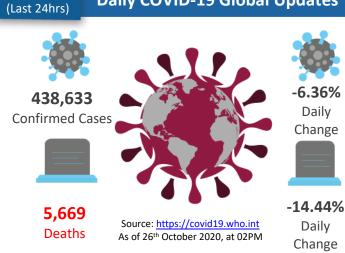
### **Daily Incidence/Mortality**



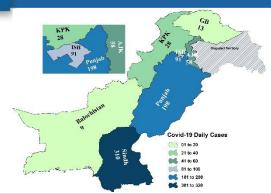
# **Daily COVID-19 Positivity Rate**



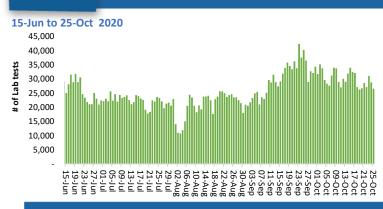
# **Daily COVID-19 Global Updates**



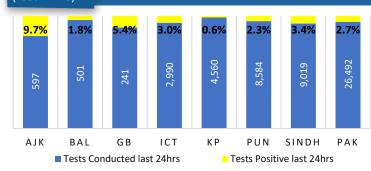
#### Daily Incidence by Province



#### **Daily Lab Tests conducted**



#### **COVID-19 Positivity rates by Province** (Last 24hrs)

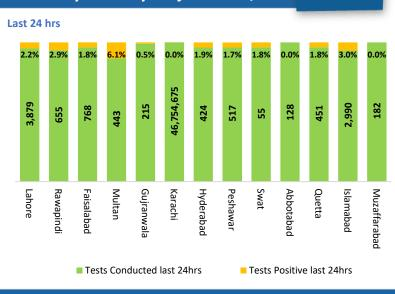






**Dr Palitha Mahipala, WHO Country representative Pakistan,** visited THQ Bhalwal and RHC Luliani of Dist Sargodha, Punjab.

#### Positivity rates by Major Cities / Districts



#### **Meetings & Coordination**

Today, 26th October 2020, the WHO Country Representative Pakistan, Dr Mahipala Palitha, visited the Sargodha district of Punjab province. The purpose of the visit was to monitor Polio Campaign Supplementary Immunization Activities (SIA) 2020 in the field.

During his visit to Tehsil Headquarter Hospital Bhulwal and Rural Health Centre- Luliani, he met with Medical Superintendent (MS) THQ hospital Dr Khalid Gondal. The MS THQ Hospital and DHOs appreciated WHO Pakistan for the continuous support provided during floods and the ongoing COVID-19 response.

#### **Summary Table by Major Cities/Districts**

		Home or				
Districts	Stable	On low flow oxygen	On High flow oxygen	On Vent.	Home or elsewhere Isolation	
Lahore	10	08	54	15	176	
Rawalpindi	36	32	11	03	03	
Faisalabad	00	05	08	05	07	
Multan	00	01	04	09	28	
Gujranwala	00	00	27	00	156	
Karachi	19	39	89	31	2,759	
Hyderabad	03	05	03	00	270	
Peshawar	00	03	19	02	136	
Swat	00	00	00	00	28	
Abbottabad	00	07	03	01	26	
Quetta	01	00	03	00	209	
Islamabad	26	43	14	20	1,243	

#### **Summary Table by Province**

Provinces	Lab Status		Hospitalized				Home or		
	Tested	Positive	Stable	On low flow Oxygen	On High flow Oxygen	On Vent.	elsewhere Isolation	Recovered	Deaths
AJK	60,850	3,846	13	09	05	00	687	3,045	87
Balochistan	126,243	15,810	01	00	09	00	217	15,435	148
GB	42,639	4,180	43	09	03	00	157	3,878	90
Islamabad	470,025	19,012	26	43	14	20	1,243	17,454	212
KP	466,025	39,043	00	21	132	04	456	37,261	1269
Punjab	1,533,984	102,875	79	76	112	35	2,890	97,348	2335
Sindh	1,590,779	143,836	92	44	92	31	4,325	136,654	2598
Total	4,290,545	328,602	254	202	367	90	9,975	311,075	6,739

Source: Ministry of national health Services, regulations and coordination, National emergency operation center