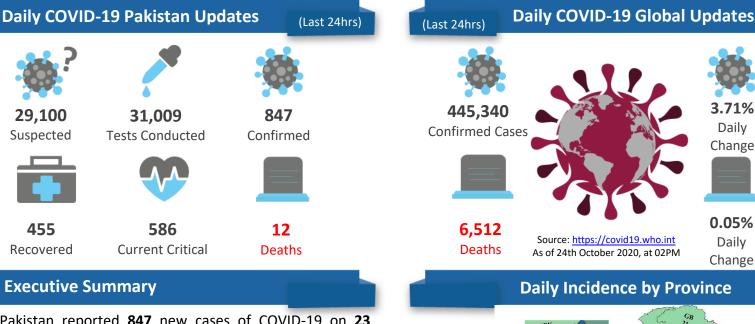
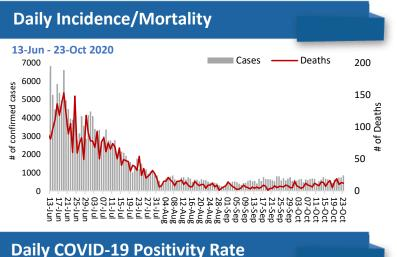
Saturday, 24<sup>th</sup> October 2020 (Day – 241)

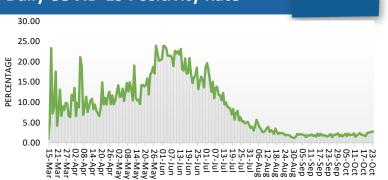
# SITUATION REPORT



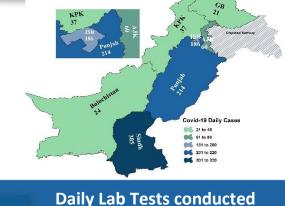


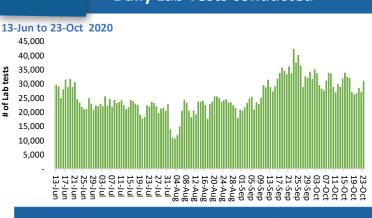
Pakistan reported **847** new cases of COVID-19 on **23 October 2020**. The total number of cases notified since the beginning of the outbreak is **327,063** with **6,727** deaths (CFR: 2.06%). Out of the total **10,235** currently active cases, **849** cases are hospitalized, out of which **586 (69.02%)** are in critical condition. **9,386** COVID-19 positive cases are at designated isolation facilities or in-home isolation. A total of **310,101 (94.81%)** have recovered and discharged.



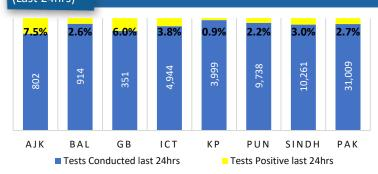


Funds Funds Requested: 21,5 Million USD Gap: 9.73 Million USD





(Last 24hrs) COVID-19 Positivity rates by Province



WHO appreciates the contribution of donors (DFID, BMGF, DFATD Canada, JICA, UNOCHA, ECHO, South Korea, Czech Republic and Germany) to support Government of Pakistan respond to COVID-19 through WHO Pakistan.

# **Meetings & Coordination**

Yesterday, 23rd October 2020, The WHO country representative Pakistan, Dr Palitha Mahipala and Director DCD, Dr Yvan Jean Francois Hutin met with Prime Minister's Special Assistant on Health Dr Faisal Sultan, and Director General Health, Ministry of National Health Services Regulations and Coordination, Dr Safi Malik for a debriefing session by WHO mission from EMRO.

The Mission presented their findings and appreciated the response of the federal and provincial government to effectively contain COVID-19. SAPM Dr Faisal, appreciated the efforts of WHO mission in identifying gaps and recommendations in the suggested areas of International Health Regulations (IHR) 2005.

# Summary Table by Major Cities/districts

		lleme en				
Districts	Stable	On low flow oxygen	On High flow oxygen	On Vent.	Home or elsewhere Isolation	
Lahore	24	14	49	17	176	
Rawalpindi	28	29	20	02	03	
Faisalabad	01	03	08	05	07	
Multan	03	00	02	09	28	
Gujranwala	00	04	26	00	156	
Karachi	20	48	81	20	2,488	
Hyderabad	03	05	03	00	231	
Peshawar	00	04	29	02	110	
Swat	00	00	00	00	27	
Abbottabad	00	07	03	00	26	
Quetta	02	00	06	00	228	
Islamabad	17	48	16	24	1,276	

### Last 24 hrs <mark>6.5%</mark> <mark>2.7%</mark> <mark>2.9%</mark> 0.4% <mark>2.7%</mark> <mark>4.1%</mark> 2.0% <mark>4.0%</mark> 1.0% 0.4% <mark>2.6%</mark> <mark>3.8%</mark> <mark>3.7%</mark> 459 666 4,944 412 669 192 249 831 259 673 382 92 288

Positivity rates by Major Cities /Districts

# **Summary Table by Province**

Provinces	Lab Status		Hospitalized				Home or		
	Tested	Positive	Stable	On low flow Oxygen	On High flow Oxygen	On Vent.	elsewhere Isolation	Recovered	Deaths
АЈК	59,874	3,748	15	09	09	00	792	2,837	86
Balochistan	125,074	15,791	02	00	06	00	249	15,386	148
GB	42,047	4,148	45	06	03	01	150	3,853	90
Islamabad	462,979	18,764	17	48	16	24	1,276	17,176	207
КР	458,772	38,923	00	22	43	03	410	37,177	1,268
Punjab	1,514,197	102,467	79	89	113	37	2,499	97,316	2,334
Sindh	1,572,386	143,222	105	53	84	20	4,010	136,356	2,594
Total	4,235,329	327,063	263	227	274	85	9,386	310,101	6,727

Source: Ministry of national health Services, regulations and coordination, National emergency operation center

# **Contact Details**

Dr Palitha Mahipala WHO Representative WHO Country Office Islamabad – Pakistan Tel: +92 51 9255183 ail: mahipalap@who.int

## Dr Michael Lukwiya

Incident Manager WHO Country Office Islamabad - Pakistan Tel: +92 51 9255184 Email: lukwiyam@who.int

