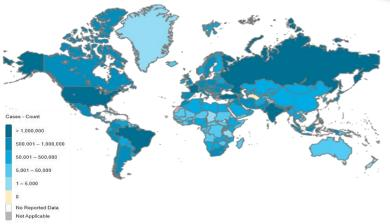




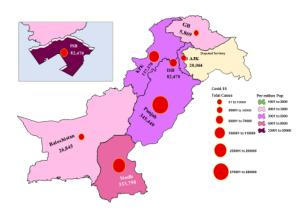


# (Last 24hr)



# PAKISTAN COVID-19 **SNAPSHOT**

(Cumulative)







Deaths





Daily Changes Daily Changes



13,816,512 Suspected







896,821 Recovered





22,108 Deaths

**PAKISTAN SNAPSHOT** 

(LAST 24hr)



Suspected



**Tests** 

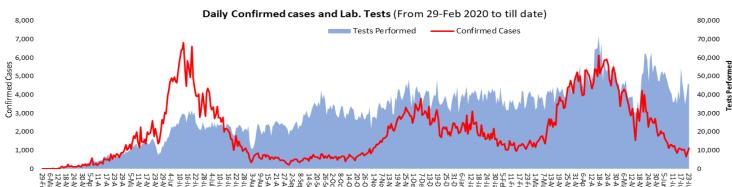
1,097

Confirmed

1.131 Recovered

2,084 **Critical** 

Daily Incidence and Death Rate (From 29-Feb 2020 to till date) 7000 200 180 6000 160 5000 140 # of confirmed cases 4000 3000 80 60 2000 40 1000 20



### **Meeting and Coordination**



On 24th June 2021, WHO Country representative Pakistan, Dr Palitha Mahipala accompanied by Expanded Program on Immunization (EPI) Team Leader, WHO, Dr Osama Mere and Head of WHO Sub-office Punjab, Dr Jamshaid Ahmed visited Jhelum district as part of technical support supervision to the ongoing Typhoid Conjugate Vaccination campaign. The team were received at CEO office Jhelum by the CEO Health, Dr Waseem Iqbal.

This campaign marks the formal introduction of typhoid conjugate vaccine into routine EPI schedule in Punjab. The campaign is targeting 6.6 million children aged 9 months to 15 years in 24 Districts of Punjab.

Dr Palitha visited vaccination outreach sites where he registered his satisfaction with the level of organization and appreciated the frontline health workers, parents and school administrators for their commitment and efforts to combat typhoid. He further, pledged WHO support towards this cause. The deputy Commissioner of Jhelum district attended the site debriefing.

### **Positivity Rate by Major Cities/Districts**

#### Last 24 hrs Karachi 3,526 Muzaffarabad 152 Quetta 681 Peshawar 1.058 4.3% Hyderabad 365 4.1% Gilgit 160 3.8% Gujranwala 46 2.2% 4,137 Lahore 2.1% Mirpur 64 Rawalpindi 1892 Nowshera 297 Abbotabad 638 1.1% Islamabad 3.906 1.0% Mardan 302 0.7% Swat 525 0.6% Faisalabad 822 0.5% Bahawalpur 372 0.5% Multan 1.412 0.5% Swabi 520 0.0% ■ Tests Conducted last 24hrs ■ Tests Positive last 24hrs

### **Summary Table (Major Cities /Districts)**

		Home or				
Districts	Stable On low oxyger		On High flow oxygen	On Vent	elsewhere Isolation	
Mirpur	01	00	01	00	07	
Muzaffarabad	02	04	09	01	104	
Quetta	00	00	23	00	436	
Gilgit	01	09	06	00	35	
Islamabad	00	16	67	20	934	
Abbottabad	00	28	05	00	172	
Peshawar	00	20	138	25	176	
Swat	00	06	23	00	28	
Bahawalpur	00	01	11	14	120	
Faisalabad	18	27	81	04	2,512	
Gujranwala	00	04	07	04	01	
Lahore	44	70	140	80	2,432	
Multan	01	53	07	34	1,024	
Rawalpindi	05	47	48	08	188	
Hyderabad	00	07	05	00	1,816	
Karachi	48	122	304	57	15,851	

### Summary Table by Province

Provinces	Lab Status				Hospitalized				_	þ	
	Tested		Positive			Oxygen		0	ome Iatioi	tal rered	ths
	Last 24hrs	Total (PCR+RA)	Last 24hrs	Total	Stable	On low flow	On High flow	On Vent.	Home Isolation	Total Recover	Total Deaths
AJK	630	209,904	45	20,064	07	09	16	01	389	19,068	574
Balochistan	768	295,755	69	26,845	00	00	23	00	749	25,770	303
GB	367	129,408	19	5,869	01	13	08	00	109	5,627	111
Islamabad	3,906	1,670,116	39	82,470	00	16	67	20	934	80,658	775
KP	9,910	2,012,491	123	137,370	00	208	232	25	1,474	131,142	4,289
Punjab	17,761	5,533,537	198	345,449	152	352	382	173	8,216	325,486	10,688
Sindh	12,782	4,427,873	604	333,798	78	143	339	57	18,743	309,070	5,368

## **Contact Details**

Dr Palitha Mahipala WHO Representative WHO Country Office Islamabad – Pakistan Tel: +92 51 9255183 Email: mahipalap@who.int

### Dr Michael Lukwiya

Incident Manager WHO Country Office Islamabad - Pakistan Tel: +92 51 9255184 Email: lukwiyam@who.int