

# SITUATION REPORT

COVID-19 PAKISTAN

Monday, 17<sup>th</sup> August 2020 (Day – 173)

## Daily Updates (Last 24hrs)

20,109 Suspected Cases **22,448** Tests

488 Confirmed

Conducted

Cases

**2,786** Recovered

Cases

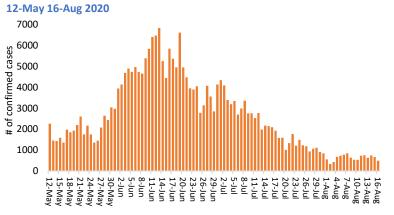
**771**Currently
Critical

**07** Deaths

#### **Executive Summary**

Pakistan reported **488** new cases of COVID-19 on **16 August 2020**. The total number of cases notified since the beginning of the outbreak is **289,215** with **6,175** deaths **(CFR: 2.13%)**. Out of the total **13,953** currently active cases, **1,307** cases are hospitalized, out of which **771 (58.99%)** are in critical condition. **12,646** COVID-19 positive cases are at designated isolation facilities or inhome isolation. A total of **269,087 (93.04%)** have recovered and discharged.

#### Daily incidence of COVID-19 cases in Pakistan

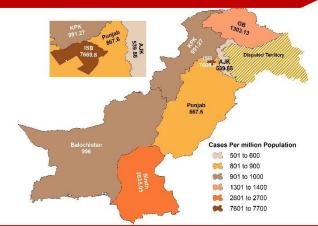


#### **Funds**

Funds Requested: 21.5 Million USD

Gaps: 14.98 Million USD

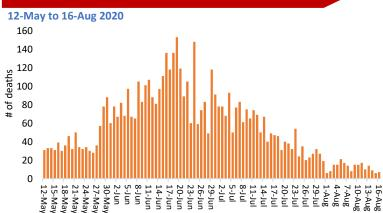
### **COVID-19 case density/million Population**



#### Daily Lab tests conducted in Pakistan



#### **Daily Mortality in Pakistan**



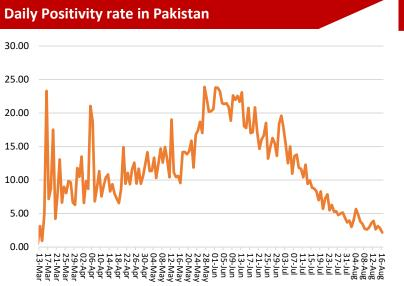
WHO appreciates the contribution of donors (DFID, BMGF, DFATD Canada, JICA, UNOCHA, South Korea, Czech Rrepublic and Germany) to support Government of Pakistan respond to COVID-19 through WHO Pakistan.

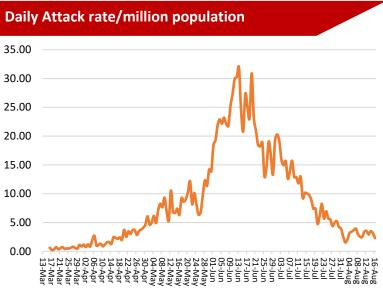


#### **Coordination & Meetings**

Today, 17<sup>th</sup> August 2020, WHO Country Representative, Pakistan Dr Palitha Mahipala Inaugurated WHO supported six days certificate course in Infection Prevention & Control at Pakistan Kidney and Liver Institute and research center, Lahore. Course is delivered through combination of lectures, self-study and practical sessions in hospital settings.

Topics covered include IPC department in healthcare settings, roles of the various staff in IPC, indicators of infection prevention & control, basics of infection prevention & control, sources of micro-organisms, routes of transmission and key principles of infection control among others.





#### **Maintaining Essential Health Services in Pakistan**

The World health Organization, Pakistan in collaboration with National AIDS Control Program and the Association of People Living with HIV/AIDS initiated a pilot project at two HIV treatment centers in Islamabad and Peshawar to track and re-engage 'Lost to Follow-up' clients during the COVID-19 pandemic.

The key objective of the initiative is to improve the adherence and HIV treatment outcome for people living with HIV/AIDS in Pakistan.

Community Supports Group (CSG) have been established to track 1200 defaulters for resumption of their life saving treatment for HIV in two major cities of Pakistan.

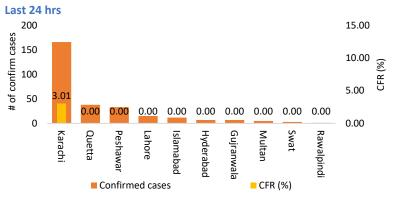


Counseling for life saving HIV Treatment drugs in Punjab

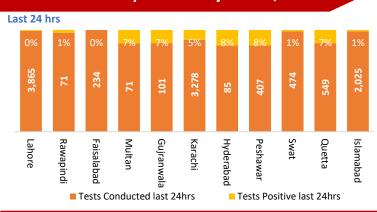
#### Summary table (Cumulative) as of 17th August 2020

Lab Status		Hospitalized			Home or	Decovered	Deaths
Tested	Positive	Stable	On		elsewhere Isolation	Recovered	Deatils
2,299,601	289,215	536	246	634	12,646	269,087	6,175

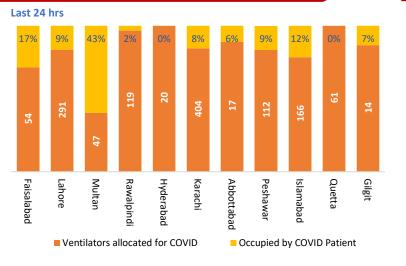
# COVID-19 confirmed cases & CFR (%) by districts



#### COVID-19 Positivity rates in major cities/districts



#### Occupied COVID ventilators in major cities/districts



#### Summary table for major cities/district

		Home or				
Districts	Stable	On low flow oxygen	On High flow oxygen	On Vent.	elsewhere Isolation	
Lahore	51	26	99	26	2,425	
Rawalpindi	12	23	14	02	380	
Faisalabad	12	04	15	09	322	
Multan	14	01	00	20	402	
Gujranwala	85	00	27	01	180	
Karachi	36	64	138	34	2,011	
Hyderabad	04	04	06	00	186	
Peshawar	02	04	42	10	331	
Swat	00	03	04	01	108	
Quetta	00	01	04	00	335	
Islamabad	17	10	04	20	1,890	

# Summary table by province as of 17th August 2020 (09:00 AM)

Provinces	Lab Status		Hospitalized				Home or		
	Tested	Positive	Stable	On low flow Oxygen	On High flow Oxygen	On Vent.	elsewhere Isolation	Recovered	Deaths
AJK	30,389	2,184	12	02	00	00	108	2,002	60
Balochistan	69,586	12,295	00	01	04	00	1,196	10,956	138
GB	18,112	2,502	69	19	02	01	217	2,133	61
Islamabad	222,654	15,390	17	10	04	20	1,890	13,276	173
KP	235,034	35,215	03	33	61	14	1,415	32,450	1,239
Punjab	832,296	95,447	285	112	170	68	3,932	88,698	2,182
Sindh	891,530	126,182	150	69	147	34	3,888	119,572	2,322

Source: Ministry of national health Services, regulations and coordination, National emergency operation center

#### **Contact Details**

Dr Palitha Mahipala WHO Representative WHO Country Office Islamabad – Pakistan Tel: +92 51 9255183 ail: mahipalap@who.int

#### **Dr Michael Lukwiya**

Incident Manager WHO Country Office Islamabad - Pakistan Tel: +92 51 9255184

Email: <u>lukwiyam@who.int</u>