
# SITUATION REPORT

# COVID-19 PAKISTAN



#### **Daily COVID-19 Pakistan Updates**

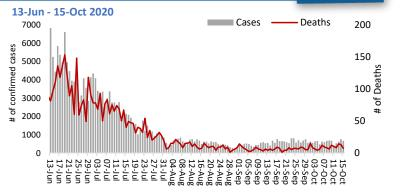
(Last 24hrs)



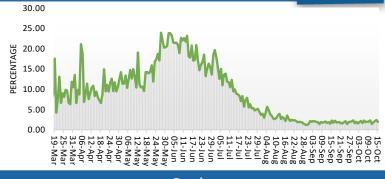
#### **Executive Summary**

Pakistan reported **659** new cases of COVID-19 on **15 October 2020**. The total number of cases notified since the beginning of the outbreak is **321,877** with **6,621** deaths **(CFR: 2.06%)**. Out of the total **9,421** currently active cases, **780** cases are hospitalized, out of which **529 (67.82%)** are in critical condition. **8,641** COVID-19 positive cases are at designated isolation facilities or inhome isolation. A total of **305,835 (95.02%)** have recovered and discharged.


# **Daily Incidence/Mortality**



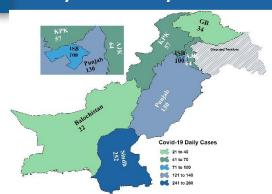
# **Daily COVID-19 Positivity Rate**



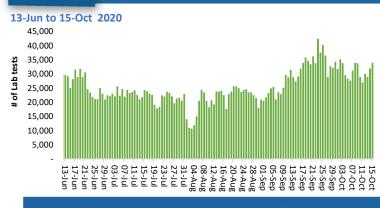
# (Last 24hrs) Daily COVID-19 Global Updates



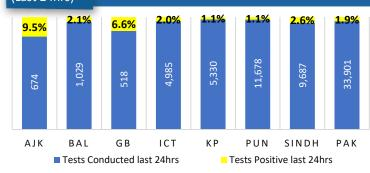
#### **Daily Incidence by Province**



#### **Daily Lab Tests conducted**




# **COVID-19 Positivity rates by Province**





**Dr Palitha Mahipala,** WHO country representative Pakistan and **Dr Yvan Jean Francois Hutin**, WHO EMRO mission team lead during the launch of the Report.

# Positivity rates by Major Cities / Districts



#### **Meetings & Coordination**

Yesterday, 15<sup>th</sup> October 2020, WHO Country representative Pakistan, Dr Palitha Mahipala along with the EMRO Mission Team lead / Director DCD, Dr Yvan Jean Francois Hutin, launched the WHO nine months report on COVID-19 Response in Pakistan.

The objective of the report is to document the WHO support for COVID-19 response in the country and highlight the challenges and way forward to further strengthen the COVID-19 response.

The report covers the following nine pillars of the SPRP: (1) Planning and Coordination, (2) Risk Communication and Community Engagement, (3) Surveillance and case investigation (4) Point of Entry, international travel and transport, (5) laboratory diagnosis, (6) Infection Prevention and Control, (7) case management, (8) operational support and (9) Continuity of essential health services

# **Summary Table by Major Cities/districts**

		Home or				
Districts	Stable	On low On High flow flow oxygen oxygen		On Vent.	elsewhere Isolation	
Lahore	00	16	52	15	176	
Rawalpindi	32	07	38	02	03	
Faisalabad	03	03	08	05	07	
Multan	00	00	03	09	28	
Gujranwala	00	00	26	00	156	
Karachi	13	60	86	20	2,312	
Hyderabad	03	07 04			166	
Peshawar	00	02	20	03	113	
Swat	00	00	00	00	28	
Abbottabad	04	07	00	00	37	
Quetta	02	00	07	00	123	
Islamabad	24	30	18	15	951	

# **Summary Table by Province**

Provinces	Lab Status		Hospitalized				Home or		
	Tested	Positive	Stable	On low flow Oxygen	On High flow Oxygen	On Vent.	elsewhere Isolation	Recovered	Deaths
AJK	54,941	3,322	24	05	10	00	613	2,590	80
Balochistan	117,076	15,621	02	00	07	00	176	15,290	146
GB	38,878	4,016	47	04	03	01	194	3,677	90
Islamabad	429,268	17,781	24	30	18	15	951	16,550	193
KP	426,486	38,521	09	18	22	05	386	36,816	1,265
Punjab	1,432,143	101,367	85	73	108	33	1,721	97,068	2,279
Sindh	1,501,705	141,249	60	67	90	20	4,600	133,844	2,568
Total	4,000,497	321,877	251	197	258	74	8,641	305,835	6,621

Source: Ministry of national health Services, regulations and coordination, National emergency operation center

ail: mahipalap@who.int