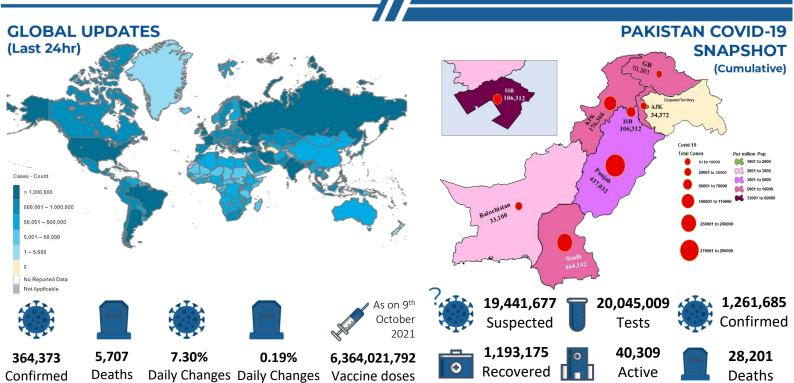
Thursday, 14th October 2021 (1 Year & 231 Days)



Pakistan

PAKISTAN COVID-19 SITUATION REPORT





(LAST 24hr)



47,239 Suspected



47,934 **Tests**



1,016 Confirmed



1,750 **Recovered**



2,195 Critical



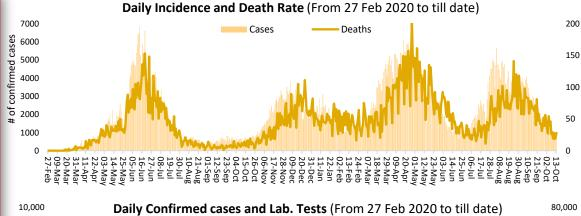
28 **Deaths**

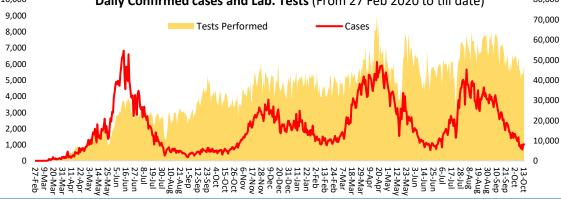
PAKISTAN VACCINE STATS

















On 8th October 2021, the MONHSR&C and WHO conducted advocacy for Breast cancer. the awareness campaign was launched by the President of Pakistan H.E Dr Arif Alvi and First Lady Samina Alvi at Presidents house, Islamabad. Among the key dignitaries in attendance were the Special Assistant to PM on Health Dr. Faisal Sultan and WHO Country Representative Pakistan Dr Palitha Mahipala.

In his remarks, Dr Palitha emphasized on the need to educate the community on breast cancer risks factors, breast-self-examination for early detection and diagnosis, treatment, and reconstruction services. He also appreciated the Government of Pakistan for the COVID-19 response. The First Lady informed the audience of increasing awareness on breast cancer and commended WHO for capacity building of the lady health workers in breast self-examination. The President applauded the media for its role in enhancing breast cancer awareness.

Positivity Rate by Major Cities/Districts

Daily Trend	Test Conducted (Last 24hrs)	Positive Cases (Last 24hrs)	Positivity Rate (%)	
ment	204	5	2.5%	
- MANA	490	3	0.6%	
was the same of th	1660	60	3.6%	
portelen	883	11	1.2%	
	1103	4	0.4%	
المستنسب المعتبرة الم	964	2	0.2%	
	3927	184	4.7%	
	1191	9	0.8%	
- Marine Marine Marine	1433	15	1.0%	
- Address - Addr	3622	71	2.0%	
market the house of the way was a few or a few o	4056	149	3.7%	
Mahamman	1107	77	7.0%	
Alk 18/6/4/ March	78	2	2.6%	
Weeky of his man make you you so had marken	64	1	1.6%	
	All of the second secon	Daily Trend (Last 24hrs) 204 490 1660 883 1103 964 3927 1191 1433 3622 4056	Daily Trend Conducted (Last 24hrs) Cases (Last 24hrs) 204 5 490 3 1660 60 883 11 1103 4 964 2 3927 184 1191 9 4056 149 1107 77 78 2	

Summary Table by Province

Summary Table (Major Cities /Districts)

		Home or				
Districts	Stable	On low flow oxygen	On High flow oxygen	On Vent	elsewhere Isolation	
Mirpur	03	01	03	00	54	
Muzaffarabad	01	00	01	00	11	
Quetta	00	00	05	00	52	
Gilgit	00	03	01	00	25	
Islamabad	08	37	81	25	1,594	
Abbottabad	00	14	19	00	33	
Peshawar	00	25	179	36	590	
Swat	00	08	28	03	00	
Bahawalpur	00	08	21	12	549	
Faisalabad	00	20	119	09	2,512	
Gujranwala	00	05	14	05	21	
Lahore	17	45	175	113	2,432	
Multan	00	64	14	65	1,024	
Rawalpindi	89	10	36	08	2,143	
Hyderabad	00	08	09	02	2,298	
Karachi	03	85	97	19	18,186	

Provinces	Lab Status			Hospitalized				u c	pə	Deaths	
	Tested Pos		sitive		Oxygen			ome lation	Total	De	
	Last 24hrs	Total (PCR+RA)	Last 24hrs	Total	Stable	On low flow	On High flow	On Vent.	Hor	Total Recovered	Total
AJK	566	310,200	12	34,372	04	01	08	00	224	33,395	740
Balochistan	531	447,924	8	33,100	02	01	05	00	143	32,597	352
GB	342	195,542	2	10,361	00	04	01	00	66	10,104	186
Islamabad	3,622	2,091,853	71	106,312	08	37	81	25	1,594	103,632	935
KP	10,396	3,126,553	172	176,366	00	149	393	40	2,804	167,314	5,666
Punjab	18,009	7,650,039	312	437,032	48	297	641	251	11,101	411,886	12,808
Sindh	14,468	6,222,898	439	464,142	33	106	134	21	22,087	434,247	7,514

Contact Details Dr Palitha Mahipala WHO Representative WHO Country Office Islamabad – Pakistan Tel: +92 51 9255183 Email: mahipalap@who.int