# SITUATION REPORT

# COVID-19 PAKISTAN



#### **Daily COVID-19 Pakistan Updates**

(Last 24hrs)







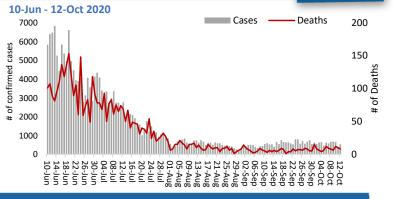
**424 516** Recovered Current Critical

**08** Deaths

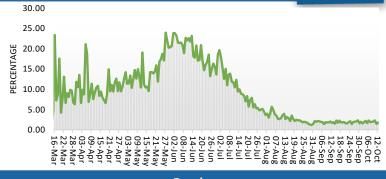
#### **Executive Summary**

Pakistan reported **530** new cases of COVID-19 on **12 October 2020**. The total number of cases notified since the beginning of the outbreak is **319,848** with **6,588** deaths **(CFR: 2.06%)**. Out of the total **8,651** currently active cases, **852** cases are hospitalized, out of which **516 (60.56%)** are in critical condition. **7,799** COVID-19 positive cases are at designated isolation facilities or inhome isolation. A total of **304,609 (95.23%)** have recovered and discharged.


# **Daily Incidence/Mortality**



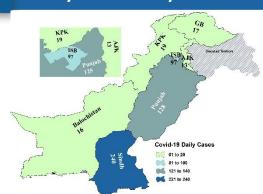
# **Daily COVID-19 Positivity Rate**



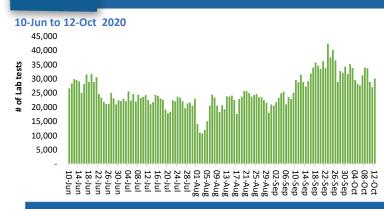
# Daily COVID-19 Global Updates



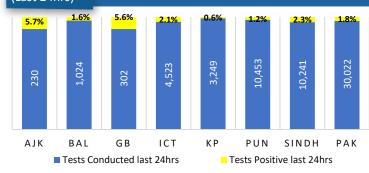
#### **Daily Incidence by Province**



#### **Daily Lab Test conducted**



# **COVID-19 Positivity rates by Province**

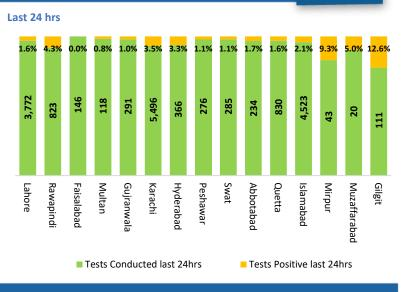






Dr Palitha Mahipala, WHO Country representative Pakistan visited flood affected areas in the district Mirpur Khas and Umarkot of Sindh province.

# Positivity rates by Major Cities / Districts



#### **Meetings & Coordination**

Yesterday, 12<sup>th</sup> October 2020 The WHO country representative Pakistan, Dr Palitha Mahipala visited the Flood affected community in the district of Mirpur Khas and Umarkot of Sindh province.

Both the District Health Officer Mirpur Khas and DHO Umerkot met the WR and brief him on the current situation of floods in the districts. The WR also met the Assistant commissioner Mirpur khas at his office and then visited the THQ Hospital Samro. The Assistant commissioner Mirpur Khas and both District Health Officers appreciated WHO Pakistan for the continuous support provided during floods and response to COVID-19.

# **Summary Table by Major Cities/districts**

		Home or				
Districts	Stable	On low flow oxygen	On High flow oxygen	On Vent.	elsewhere Isolation	
Lahore	28	06	41	15	176	
Rawalpindi	12	32	08	03	03	
Faisalabad	01	03	08	05	07	
Multan	03	00	01	03	28	
Gujranwala	01	00	27	00	156	
Karachi	16	59	98	24	2,121	
Hyderabad	06	04	04 05		110	
Peshawar	01	02	21	01	105	
Swat	00	00	00	00	27	
Abbottabad	04	07	00	00	30	
Quetta	02	00	02	00	48	
Islamabad	29	25	17	18	747	

# **Summary Table by Province**

Provinces	Lab Status		Hospitalized				Home or		
	Tested	Positive	Stable	On low flow Oxygen	On High flow Oxygen	On Vent.	elsewhere Isolation	Recovered	Deaths
AJK	53,030	3,131	21	08	10	00	458	2,556	78
Balochistan	114,265	15,541	02	00	02	00	171	15,220	146
GB	37,838	3,955	46	05	03	01	166	3,643	91
Islamabad	414,857	17,428	29	25	17	18	747	16,403	189
KP	413,694	38,367	09	12	22	02	422	36,636	1,264
Punjab	1,397,798	100,892	99	71	95	35	1,369	96,959	2,264
Sindh	1,483,336	140,534	130	63	103	24	4,466	132,192	2,556
Total	3,914,818	319,848	336	184	252	80	7,799	303,609	6,588

Source: Ministry of national health Services, regulations and coordination, National emergency operation center