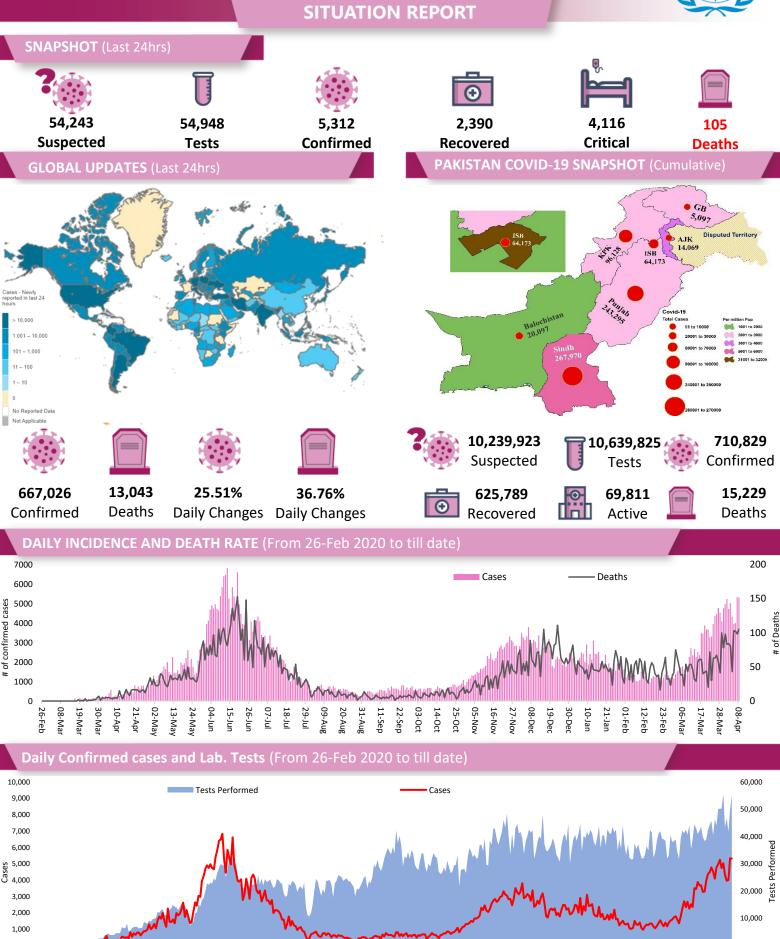
PAKISTAN COVID-19 SITUATION REPORT





11-Sep 31-Aug

26-Feb

MEETING AND COORDINATION



Dr Palitha Mahipala, WHO Country Representative Pakistan during a virtual meeting with honorable first lady of Pakistan, Begum Samina Arif Alvi and other panelists.

POSITIVITY RATE BY MAJOR CITIES/DISTRICTS

Last 24 hrs

Peshawar	1,748		26.0%
Muzaffarabad	256		23.8%
Lahore	7,154		18.8%
Swat	434		17.7%
Faisalabad	946		16.7%
Bahawalpur	443		16.3%
Rawalpindi	1,681		14.2%
Gilgit	167		13.2%
Abbotabad	304		11.2%
Mirpur	208		10.6%
Gujranwala	664		10.4%
Multan	1,304		8.8%
Islamabad	8,711		7.7%
Quetta	924		7.6%
Karachi	3,655		6.0%
Hyderabad	648		<mark>4.9%</mark>

Tests Positive last 24hrs

SUMMARY TABLE BY PROVINCE

■ Tests Conducted last 24hrs

On 8th April 2021, WHO Country Representative Pakistan Dr Palitha Mahipala participated in a Webinar to commemorate the World Health Day. The webinar was moderated by Chief Executive Officer, Greenstar Social Marketing Dr Syed Azizur Rab. The Honourable First Lady of Pakistan, Begum Samina Alvi was the Chief Guest. Panellists to the webinar were: Technical Director, Sehat Sahulat Programme, Dr. Muhammed Arshad and Board Chairperson, Greenstar Social Marketing, Dr Rehana Ahmed. During the discussion, Dr Palitha informed the meeting that World Health Day 2021 is being commemorated under the theme "Building a fairer, healthier world." Dr Palitha highlighted examples of inequities in health care system which included access to COVID-19 test kits, PPEs and now vaccines for low income countries. He also talked about inequity in deployment of human resources in urban as compared to rural. He suggested that there is need to address the social and economic determinants of health across sectors, accelerating progress towards UHC and protecting individuals from financial hardships in accessing health care. He finally called upon the Government of Pakistan, development partners, civil society, communities, and other stakeholders to intensify efforts to achieve UHC, and to invest in health, to tackle inequities and build a fairer, healthier world.

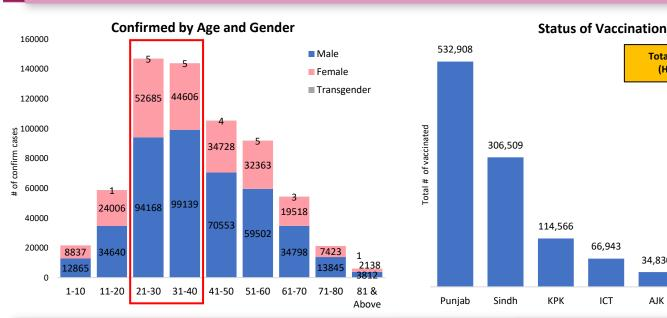
		Hospita	alized		Home or elsewhere Isolation		
Districts	Stable	On low flow oxygen	On High flow oxygen	On Vent			
Muzaffarabad	06	11	11	01	451		
Quetta	00	00 14		00	441		
Gilgit	00	03	00	00	40		
Islamabad	09	298	153	62	12,332		
Abbottabad	00	68	07	00	372		
Peshawar	00	53	523	47	3,183		
Swat	00	85	66	03	621		
Bahawalpur	00	03	07	15	624		
Faisalabad	07	02	267	08	1,549		
Gujranwala	00	00	35	22	699		
Gujrat	00	98	30	00	431		
Lahore	414	102	346	215	2,432		
Multan	08	115	16	44	886		
Rawalpindi	37	87	220	19	1,887		
Hyderabad	00	13	07	00	503		
Karachi	27	66	159	35	5,267		

		Lab Sta	tus			Hospi	talized	e on	l red	Total Deaths		
Provinces	Te	ested	Po	sitive		Оху	/gen	0.5	Home solation Total ecovered		De	
	Last 24hrs	Total (PCR+RA)	Last 24hrs	Total Stable		On low flow	On High flow	On Vent.	OSI H	Total Recovered	Tota	
AJK	1,160	155,834	196	14,069	17	22	52	01	1,948	11,638	391	
Balochistan	1,257	215,252	98	20,097	00	00	14	00	575	19,295	213	
GB	467	101,107	27 5,097		00	05	01	00	76	4,912	103	
Islamabad	8,711	1,362,194	674	64,173	09	298	153	62	12,332	50,722	597	
КР	8,090	1,421,286	1,248	96,128	00	534	800	64	10,218	81,959	2,553	
Punjab	25,871	4,013,899	2,711	243,295	608	520	954	347	34,074	199,941	6,851	
Sindh	9,392	3,370,253	358	267,970	37	83	171	35	5,801	257,322	4,521	

SARI/ILI Surveillance Summary, Week-13, 2021 (245 Sentinel Sites)

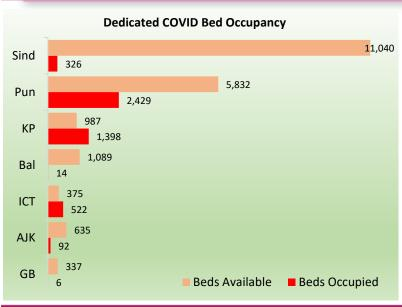
		SAF	RI Cas	es			IL	I Case	≘s		Co	ing		Sentinel Sites			Bed Occupancy											
		W	/eek-13					Week-1	3					Week-13			Week-13											
Province	SARI Tested Report ed		Report	Report	Report	Report	eport		eport		Lab Positiv		ILI Reporte d	Tested		Lab Positive		Contact Identified	Contact Lab Tested		Contact Lab Positive		Total Sentinel Sites	Sites Reported		Total Allocated Beds	Occupied Beds	
		No	96	No	96		No	96	No	No %		No	96	No	96		No	96		No	%							
Islamabad	412	412	100.0	119	28.9	312	100	32.1	5	5.0	1230	856	69.6	257	30.1	7	7	100.0	874	549	62.8							
Punjab	1684	1658	98.4	301	18.1	2948	2380	80.7	176	7.4	2885	2864	99.3	131	4.6	50	50	100.0	4087	1580	38.7							
Sindh	369	363	98.3	26	7.1	1576	811	51.4	41	5.1	1071	835	77.9	48	5.7	65	64	98.5	7520	3332	44.3							
КР	591	591	100.0	278	47.0	5590	5228	93.5	1356	25.9	6555	6106	93.1	896	14.7	30	30	100.0	1690	873	51.7							
Balochistan	343	327	95.3	32	9.8	3016	842	27.9	17	2.1	850	842	99.1	6	0.7	84	74	88.1	2836	50	1.7							
AJK	680	680	100.0	218	32.1	374	374	100.0	41	10.9	966	966	100.0	62	6.4	9	9	100.0	588	352	59.9							
Total	4079	4031	98.8	974	24.1	13816	9735	70.4	1636	16.8	13557	12469	91.9	1400	11.2	245	234	95.5	17595	6736	38.2							

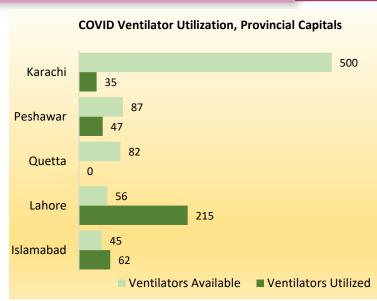
COVID-19 Cases by Age & Gender and Vaccination Status



Total Vaccinated: 1,094,628 (HCW & 60+ Citizens) 34,830 19,562 19,310 AIK GB Balochistan

Health System Capacity





Contact Details

Dr Palitha Mahipala

WHO Representative Islamabad – Pakistan Tel: +92 51 9255183 Email: mahipalap@who.int Dr Michael Lukwiya Incident Manager WHO Country Office Islamabad - Pakistan Tel: +92 51 9255184 Email: lukwiyam@who.int