SITUATION REPORT

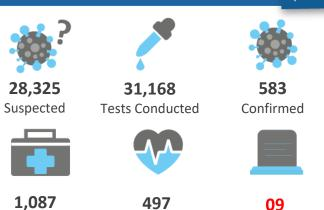
OVID-19 PAKISTAN



Daily COVID-19 Pakistan Updates

(Last 24hrs)

Deaths



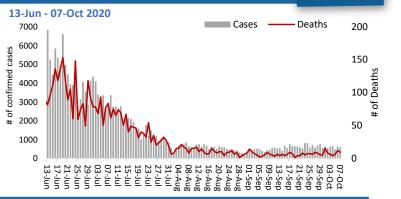
Current Critical

Executive Summary

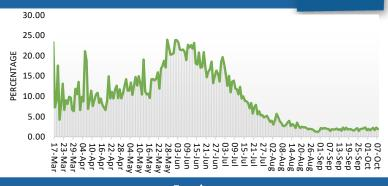
Recovered

Pakistan reported **583** new cases of COVID-19 on **07 October 2020**. The total number of cases notified since the beginning of the outbreak is **316,934** with **6,554** deaths **(CFR: 2.07%)**. Out of the total **8,015** currently active cases, **744** cases are hospitalized, out of which **497 (66.80%)** are in critical condition. **7,271** COVID-19 positive cases are at designated isolation facilities or inhome isolation. A total of **302,375 (95.40%)** have recovered and discharged.

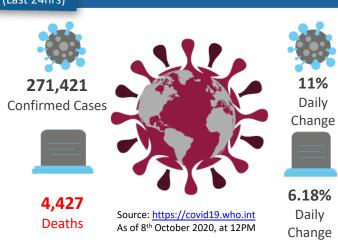
Daily Incidence/Mortality



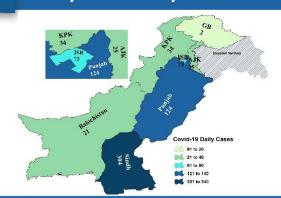
Daily COVID-19 Positivity Rate



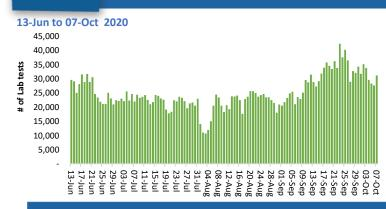
(Last 24hrs) Daily COVID-19 Global Updates



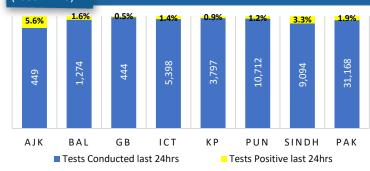
Daily Incidence by Province



Daily Lab Test conducted



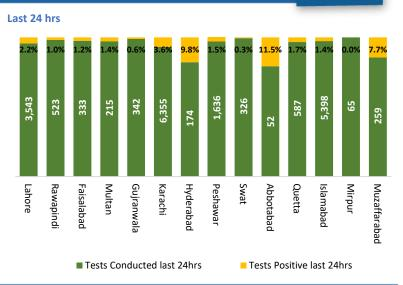
COVID-19 Positivity rates by Province





Dr Asfandyar Sherani, RMNCAH Technical Officer, WHO sub Office Balochistan facilitating discussion in the meeting.

Positivity rates by Major Cities / Districts



Meetings & Coordination

On 6th October 2020, WHO sub-office Balochistan in collaboration with Provincial Health Department Balochistan, conducted a one-day training on the use of mobile application for "Maternal and Perinatal Death Surveillance and Response (MPDSR)" by District Headquarter Teaching Hospital, District Kech and Turbat. The training was followed by the review of maternal deaths from January to June 2020.

The training and review meeting were attended by the Gynecology / Obstetric, Hospital administration and District Health Management team. The purpose of the review meeting and training was to institutionalize the use of mobile application for data collection and relay through MPDSR to the provincial and national level.

Summary Table by Major Cities/districts

		Home or				
Districts	Stable	On low flow oxygen	On High flow oxygen	On Vent.	elsewhere Isolation	
Lahore	12	11	11 31		176	
Rawalpindi	14	24	15	07	03	
Faisalabad	00	3	11	03	07	
Multan	02	0	00	07	28	
Gujranwala	01	0	27	00	156	
Karachi	23	65	92	21	1,865	
Hyderabad	06	4	4 06		103	
Peshawar	00	3	16	04	156	
Swat	00	0	00	00	26	
Abbottabad	01	7	00	00	20	
Quetta	07	3	00	00	45	
Islamabad	09	21	13	16	557	

Summary Table by Province

Provinces	Lab Status		Hospitalized				Home or		
	Tested	Positive	Stable	On low flow Oxygen	On High flow Oxygen	On Vent.	elsewhere Isolation	Recovered	Deaths
AJK	50,226	2,937	18	06	03	00	380	2,453	77
Balochistan	109,296	15,460	07	03	00	00	222	15,082	146
GB	35,854	3,886	39	13	02	01	210	3,532	89
Islamabad	393,837	17,009	09	21	13	16	557	16,206	187
KP	394,939	38,175	04	13	19	05	458	36,413	1,263
Punjab	1,341,907	100,272	85	69	91	33	1,241	96,506	2,247
Sindh	1,435,330	139,195	85	70	98	21	4,203	132,183	2,535
Total	3,761,389	316,934	247	195	226	76	7,271	302,375	6,544

Source: Ministry of national health Services, regulations and coordination, National emergency operation center

ail: mahipalap@who.int