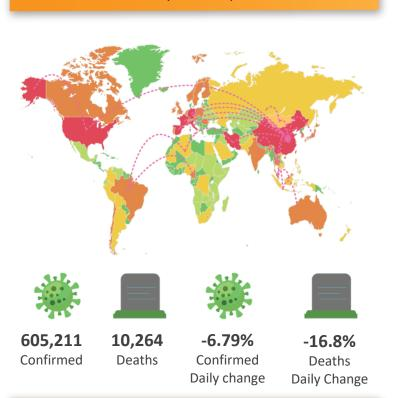
# **Pakistan**


# **COVID-19 SITUATION REPORT**



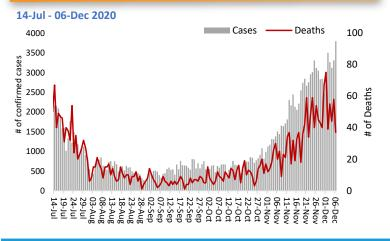
## **GLOBAL UPDATES** (Last 24hr)



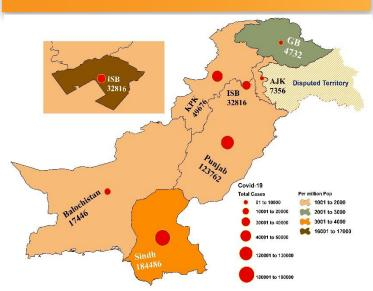
## **PAKISTAN UPDATES** (Last 24hr)



### **INCIDENCE & DEATHS BY DATE**

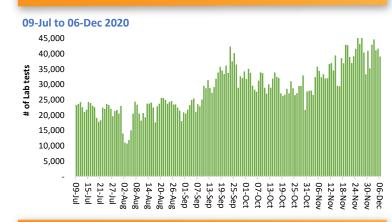


#### **TOTAL CASES & CASES PER MILLION POP.**

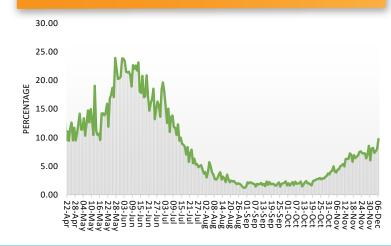


Pakistan reported **3,795** new cases of COVID-19 on **06 December 2020**. The total number of cases notified since the beginning of the outbreak is **420,294** with **8,398** deaths **(CFR: 2.00%).** Out of the total **55,354** currently active cases **3,094** cases are hospitalized.

#### LAB TEST CONDUCTED BY DATE



## **POSITIVITY RATE BY DATE**









#### **MEETINGS & COORDINATION**

Today, 7th December 2020, WHO country representative Pakistan Dr Palitha Mahipala participated in the inaugural session of the Resource Mobilization Workshop at Margalla Hotel Islamabad.

The objective of the workshop was to appreciation resource mobilization works and how WHO is funded, to get a better sense of what donors are looking for and the key elements required to build and sustain relationships for longer-term, multi-year donor funding. The importance of impact and outcome-related reporting to donors was also highlighted during the workshop.

In his inaugural speech the WR said that Communications and Resource Mobilization should go hand in hand to make the activities visible. He highlighted that WHO enjoys good credibility with the development partners and because of this they always come forward to support WHO's work.

## **POSITIVITY RATE BY MAJOR CITIES/DISTRICTS**

Last 24 hrs			
Karachi	7,789		21.3%
Abbotabad	252		17.9%
Peshawar	1,705		16.7%
Hyderabad	707		14.0%
Rawapindi	1,869		12.1%
Gilgit	55		9.1%
Lahore	3,461		9.7%
Islamabad	4,901		8.2%
Quetta	156		7.1%
Faisalabad	492		5.3%
Gujranwala	181		1.7%
Swat	1,134		0.8%
Multan	1,134		0.8%
■ Tests Conducted last 24hrs		■ Tests Positive last 24hrs	

### **SUMMARY TABLE (MAJOR CITIES/DISTRICTS)**

		Home or				
Districts	Stable	On low flow oxygen	On High flow oxygen	On Vent	elsewhere Isolation	
Lahore	253	55	76	91	168	
Rawalpindi	56	59	72	19	03	
Faisalabad	03	06	46	03	07	
Multan	07	103	17 45		28	
Gujranwala	00	00	03	00	156	
Karachi	88	164	471	82	17,667	
Hyderabad	04	28	18 00		1,677	
Peshawar	00	43	261	43	1,062	
Swat	00	03	20	00	53	
Abbottabad	00	51	05	00	423	
Quetta	00	01	07	00	314	
Islamabad	11	154	133	39	5,742	
Gilgit	00	05	00	00	26	

#### **SUMMARY TABLE BY PROVINCE**

	Lab Status			Hospitalized			e on	red	S		
Provinces	Tested		Pos	Positive		Oxygen		0.5	Home	×e	Deaths
	Last 24hrs	Total	Last 24hrs	Total	Stable	On low flow	On High flow	On Vent.	Home Isolation	Recovered	De
AJK	654	87,689	78	7,356	18	18	40	01	1,400	5,698	181
Balochistan	162	114,977	26	17,466	00	01	07	00	553	16,736	169
GB	450	55,262	13	4,732	00	10	03	00	139	4,482	98
Islamabad	4,901	702,970	402	32,816	11	133	133	39	5,742	26,396	341
KP	2,757	474,624	456	49,676	00	373	373	47	3,368	44,253	1,413
Punjab	13,120	1,983,360	807	123,762	422	240	240	184	20,045	99,396	3,177
Sindh	12,720	2,064,077	2,013	184,486	104	4,965	495	82	21,013	159,581	3,019

#### **Contact Details**

Dr Palitha Mahipala

WHO Representative
WHO Country Office
Islamabad – Pakistan
Tel: +92 51 9255183
Email: mahipalap@who.ii

#### **Dr Michael Lukwiya**

Incident Manager WHO Country Office Islamabad - Pakistan Tel: +92 51 9255184 Email: Iukwiyam@who.in