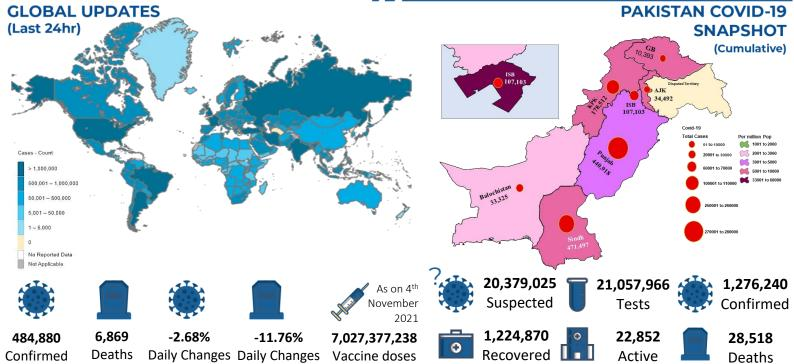
Saturday, 6th November 2021 (1 Year & 254 Days)



Pakistan

PAKISTAN COVID-19 SITUATION REPORT





(LAST 24hr)



43,469 Suspected



46,918 **Tests**



567 **Confirmed**



445 **Recovered**



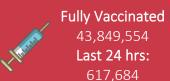
1,236 Critical



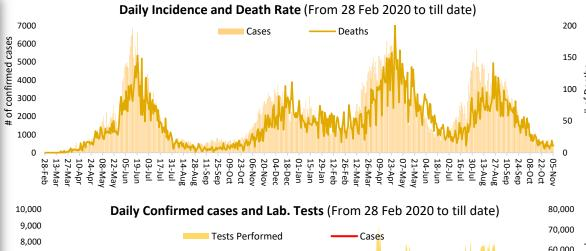
11 Deaths

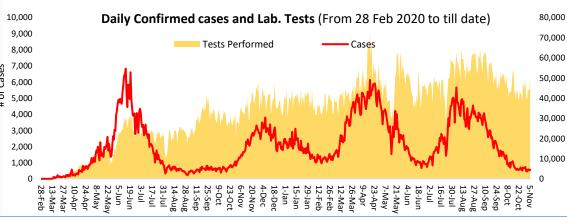
PAKISTAN VACCINE STATS













On 4th November 2021, WHO Country Representative Pakistan Dr Palitha Mahipala held a meeting with the Director General Health Services (DGHS) Khyber Pakhtunkhawa (KP), Dr Niaz Mohammad at DGHS Office, Peshawar. The purpose of the meeting was to discuss the current situation of dengue and response in KP. The meetings was attended by the Director Public Health, Dr Nek Dad Khan Afridi, Additional Director General Health Dr Ikram Ullah Khan, Program Manager Malaria Control, Dr Rehman Afridi, and Program Manager IDSR, Dr Bilal Behrawar.

In his remarks, Dr Palitha appreciated the efforts of the Government of KP. He donated Rapid Diagnostic Testing kits; Thermal foggers; Cardiac Monitors; Pulse oximeters and IEC material for the Dengue awareness campaign to the high-risk district Peshawar. The DGHS, Dr Niaz appreciated WHO Pakistan for the support to the Government of KP.

Positivity Rate by Major Cities/Districts

Districts	Daily Trend	Test Conducted (Last 24hrs)	Positive Cases (Last 24hrs)	Positivity Rate (%)	
Abbottabad	man when we will be a second	1333	0	0.0%	
Swat	- Market Market	471	3	0.6%	
Peshawar	May man of the same	1346	33	2.5%	
Faisalabad	- war war following the war down	945	4	0.4%	
Gujranawala		509	0	0.0%	
Gujrat		51	1	2.0%	
Lahore		4041	54	1.3%	
Multan		820	10	1.2%	
Rawalpindi	delledelle	1912	11	0.6%	
Islamabad	- Andrew Marketon	3621	40	1.1%	
Karachi	mander approximation and the second	3373	60	1.8%	
Hyderabad	who have many how we work were	1783	66	3.7%	
Mirpur	1/6/14 MANAGEMENT OF THE PARTY	28	0	0.0%	
Muzaffarabad	4 Hot - Marie and white was higher and a	43	0	0.0%	

Summary Table by Province

Summary Table (Major Cities /Districts)

		Home or			
Districts	Stable	On low flow oxygen	On High flow oxygen	On Vent	elsewhere Isolation
Mirpur	01	00	00	00	14
Muzaffarabad	00	00	03	00	04
Quetta	00	00	02	00	71
Gilgit	00	06	00	00	00
Islamabad	00	30	34	11	233
Abbottabad	00	02	04	00	41
Peshawar	00	15	78	20	309
Swat	00	00	11	00	10
Bahawalpur	00	06	06	04	33
Faisalabad	00	05	54	06	2,512
Gujranwala	00	02	02	02	00
Lahore	08	28	131	47	2,432
Multan	00	55	04	17	1,029
Rawalpindi	41	07	24	04	160
Hyderabad	00	03	04	01	1,733
Karachi	03	82	79	11	7,570

Provinces	Lab Status			Hospitalized				i in	ed	Deaths	
	Tested		Pos	Positive		Oxygen			ome latio	Total	Dea
	Last 24hrs	Total (PCR+RA)	Last 24hrs	Total	Stable	On low flow	On High flow	On Vent.	Home Isolation	Tc	Total
AJK	151	316,651	01	34,492	02	00	05	00	43	33,701	741
Balochistan	607	460,913	18	33,325	00	00	02	00	121	32,845	357
GB	394	205,269	01	10,393	00	06	00	00	25	10,176	186
Islamabad	3,621	2,167,567	40	107,103	00	30	34	11	233	105,851	944
KP	10,168	3,345,293	85	178,512	00	69	213	20	1,180	171,265	5,765
Punjab	17,828	8,015,742	130	440,918	17	197	348	103	7139	420,171	12,943
Sindh	14,149	6,546,531	292	471,497	27	89	97	12	12829	450,861	7,582

Contact Details Dr Palitha Mahipala WHO Representative WHO Country Office Islamabad – Pakistan Tel: +92 51 9255183 Email: mahipalap@who.int

Tel: +92 51 9255184 Email: lukwiyam@who.int