# SITUATION REPORT

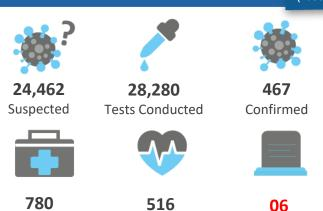
# COVID-19 PAKISTAN



#### **Daily COVID-19 Pakistan Updates**

(Last 24hrs)

**Deaths** 



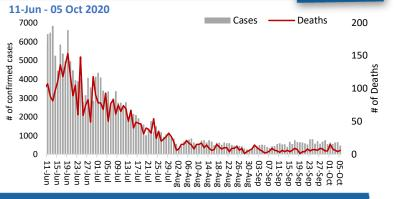
**Current Critical** 

#### **Executive Summary**

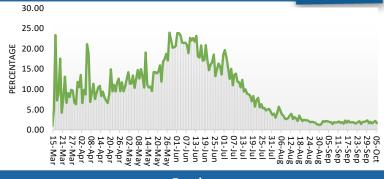
Recovered

Pakistan reported **467** new cases of COVID-19 on **05 October 2020**. The total number of cases notified since the beginning of the outbreak is **315,727** with **6,523** deaths **(CFR: 2.07%)**. Out of the total **8,588** currently active cases, **793** cases are hospitalized, out of which **516 (65.07%)** are in critical condition. **7,795** COVID-19 positive cases are at designated isolation facilities or inhome isolation. A total of **300,616 (95.21%)** have recovered and discharged.


# **Daily Incidence/Mortality**



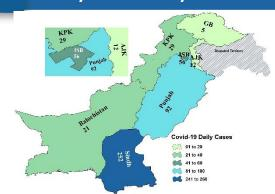
# **Daily COVID-19 Positivity Rate**



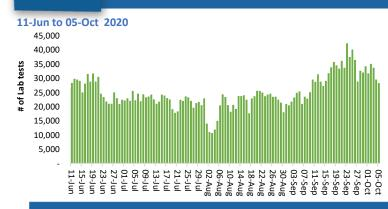
# (Last 24hrs) Daily COVID-19 Global Updates



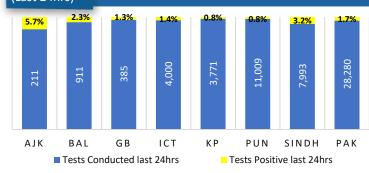
#### **Daily Incidence by Province**



#### **Daily Lab Test conducted**



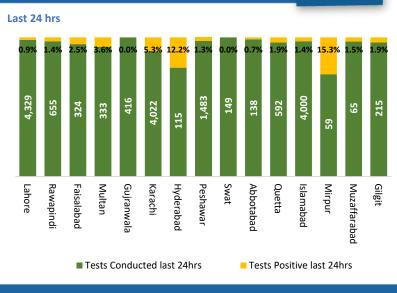
# **COVID-19 Positivity rates by Province**





Dr Palitha Mahipala, WHO Country Representative Pakistan during the virtual meeting with development partners

# Positivity rates by Major Cities / Districts



#### **Meetings & Coordination**

Today, 6<sup>th</sup> October 2020, WHO Country Representative, Pakistan Dr Palitha Mahipala briefed the development partners on the current COVID-19 situation in the Global and in the country and response by the government of Pakistan. this virtual meeting was organized by World Bank with all development partners.

The Key areas discussed included use of mask, social distancing. Increase in positivity rate in Balochistan and WHOs support to increasing laboratory capacity in Balochistan.

Dr. Palitha urged partners to continue supporting the government of Pakistan to respond to COVID-19 outbreak in the country.

#### **Summary Table by Major Cities/districts**

		Homo or				
Districts	Stable	On low flow oxygen	On High flow oxygen	On Vent.	Home or elsewhere Isolation	
Lahore	23	11	27	15	176	
Rawalpindi	07	23	14	08	03	
Faisalabad	02	05	14	01	07	
Multan	02	00	00	06	28	
Gujranwala	01	00	27	00	156	
Karachi	22	57	87	33	1,861	
Hyderabad	06	04	06	-	104	
Peshawar	00	03	21	03	139	
Swat	00	00	00	00	25	
Abbottabad	02	07	00	00	47	
Quetta	08	09	01	00	180	
Islamabad	15	34	07	15	477	

# **Summary Table by Province**

Provinces	Lab Status		Hospitalized				Home or		
	Tested	Positive	Stable	On low flow Oxygen	On High flow Oxygen	On Vent.	elsewhere Isolation	Recovered	Deaths
AJK	49,152	2,874	20	04	05	00	338	2,431	76
Balochistan	107,122	15,420	08	09	01	00	442	14,814	146
GB	34,960	3,857	37	11	05	02	230	3,483	89
Islamabad	385,460	16,845	15	34	07	15	477	16,113	184
KP	388,302	38,105	07	13	26	04	502	36,291	1,262
Punjab	1,321,129	100,033	97	76	84	32	1,479	96,022	2,243
Sindh	1,416,482	138,593	93	62	93	33	4,327	131,462	2,523
Total	3,702,607	315,727	277	209	221	86	7,795	300,616	6,523

Source: Ministry of national health Services, regulations and coordination, National emergency operation center