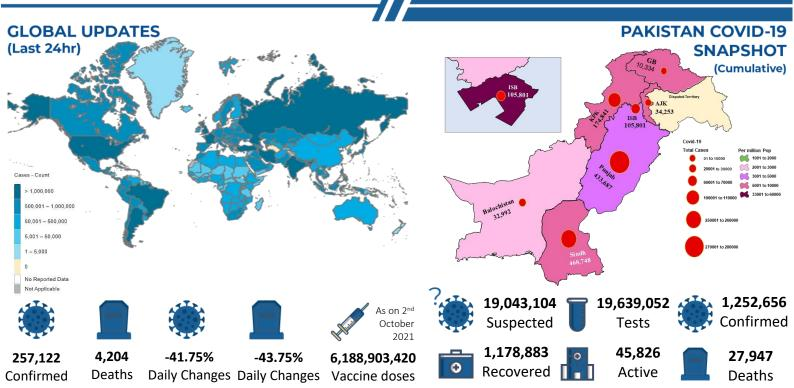
Tuesday, 5th October 2021 (1 Year & 222 Days)



Pakistan

PAKISTAN COVID-19 SITUATION REPORT





(LAST 24hr)



49,030 Suspected



48,907 **Tests**



1,308 Confirmed



1,634 **Recovered**



3,110 Critical



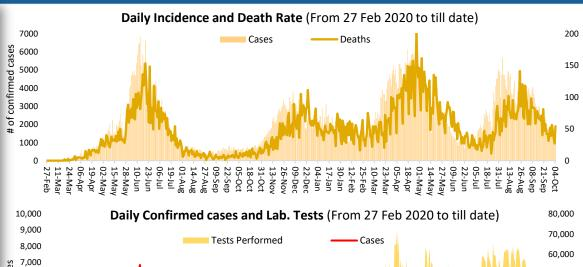
54 **Deaths**

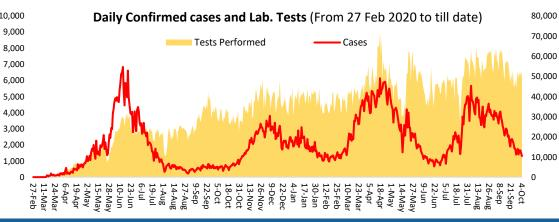
PAKISTAN VACCINE STATS

First Dose 61,538,995 Last 24 hrs: 583,177



Total Doses
Administrated
86,630,655
Last 24 hrs:
1,204,091





Meetings & Coordination





On 28th September 2021, WHO Country Representative Pakistan, Dr Palitha Mahipala handed over a fully equipped ambulance, 25 motor bikes, 5 vans and assortment of IT equipment. The vehicles, motorcycles and equipment are for improvement of referral, vaccination and Integrated Disease Surveillance and Response in the districts of Karachi, Tharparkar and Umerkot.

The items were received by Hon Minister for Health and Population Welfare Sindh, Dr. Azra Fazal Pechuho and witnessed by among others; the Parliamentary Secretary for Health Mr. Qasim Soomro, Provincial Secretary Health Dr Kazim Jatoi, Director General Health Services Sindh, Dr Irshad Memon.

Dr Palitha appreciated the leadership of Sindh for the vaccination effort and encouraged them to step up mobilization especially among the high-risk union councils. Dr. Azra Fazal thanked the WR for the donation and pledged to put the items to good use.

Positivity Rate by Major Cities/Districts

Districts	Daily Trend	Test Conducted (Last 24hrs)	Positive Cases (Last 24hrs)	Positivity Rate (%)	
Abbottabad	metal months	466	13	2.8%	
Swat		559	4	0.7%	
Peshawar	Maryonenson	953	79	8.3%	
Faisalabad		1210	27	2.2%	
Gujranawala		75	5	6.7%	
Gujrat		977	4	0.4%	
Lahore		5571	224	4.0%	
Multan	_ where	514	19	3.7%	
Rawalpindi	- who we have the same	1416	25	1.8%	
Islamabad		3945	68	1.7%	
Karachi	- Mary Mary Mary Mary Mary Mary Mary Mary	3060	105	3.4%	
Hyderabad	Why when when we were	1693	165	9.7%	
Mirpur	AM Whater provides a server and	137	5	3.6%	
Muzaffarabad	Marty Patrianer and Mary Mary Mary Standard	32	0	0.0%	

Summary Table (Major Cities /Districts)

		Home or			
Districts	Stable	On low flow oxygen	On High flow oxygen	On Vent	elsewhere Isolation
Mirpur	02	01	05	00	98
Muzaffarabad	00	00	01	00	43
Quetta	00	00	04	00	79
Gilgit	00	04	02	00	61
Islamabad	11	50	101	30	2,076
Abbottabad	00	18	33	00	22
Peshawar	00	58	198	40	529
Swat	00	07	40	04	01
Bahawalpur	00	12	34	12	549
Faisalabad	00	22	212	12	2,512
Gujranwala	00	06	26	05	21
Lahore	33	146	278	149	2,432
Multan	00	79	26	75	1,024
Rawalpindi	05	10	61	16	2,143
Hyderabad	01	20	08	03	1,843
Karachi	24	89	138	24	17,798

Summary Table by Province

Provinces	Lab Status				Hospitalized				i u	ed	Deaths
	Tested Po		sitive		Oxygen			Home Isolation	Total	De	
	Last 24hrs	Total (PCR+RA)	Last 24hrs	Total	Stable	On low flow	On High flow	On Vent.	Hc Isol	Total Recover	Total
AJK	636	305,932	19	34,253	05	03	10	00	450	33,047	738
Balochistan	1,120	441,647	11	32,992	01	00	04	00	156	32,482	349
GB	518	191,726	2	10,334	00	05	03	00	138	10,002	186
Islamabad	3,945	2,056,836	68	105,801	11	50	101	30	2,076	102,604	929
KP	9,016	3,034,926	170	174,841	00	217	493	46	3,536	164,956	5,593
Punjab	18,162	7,477,337	401	433,687	82	509	995	318	13,786	405,287	12,710
Sindh	15,510	6,130,648	637	460,748	48	123	176	27	22,427	430,505	7,442

Contact Details Dr Palitha Mahipala WHO Representative WHO Country Office Islamabad – Pakistan Tel: +92 51 9255183

Email: mahipalap@who.int

Islamabad - Pakistan Tel: +92 51 9255184 Email: lukwiyam@who.int