SITUATION REPORT

OVID-19 PAKISTAN



Daily COVID-19 Pakistan Updates

(Last 24hrs)



868

Recovered





Current Critical



Confirmed

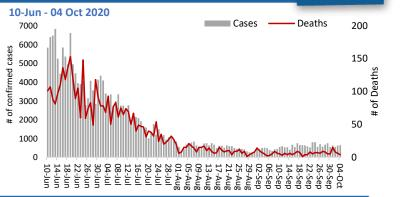


04 **Deaths**

Executive Summary

Pakistan reported 644 new cases of COVID-19 on 04 October 2020. The total number of cases notified since the beginning of the outbreak is 315,260 with 6,517 deaths (CFR: 2.07%). Out of the total 8,914 currently active cases, 761 cases are hospitalized, out of which 508 (66.75%) are in critical condition. 8,153 COVID-19 positive cases are at designated isolation facilities or inhome isolation. A total of 299,836 (95.11%) have recovered and discharged.


Daily Incidence/Mortality



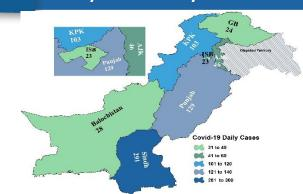
Daily COVID-19 Positivity Rate



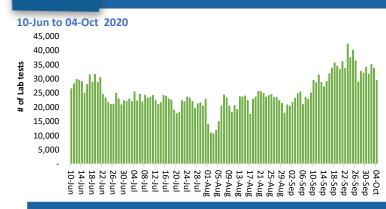
Daily COVID-19 Global Updates



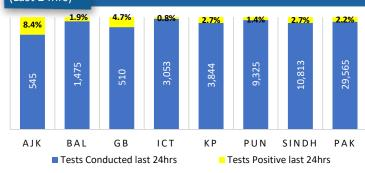
Daily Incidence by Province



Daily Lab Test conducted



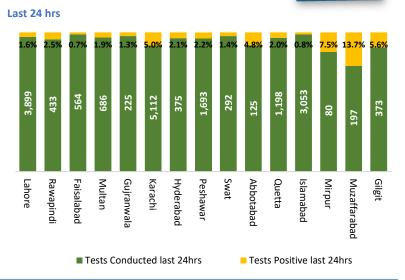
COVID-19 Positivity rates by Province





Group Photo of the Participants in Provincial Microplanning Training on TCV catch-up campaign 2021.

Positivity rates by Major Cities / Districts



Meetings & Coordination

WHO Pakistan in collaboration with Provincial Health Department Punjab, conducted a one-day training of District trainers on microplanning for Typhoid Conjugate Vaccine (TCV) Catch-up Campaign 2021. The training was conducted at Hotel One Multan on 2nd October 2020.

The objective of the training was to build capacity of the District Health Officers, District Vaccination Supervisors and EPI focal persons from district Lodhran, Khanewal, Pakpattan, Sahiwal, Okara, Rahim Yar Khan, Bahawalpur, Bahawalnagar, DG Khan Rajanpur and Muzaffargarh on TCV microplanning for the catch-up campaign. Training methodology included group work on the microplanning tools. The participants later developed plans for conducting similar trainings at the district and town level.

Summary Table by Major Cities/districts

		Hama an				
Districts	Stable	On low flow oxygen	On High flow oxygen	On Vent.	Home or elsewhere Isolation	
Lahore	22	11	27	16	176	
Rawalpindi	08	24	14	08	03	
Faisalabad	01	04	15	04	07	
Multan	02	00	00	06	28	
Gujranwala	01	00	27	00	156	
Karachi	15	59	87	35	1,876	
Hyderabad	03	08	04	00	105	
Peshawar	00	02	19	03	165	
Swat	00	00	00	00	59	
Abbottabad	02	05	00	00	50	
Quetta	08	09	00	00	298	
Islamabad	20	23	04	11	481	

Summary Table by Province

Provinces	Lab Status		Hospitalized				Home or		
	Tested	Positive	Stable	On low flow Oxygen	On High flow Oxygen	On Vent.	elsewhere Isolation	Recovered	Deaths
AJK	48,941	2,862	11	05	05	00	334	2,431	76
Balochistan	106,211	15,399	08	09	00	00	601	14,635	146
GB	34,575	3,852	37	11	05	02	253	3,455	89
Islamabad	381,460	16,789	20	23	04	11	481	16,067	183
KP	384,531	38,076	07	12	27	04	565	36,199	1,262
Punjab	1,310,120	99,941	83	70	90	36	1,410	96,012	2,240
Sindh	1,408,489	138,341	80	68	91	35	4,509	131,037	2,521
Total	3,674,327	315,260	246	198	222	88	8,153	299,836	6,517

Source: Ministry of national health Services, regulations and coordination, National emergency operation center

ail: mahipalap@who.int