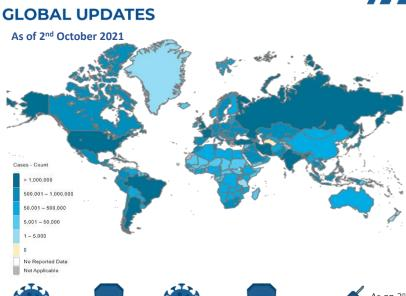
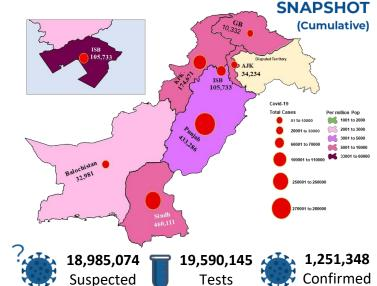
Monday, 4th October 2021 (1 Year & 221 Days)



Pakistan

PAKISTAN CVID-19 SITUATION REPORT





5,812

Deaths



-25.52%



-32.36%



6,187,643,539

Vaccine doses



1,177,249 Recovered



46,206 Active



PAKISTAN COVID-19

27,893 Deaths

PAKISTAN SNAPSHOT

354,168

Confirmed

(LAST 24hr)



Daily Changes Daily Changes

50,689 Suspected



52,415 **Tests**



Confirmed



1,760 Recovered



3.407 **Critical**



Deaths

20,000

10,000

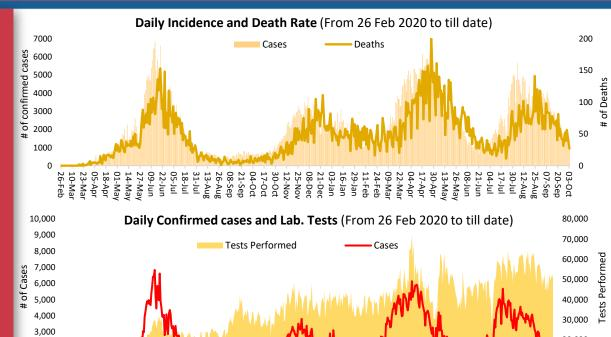
PAKISTAN VACCINE STATS

As of 2nd October 2021









24-Feb 111-Feb 29-Jan 16-Jan 3-Jan 21-Dec 8-Dec 25-Nov 12-Nov 12-Nov 17-Oct 17-Oct 4-Oct 17-Sep 8-Sep 26-Aug 13-Aug

2,000

1,000



On 27th September 2021, WHO Country Representative Pakistan, Dr Palitha Mahipala visited the Jinnah International airport Karachi. The WR was accompanied by the Director Health Karachi Dr Akram Sultan and staff from the WHO suboffice Karachi. The WR was received by the Deputy Airport Manager Mr Nouman Khan. The purpose of the visit was to promote the "Wear a Mask Protect Pakistan" Campaign at the airport.

The WR advised the airport staff, passengers, and their kin to ensure adherence to public health measures: wearing mask, hand hygiene and physical distance. The WR and the team distributed masks and IEC material among the airport staff, passengers, and their kin. The Deputy airport Manager appreciated WHO support and pledged to ensure implementation of public health measures at the airport.

Positivity Rate by Major Cities/Districts

Abbottabad Swat Peshawar Faisalabad		150 1045 1188	5 7 88	3.3% 0.7%
Peshawar Faisalabad	***	1188	-	0.7%
Faisalabad			88	
	~~~~		00	7.4%
Cuincanusta		539	15	2.8%
Gujernawala 👡		1239	8	0.6%
Gujrat		65	1	1.5%
Lahore	~~	7566	257	3.4%
Multan	~~~~	670	17	2.5%
Rawalpindi ~	~~~	1334	35	2.6%
Islamabad	\\\\\\\\\\\\\\\\\\\\\\\\\\\\\\\\\\\\\\	3636	69	1.9%
Karachi	\ \	3532	222	6.3%
Hyderabad /		1879	184	9.8%
Mirpur ~	~~~~~~~~~~~~~~~~~~~~~~~~~~~~~~~~~~~~~~	54	4	7.4%
Muzaffarabad /	~~~~	48	1	2.1%
Gilgit	~~~~	68	0	0.0%
Skardu	~	31	1	3.2%

#### **Summary Table (Major Cities /Districts)**

		Home or				
Districts	Stable	On low flow oxygen	On High flow oxygen	On Vent	elsewhere Isolation	
Mirpur	04	00	05	00	113	
Muzaffarabad	00	01	01	00	47	
Quetta	00	00	02	00	86	
Gilgit	00	07	02	00	58	
Islamabad	01	59	102	27	2,083	
Abbottabad	00	19	33	00	11	
Peshawar	00	68	291	40	524	
Swat	00	14	51	04	00	
Bahawalpur	00	16	34	13	549	
Faisalabad	00	22	218	14	2,512	
Gujranwala	00	06	26	05	21	
Lahore	45	146	277	150	2,432	
Multan	00	95	28	76	1,024	
Rawalpindi	04	11	70	15	2,143	
Hyderabad	01	20	08	03	1,767	
Karachi	25	91	148	28	17,701	

#### **Summary Table by Province**

	Lab Status				Hospitalized				e on	ed	Deaths
Provinces	Tested		Pos	Positive		Oxygen			Home	Total	
	Last 24hrs	Total (PCR+RA)	Last 24hrs	Total	Stable	On low flow	On High flow	On Vent.	Home Isolation	Total Recovered	Total
AJK	511	305,296	18	34,234	11	03	11	00	501	32,970	738
Balochistan	1,545	440,527	25	32,981	01	00	2	00	175	32,454	349
GB	244	191,208	1	10,332	00	08	3	00	149	9,986	186
Islamabad	3,636	2,052,891	69	105,733	01	59	102	27	2,083	102,533	928
KP	10,243	3,025,910	181	174,671	00	273	628	45	3,380	164,765	5,580
Punjab	19,699	7,459,175	477	433,286	93	565	1,025	320	14,045	404,553	12,685
Sindh	16,537	6,115,138	719	460,111	53	124	181	31	22,307	429,988	7,427

# Contact Details Dr Palitha Mahipala WHO Representative WHO Country Office Islamabad – Pakistan Tel: +92 51 9255183

Email: mahipalap@who.int