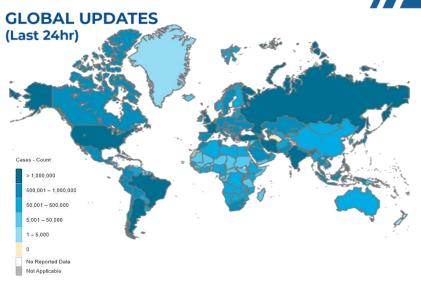
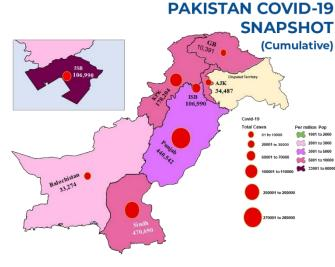
Wednesday, 3rd November 2021 (1 Year & 251 Days)



Pakistan

PAKISTAN CVID-19 SITUATION REPORT





















347,703 Confirmed



15.60% 26.87% Daily Changes Daily Changes

6,893,866,617 Vaccine doses

1,223,531 Recovered |







PAKISTAN SNAPSHOT

(LAST 24hr)



44.192 Suspected

7000

6000

3000

1000

2000

confirmed cases 5000 4000



Tests Confirmed



544 Recovered

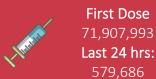


1.313 **Critical**



Deaths

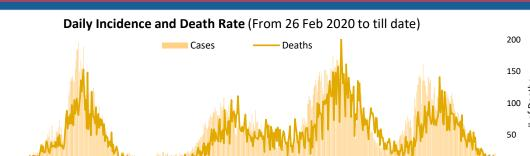
PAKISTAN VACCINE STATS

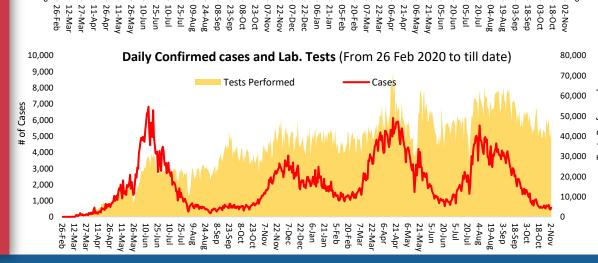






Total Doses Administrated 106,984,156







On 2nd November 2021, WHO Country Representative Pakistan, Dr Palitha Mahipala chaired a consultative meeting on the Primary Health Care (PHC) oriented Model of care at Ramada Hotel, Islamabad. The PHC oriented model of care will be piloted in ICT and District Charsada in phase 1. The meeting was attended by the District Health Officer ICT, Dr Zaeem Zia, Focal person from District Health Office, Charsada Dr Jalal ud Din and Technical Officers from WHO Pakistan.

In his remarks, Dr Palitha welcomed the input from the District Health Offices and noted that upon successful implementation, the Universal Health Coverage Benefit Package (UHC-BP) project would be rolled to other districts through WHO support. The district representatives pledged their commitment to ensure successful implementation of the PHC oriented model of care project.

Positivity Rate by Major Cities/Districts

Districts	Daily Trend	Test Conducted (Last 24hrs)	Positive Cases (Last 24hrs)	Positivity Rate (%)	
Abbottabad	mark	599	0	0.0%	
Swat	- Mary Mary	802	2	0.2%	
Peshawar	Mary Mary Mary Mary Mary Mary Mary Mary	1038	33	3.2%	
Faisalabad	palifika	638	15	2.4%	
Gujranawala	bilala	568	1	0.2%	
Gujrat	andronal landant	23	0	0.0%	
Lahore		3467	82	2.4%	
Multan	_s/husan-salahau	1296	8	0.6%	
Rawalpindi		1770	32	1.8%	
Islamabad	- Andrew Market	3354	45	1.3%	
Karachi	- where the man was a second	4017	72	1.8%	
Hyderabad	elle har de grande de la company de la compa	728	24	3.3%	
Mirpur	1/h/14/4/hadenhamalunguman	29	1	3.4%	
Muzaffarabad	APRILIPANIA MALLEL CARPENTANIA MANAGEMENTAL	37	0	0.0%	

Summary Table (Major Cities /Districts)

		Home or			
Districts	Stable	On low flow oxygen	On High flow oxygen	On Vent	elsewhere Isolation
Mirpur	02	00	01	00	14
Muzaffarabad	00	00	03	00	08
Quetta	00	00	02	00	63
Gilgit	00	07	00	00	07
Islamabad	00	31	40	09	223
Abbottabad	00	02	05	00	40
Peshawar	00	18	75	19	272
Swat	00	00	20	01	03
Bahawalpur	00	04	07	03	33
Faisalabad	00	12	59	06	2,512
Gujranwala	00	01	02	03	00
Lahore	04	34	147	54	2,432
Multan	00	62	06	20	1,029
Rawalpindi	50	11	25	02	160
Hyderabad	00	03	02	01	1,718
Karachi	04	84	77	12	7,570

Summary Table by Province

	Lab Status				Hospitalized				i in	ed	Deaths
Provinces	Tested Po		Pos	sitive		Oxygen			ome lation	Total covered	Dea
	Last 24hrs	Total (PCR+RA)	Last 24hrs	Total	Stable	On low flow	On High flow	On Vent.	Hor	Tc	Total
AJK	168	316,081	06	34,487	02	00	06	00	48	33,690	741
Balochistan	361	459,135	07	33,274	00	01	02	00	104	32,811	356
GB	244	204,013	01	10,391	00	07	00	00	34	10,164	186
Islamabad	3,354	2,157,585	45	106,990	00	31	40	09	223	105,747	940
KP	9,128	3,315,363	69	178,204	00	61	211	20	1,185	170,973	5,754
Punjab	15,664	7,965,877	164	440,542	18	222	382	122	6,917	419,952	12,929
Sindh	14,995	6,504,947	269	470,690	28	97	89	13	12,698	450,194	7,571

Contact Details Dr Palitha Mahipala WHO Representative WHO Country Office Islamabad – Pakistan Tel: +92 51 9255183