
SITUATION REPORT

COVID-19 PAKISTAN



Daily COVID-19 Pakistan Updates

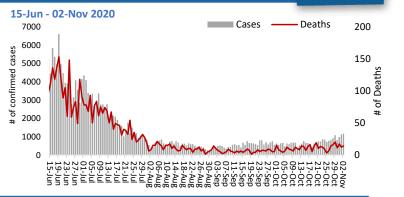
(Last 24hrs)



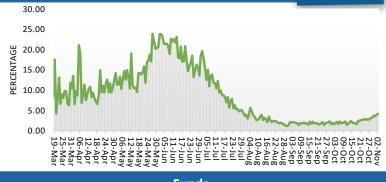
Executive Summary

Pakistan reported **1,167** new cases of COVID-19 on **02 November 2020**. The total number of cases notified since the beginning of the outbreak is **336,260** with **6,849** deaths **(CFR: 2.04%)**. Out of the total **13,965** currently active cases, **911** cases are hospitalized, out of which **728 (79.91%)** are in critical condition. **13,054** COVID-19 positive cases are at designated isolation facilities or inhome isolation. A total of **315,446 (93.81%)** have recovered and discharged.


Daily Incidence/Mortality



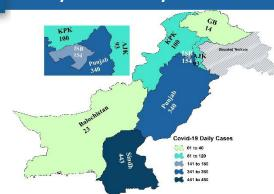
Daily COVID-19 Positivity Rate



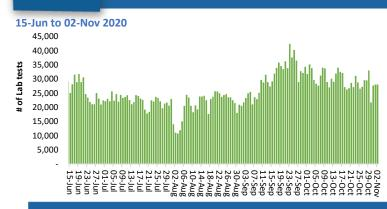
Daily COVID-19 Global Updates



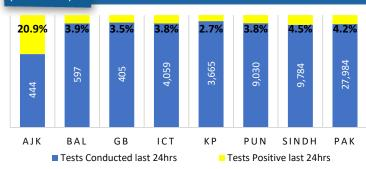
Daily Incidence by Province



Daily Lab Test conducted



(Last 24hrs) COVID-19 Positivity rates by Province





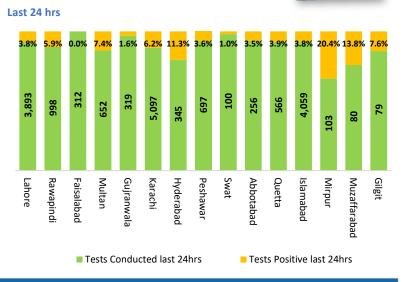






Dr Palitha Mahipala (Centre), WHO Country Representative Pakistan, **Dr Irfan Ahmed (left),** Director Central Health Establishment and **Dr Sara Saeed (right),** Airport Health Officer, at

Positivity rates by Major Cities / Districts



Meetings & Coordination

Today 3rd November 2020, WHO Country Representative Pakistan, Dr Palitha Mahipala accompanied by the WHO Emergency team Pakistan visited Islamabad International Airport to conduct an onsite assessment of passenger screening at the airport. The WHO team was met at the airport by Dr Irfan Tahir Director Central Health Establishment (CHE).

During the visit common areas of intervention were identified for strengthening at the domestic and international terminals. Dr Palitha Mahipala, assured the Director CHE and airport authorities that WHO will continue its support to the government of Pakistan to further strengthening the ongoing efforts by government to prevention importation of COVID-19 at the point of entries. Mr Nadeem Khan Airport Manager thanked the WR for visiting the airport and the guidance for improving public health interventions at the airport.

Summary Table by Major Cities/districts

		Home or				
Districts	Stable	On low flow oxygen	On High flow oxygen	On Vent.	elsewhere Isolation	
Lahore	00	11	63	28	176	
Rawalpindi	32	30	21	10	03	
Faisalabad	01	05	08	07	07	
Multan	00	00	04	12	28	
Gujranwala	00	00	27	00	156	
Karachi	14	49	107	27	3,403	
Hyderabad	06	05	02	00	401	
Peshawar	00	05	52	06	134	
Swat	00	00	00	00	09	
Abbottabad	00	22	07	00	46	
Quetta	00	00	05	00	213	
Islamabad	10	62	20	30	1,638	

Summary Table by Province

Provinces	Lab Status		Hospitalized				Home or		
	Tested	Positive	Stable	On low flow Oxygen	On High flow Oxygen	On Vent.	elsewhere Isolation	Recovered	Deaths
AJK	64,374	4,330	17	13	09	00	779	3,414	98
Balochistan	131,673	15,977	00	00	05	00	229	15,591	152
GB	45,304	4,293	00	09	03	01	171	4,017	92
Islamabad	502,176	20,243	10	62	20	30	1,638	18,261	222
KP	495,461	39,749	00	40	66	07	665	37,691	1,280
Punjab	1,611,292	104,894	86	78	130	64	4,666	97,498	2,372
Sindh	1,664,547	146,774	70	55	109	27	4,906	138,974	2,633
Total	4,514,827	336,260	183	257	342	129	13,054	315,446	6,849

Source: Ministry of national health Services, regulations and coordination, National emergency operation center