SITUATION REPORT

OVID-19 PAKISTAN



Daily COVID-19 Pakistan Updates

(Last 24hrs)



27,953

Tests Conducted



1.123 Confirmed







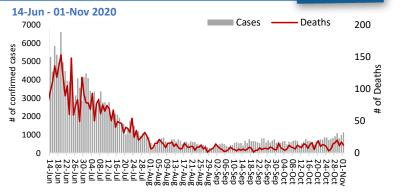
461 Recovered **Current Critical**

12 Deaths

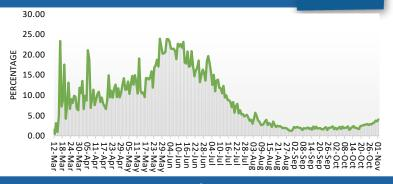
Executive Summary

Pakistan reported 1,123 new cases of COVID-19 on 01 November 2020. The total number of cases notified since the beginning of the outbreak is 335,093 with 6,835 deaths (CFR: 2.04%). Out of the total 13,242 currently active cases, 879 cases are hospitalized, out of which 707 (80.43%) are in critical condition. 12,363 COVID-19 positive cases are at designated isolation facilities or inhome isolation. A total of 315,016 (94%) have recovered and discharged.

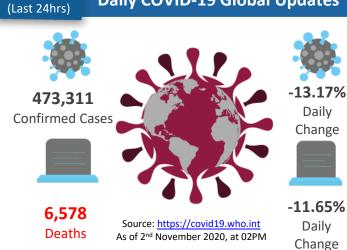
Daily Incidence/Mortality



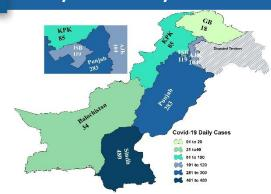
Daily COVID-19 Positivity Rate



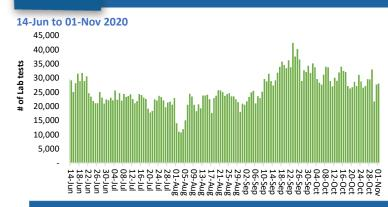
Daily COVID-19 Global Updates



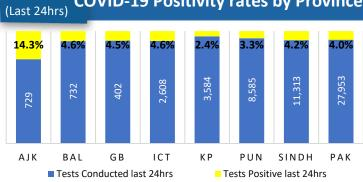
Daily Incidence by Province



Daily Lab Test conducted



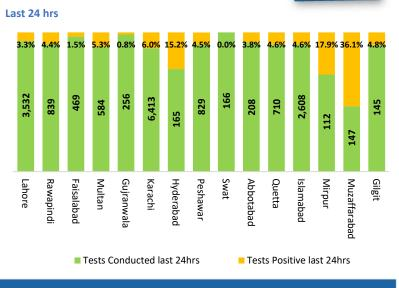
COVID-19 Positivity rates by Province





Dr Palitha Mahipala (Centre), WHO country representative Pakistan, Capt. (R) Muhammad Usman Younis (extreme left) Secretary P&SHCD, Prof. Dr Yasmeen Rashid (second left) Provincial Minister for Health, Dr Saeed Ahmed (Second right) Program Manager Provincial TB Control and Dr Jamshaid Ahmed (extreme right)

Positivity rates by Major Cities / Districts



Meetings & Coordination

Today, 02 November 2020, WHO Country representative Pakistan Dr Palitha Mahipala, met with the Honorable Minister Health, Punjab Prof. Dr Yasmeen Rashid and Secretary, Primary & Secondary Healthcare department Punjab, Capt. Ret Muhmmad Usman Yunis while on official duty to the province of Punjab.

During the meeting, the Secretary P&SHCD briefed Dr Palitha on the possibility of second wave of COVID-19 in Punjab Province. In response, the WR highlighted the need for increasing COVID-19 Lab tests. The WR donated 06 Bio Safety cabinets to the provincial TB reference laboratory in Lahore. The Provincial Minister for Health Punjab expressed her gratitude to WHO for their continued support to Pakistan in combating COVID-19 outbreak.

Summary Table by Major Cities/districts

		Home or				
Districts	Stable	On low flow oxygen	On High flow oxygen	On Vent.	elsewhere Isolation	
Lahore	12	14	56	20	176	
Rawalpindi	38	34	18	08	03	
Faisalabad	03	05	08	07	07	
Multan	00	00	04	17	28	
Gujranwala	00	00	27	00	156	
Karachi	19	48	102	28	3,298	
Hyderabad	06	05	02	00	377	
Peshawar	00	06	57	06	122	
Swat	00	00	00	00	08	
Abbottabad	00	22	07	00	37	
Quetta	00	00	04	00	210	
Islamabad	21	53	15	27	1,542	

Summary Table by Province

Provinces	Lab Status		Hospitalized				Home or		
	Tested	Positive	Stable	On low flow Oxygen	On High flow Oxygen	On Vent.	elsewhere Isolation	Recovered	Deaths
AJK	63,930	4,237	09	16	10	00	747	3,360	95
Balochistan	131,076	15,954	00	00	04	00	230	15,569	151
GB	44,899	4,279	00	09	03	01	188	3,986	92
Islamabad	498,117	20,089	21	53	15	27	1,542	18,209	222
KP	491,796	39,649	00	42	71	06	609	37,642	1,279
Punjab	1,602,262	104,554	82	85	122	57	4,372	97,471	2,365
Sindh	1,654,763	146,331	60	54	104	28	4,675	138,779	2,631
Total	4,486,843	335,093	172	259	329	119	12,363	315,016	6,835

Source: Ministry of national health Services, regulations and coordination, National emergency operation center