
# SITUATION REPORT

# OVID-19 PAKISTAN



#### **Daily COVID-19 Pakistan Updates**

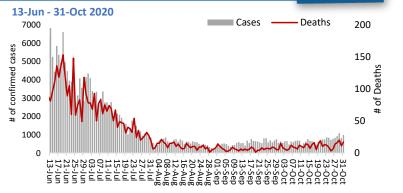
(Last 24hrs)



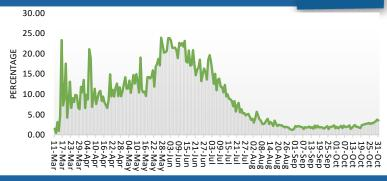
#### **Executive Summary**

Pakistan reported 977 new cases of COVID-19 on 01 November 2020. The total number of cases notified since the beginning of the outbreak is 333,970 with 6,823 deaths (CFR: 2.04%). Out of the total 12,592 currently active cases, 821 cases are hospitalized, out of which 648 (78.93%) are in critical condition. 11,771 COVID-19 positive cases are at designated isolation facilities or inhome isolation. A total of 314,555 (94.19%) have recovered and discharged.


### **Daily Incidence/Mortality**



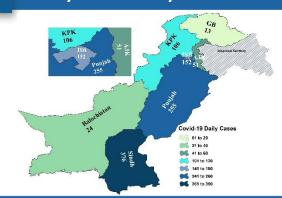
# **Daily COVID-19 Positivity Rate**



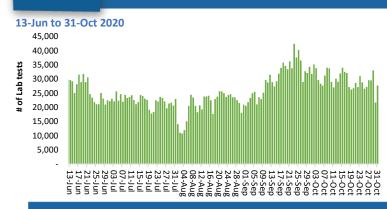
#### **Daily COVID-19 Global Updates** (Last 24hrs)



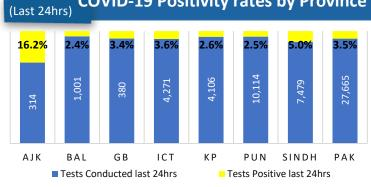
#### Daily Incidence by Province



#### **Daily Lab Tests conducted**



# **COVID-19 Positivity rates by Province**

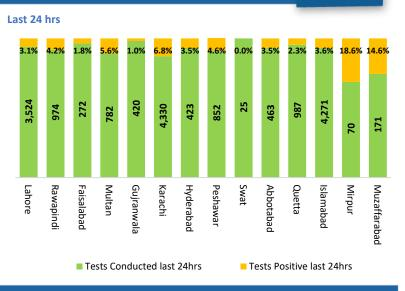






Three days training was conducted from 21-23 October 2020 in Lahore for Lahore, Gujranwala and Kasur districts. These districts were targeted due to high burden of COVID-19 cases as well as reported cases of Gender Based Violence (GBV) including sexual violence during COVID-19pandemic. The training was conducted under WHO and UNFPA partnership.

#### Positivity rates by Major Cities / Districts



#### **Meetings & Coordination**

<u>31</u> Service Providers including <u>22</u> health care providers (medical officers, women medical officers, gynaecologists and Medico-legal Professionals) and <u>09</u> service providers from Police Department (inspectors, sub-inspectors and lady constables) were trained on multi-sectoral response to GBV survivors.

The training aimed to develop skills of the service providers and improve facility-based service delivery readiness environment, based on Nationally endorsed GBV health response package including clinical handbook for the provision of survivor centered health and clinical care; psycho-social support and referral services to GBV survivors.

# **Summary Table by Major Cities/Districts**

		Homo or				
Districts	Stable	Stable On low On High flow flow oxygen oxyger		On Vent.	Home or elsewhere Isolation	
Lahore	84	10	41	18	176	
Rawalpindi	91	38	18	02	03	
Faisalabad	19	03	08	05	07	
Multan	14	00	05	09	28	
Gujranwala	27	00	27	00	156	
Karachi	190	19	101	30	3,002	
Hyderabad	13	06	02	00	323	
Peshawar	58	00	49	06	123	
Swat	00	00	00	00	11	
Abbottabad	25	00	06	00	34	
Quetta	04	00	04	00	193	
Islamabad	109	21	17	25	1,580	

#### **Summary Table by Province**

Provinces	Lab Status		Hospitalized				Home or		
	Tested	Positive	Stable	On low flow Oxygen	On High flow Oxygen	On Vent.	elsewhere Isolation	Recovered	Deaths
AJK	63,201	4,133	13	17	08	00	754	3,249	92
Balochistan	130,344	15,920	00	00	04	00	212	15,553	151
GB	44,497	4,261	00	08	03	00	172	3,986	92
Islamabad	495,509	19,970	21	46	17	25	1,580	18,059	222
KP	488,212	39,564	00	34	65	06	599	37,583	1,277
Punjab	1,593,677	104,271	82	85	115	36	4,135	97,456	2,362
Sindh	1,643,450	145,851	57	46	103	30	4,319	138,669	2,627
Total	4,458,890	333,970	173	236	315	97	11,771	314,555	6,823

Source: Ministry of national health Services, regulations and coordination, National emergency operation center