



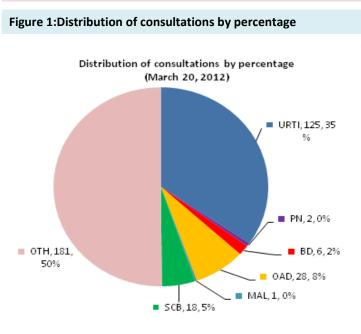


Disease situation in Jalozai IDP's camp, Khyber Pakhtunkhwa 20th March, 2012

Highlights:

- Acute Respiratory tract infections (ARI) accounted for 35% or 127 cases of the total patients (361 consultations) in all age groups and is showing 7% increase in percentage of ARI patient visits as compared to 19th, March 2012.
- Other Acute Diarrhea (OAD) accounted for 8% or 28 cases of the total patient consultations in all age groups by showing 3% increase as compared to OAD patient visits on 19th, March 2012.
- **Bloody Diarrhea** (BD) shared **2%** or **6 cases** of all patient visits on 20th, March, 2012.
- Skin Infections (SCB) reported as 5% or 18 cases of the total patient consultations by showing 1% increase as compared to 19th, March 2012.
- No alert reported from Jalozai today.

Daily disease consultations situation in Jalozai IDPs camp:-



Disease name	Consultations (March 20 th ,2012)
Acute Respiratory Infection (ARI)	125
Pneumonia (PN)	2
Bloody Diarrhea (BD)	6
Other Acute Diarrhea (OAD)	28
Malaria (MAL)	1
Scabies (SCB)	18
Other diseases (OTH)	181
Total consultations	<mark>361</mark>

A total **361** consultations have been reported daily through eDEWS starting from March 20, 2012 (table 1). **Four (4) health static units** (Merlin 3 and Camp Organization 1) units from Jalozai IDPs camp shared daily disease surveillance data through DEWS.

Table 1: Cases reported from Jalozai IDPs camp



Total consultations reported from all health units in Jalozai IDPs camp:-

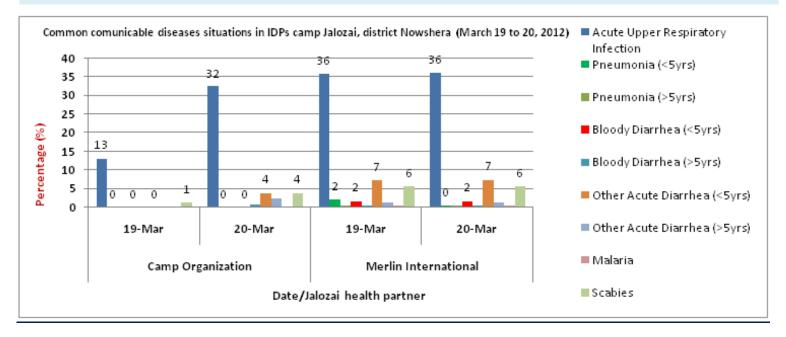
Communicable diseases	Camp Org	anization	Intern	rlin ational ; (1,2,3)	Total		
	19-Mar	20-Mar	19-Mar	20-Mar	19-Mar	20-Mar	
Acute Upper Respiratory Infection	20	42	83	83	103	125	
Pneumonia (<5yrs)	0	0	5	1	5	1	
Pneumonia (>5yrs)	0	0	1	1	1	1	
Bloody Diarrhea (<5yrs)	0	0	4	4	4	4	
Bloody Diarrhea (>5yrs)	0	1	1	1	1	2	
Other Acute Diarrhea (<5yrs)	0	5	17	17	17	22	
Other Acute Diarrhea (>5yrs)	0	3	3	3	3	6	
Malaria	0	0	1	1	1	1	
Scabies	2	5	13	13	15	18	
Other diseases	131	74	105	107	236	181	
Total Consultations	153	130	233	231	386	361	

Table 2: Total number of consultations reported from static health units in IDPs camp Jalozai, Nowshera (March 19th to 20th 2012)

A comparison of the ARI consultations by health units in Jalozai camp on 20th March, 2012 shows that high proportion of ARI cases are reported on 20th March and accounted for 35% (URTI 34.6% and Pneumonia 0.6%), or 127 cases (increased 7% as compared to 19th March, 2012) followed by Other Acute Diarrhea 8% or 28 cases showing 3% increase as compared to previous day. Bloody diarrhea comprised 2% or 4 cases out of total consultations.

Disease trends by percentage in IDPs Jalozai camp:-

Figure 2: Most common communicable diseases situation in Jalozai IDPs camp as percentage of consultations from March 19th to 20th, 2012



Distribution of consultations percentage by age and gender

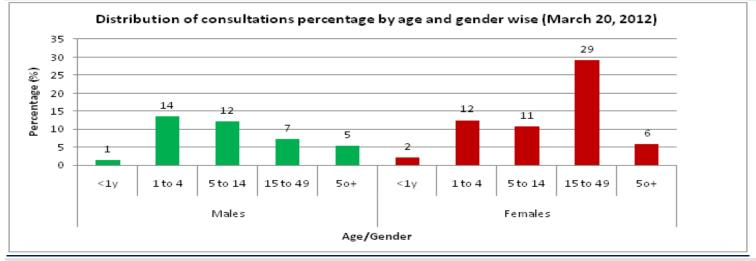


Figure 3: Age and gender wise segregated disease situation in Jalozai IDPs camp, March 20th , 2012

Immunization in Jalozai IDPs camp:-

Table 3 (a & b): Daily Immunization (For New Bara IDP's in Jalozai IDP's Camp, Nowshera) March 19, 2012

a) Registration point-01:

EPI		Routine Vaccination																
-		F	olio)		Ρ	ENT	Ά		þ	OPV	v						
Children	BCG	Birth	1	2	3	1	2	3	Measles	Fully Immunized	U5 yrs	Women	TT1	TT2	TT3	TT4	TT5	Total
<1 year	0	1	5	1	0	5	1	0	0	0	7	Pregnant	7	1	0	0	0	
>=1 year	0	0	1	1	1	1	1	1	10	1	50	Non- Pregnant (15-49y)	40	1	6	3	0	
Total	0	1	6	2	1	6	2	1	10	1	57		47	2	6	3	0	145

b) Registration point-02:

EPI		Routine Vaccination																
c		F	Polio)		Ρ	ENT	Ά	s	ed	OPV		TT 4		TTO	TT 4	TTC	
Children	BCG	Birth	1	2	3	1	2	3	Measles	Fully Immunized	U5 yrs	Women	TT1	TT2	TT3	TT4	TT5	Total
<1 year	0	0	3	1	1	3	1	1	1	1	4	Pregnant	2	0	0	0	0	
>=1 year	0	0	2	0	0	2	0	0	8	0	171	Non- Pregnant (15-49y)	21	1	2	0	0	
Total	0	0	5	1	1	5	1	1	9	1	175		23	1	2	0	0	225

Cons	Consolidated Vaccination Data: Registration point-01 Only																	
EPI			Routine Vaccination															
Children	BCG	Birth	Polie	2	3	1	PENTA 2	3	Measles	Fully Immunized	OPV U5 yrs	Women	TT1	TT2	ттз	Π 4	Π 5	
<1 year	30	49	253	57	52	253	57	52	169	52	731	Pregnant	268	36	12	1	1	Total
>=1 year	26	0	114	22	44	114	22	44	459	45	7054	Non- Pregnant (15-49y)	1666	66	160	66	6	
Total	56	49	367	79	96	367	79	96	628	97	7785	0	1934	102	172	67	7	11884

Laboratory test conducted in Jalozai IDPs camp:-

 Table 4: Laboratory test situation in IDP's Jalozai Camp, Nowshera) March 20, 2012

Test Name	MP (microscop v)	MP (RDT)*	НВ%	SBH	нсл	B.GROUP	B.SUGAR	ESR	LEISHMANI ASIS	PREGNENCI ES	URINE ALBUMIN	URINE SUGAR	URINE R/E	STOOL R/E	BILIRUBIN	Syphilis	SPUTUM FOR AFB	τοται
+Ve	0	0	0	0	0	6	0	0	0	5	1	0	1	0	0	0	0	13
-Ve	0	1	9	9	0	1	0	0	0	1	7	8	7	0	8	9	0	60
Total	0	1	9	9	0	7	0	0	0	6	8	8	8	0	8	9	0	73

Nutrition situation in Jalozai IDPs camp:-

Table 5: Nutrition situation in IDP's Jalozai camp Nowshera) March 20, 2012

	SCREENING & ADMISSIONS (6-59 Months)											
Health Facility	SCRI	EENING	ADMISSIONS									
		Total children (6-59 months) Screened	SAM MUAC (<11.5 cm)	MAM MUAC (<11.5 - 12.4 cm)								
	Total	91	2	10								
Jalozai	Boys	50	0	5								
	Girls	41	2	5								
	SCREENIN	G & ADMISSIONS OF	F PLWs									
Health Facility		SCREENING	ADMIS	SIONS								
	Total	46	3									
Jalozai	Pregnant	15	C									
	Lactating	31	3									

Health Education situation in Jalozai IDPs camp:-

Sessions	Number of Sessions	Total participants					
Sessions	Number of Sessions	Male	Female				
Nutrition Education sessions	7	12	58				
Cooking Demonstration Sessions	5	0	53				
Other Sessions	5	13	38				
Total Sessions	17	25	149				

Table 5: Health education situation in IDP's Jalozai camp Nowshera March 20, 2012

MCH in Jalozai IDPs camp:-

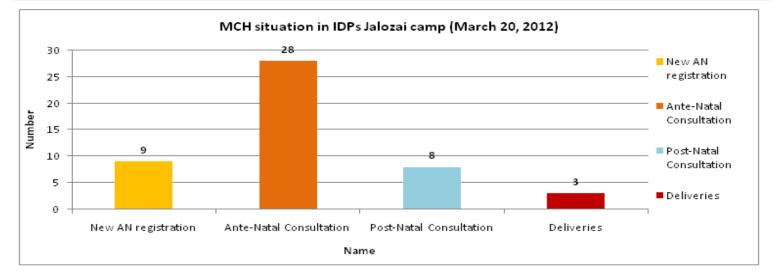


Figure 4: MCH situation in IDP's Jalozai camp Nowshera March 20, 2012