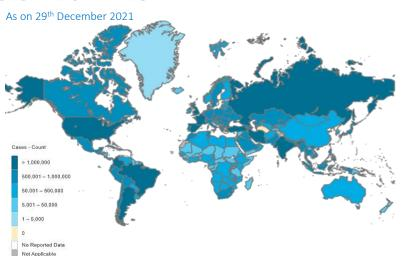
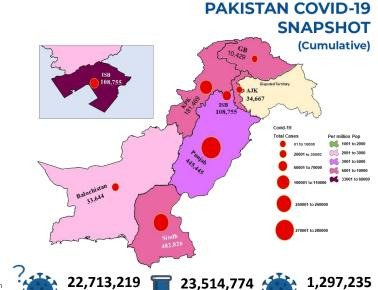
Monday, 3rd January 2022 (1 Year & 312 Days)



PAKISTAN VID-19 SITUATION REPORT

GLOBAL UPDATES





455,944

Confirmed



4,501

Deaths



34.15%



18.82%



8,687,201,202

Vaccine doses



Recovered



11,124 Active

Tests



28,943 Deaths

Confirmed

PAKISTAN SNAPSHOT

(LAST 24hr)



Daily Changes Daily Changes

43,703 Suspected



45,643 **Tests**



708 **Confirmed**



144 Recovered



632

Critical Deaths

02

PAKISTAN VACCINE STATS

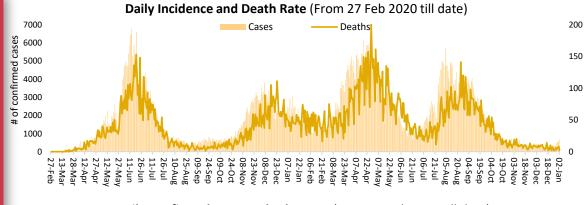
As of 1st January 2022

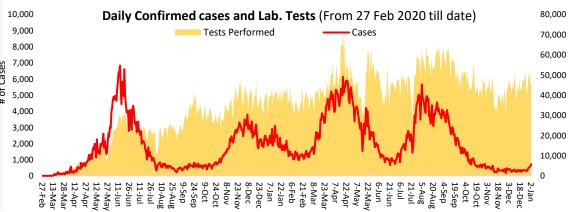
First Dose 96,980,678 Last 24 hrs: 927,315





Total Doses Administrated 156,623,021 Last 24 hrs: 1,599,380











On 30th December 2021, WHO Country Representative Pakistan Dr Palitha Mahipala and Secretary Primary & Secondary Health Care Department Punjab Mr Imran Sikandar Baloch jointly inaugurated the WHO supported Gymnasium/ fitness Center at Primary and secondary healthcare department Birdwood Road Lahore. This initiative is in line with the WR's vision of a Healthy Workplace.

On the occasion, Dr Palitha advised the department of health staff to regularly avail this facility to keep themselves stress free, healthy and physically active as their job during the pandemic is quite stressful.

Secretary health Punjab appreciated the quality of equipment and renovation work at the Gymnasium and thanked WHO for this support. He said this facility will help the health department staff in keeping them physically fit and alleviating their stress level.

Positivity Rate by Major Cities/Districts

Districts	Weekly Trend	Test Conducted (Last 24hrs)	Positive Cases (Last 24hrs)	Positivity Rate (%)	
Abbottabad	1	658	6	0.9%	
Swat	~~~	60	0	0.0%	
Peshawar	~~~	820	27	3.3%	
Faisalabad	L-~~	1085	0	0.0%	
Gujernawala	hummhun	702	2	0.3%	
Gujrat		97	0	0.0%	
Lahore	~~	5094	114	2.2%	
Multan	What was	412	2	0.5%	
Rawalpindi	~~~~	1226	4	0.3%	
Islamabad	~	3603	35	1.0%	
Karachi	}	4659	323	6.9%	
Hyderabad	~~~~~	774	6	0.8%	
Mirpur	~~~~~~~~~~~~~~~~~~~~~~~~~~~~~~~~~~~~~~	62	0	0.0%	
Muzaffarabad	~~~~~~	24	0	0.0%	
Gilgit	m	43	0	0.0%	
Skardu	h	13	0	0.0%	

Summary Table by Province

Summary Table (Major Cities / Districts)

		Home or				
Districts	Stable	On low flow oxygen	On High flow oxygen	On Vent	elsewhere Isolation	
Mirpur	00	00	03	00	05	
Muzaffarabad	00	00	00	00	02	
Quetta	00	00	06	00	14	
Gilgit	00	00	00	00	00	
Islamabad	00	27	29	05	283	
Abbottabad	00	01	02	00	14	
Peshawar	00	25	45	13	201	
Swat	00	01	01	00	00	
Bahawalpur	01	04	00	01	33	
Faisalabad	00	04	22	01	2,512	
Gujranwala	00	00	00	00	00	
Lahore	03	02	42	35	2,434	
Multan	08	03	00	00	1,030	
Rawalpindi	01	08	15	00	160	
Hyderabad	02	02	00	00	547	
Karachi	04	60	45	15	3,120	

Provinces	Lab Status				Hospitalized			a u	l red	S	
	Tested		Positive		Оху		/gen	0.	Home olation	otal	rotal eaths
	Last 24hrs	Total (PCR+RA)	Last 24hrs	Total	Stable	On low flow	On High flow	On Vent.	H Isol	Tota	To
AJK	347	331,638	02	34,667	00	00	04	00	24	33,893	746
Balochistan	238	496,651	00	33,644	00	00	06	00	40	33,234	364
GB	218	222,483	00	10,429	00	00	00	00	2	10,241	186
Islamabad	3,603	2,408,732	35	108,755	00	27	29	05	283	107,444	967
KP	10,027	3,865,890	39	181,469	00	69	73	14	426	174,954	5,933
Punjab	16,306	8,954,599	217	445,445	29	82	145	42	2,751	429,322	13,074
Sindh	14,904	7,234,781	415	482,826	44	64	57	15	6,893	468,080	7,673

Data source: NEOC, ministry of health

Contact Details Dr Palitha Mahipala WHO Representative WHO Country Office Islamabad – Pakistan Tel: +92 51 9255183 Email: mahipalap@who.int

Tel: +92 51 9255184 Email: lukwiyam@who.int