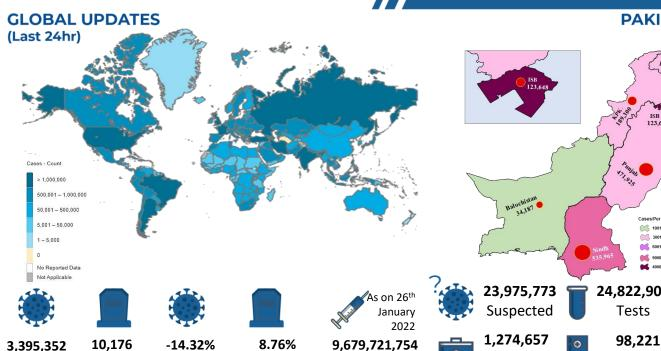
Friday, 28th January 2022 (1 Year & 337 Days)



Pakistan

PAKISTAN CVID-19 **SITUATION REPORT**



1,402,070 24,822,901 Confirmed **Tests**

1001 to 3000

PAKISTAN COVID-19

SNAPSHOT (Cumulative)

PAKISTAN SNAPSHOT

Deaths

Confirmed

(LAST 24hr)

Daily Changes Daily Changes

66,899 Suspected



Vaccine doses

8.183



Recovered [

1,786 Recovered



1.353 **Critical**



29,192

Deaths

PAKISTAN VACCINE STATS

First Dose 104,228,089 Last 24 hrs: 223,230

> **Fully Vaccinated** 80,748,105 Last 24 hrs: 322,467



Total Doses Administrated 174,085,175 Last 24 hrs: 605,450

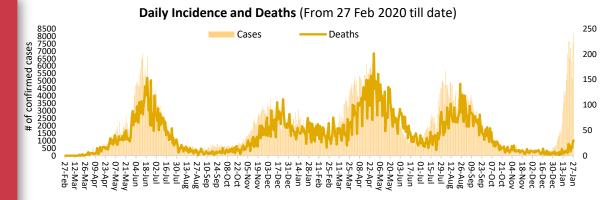


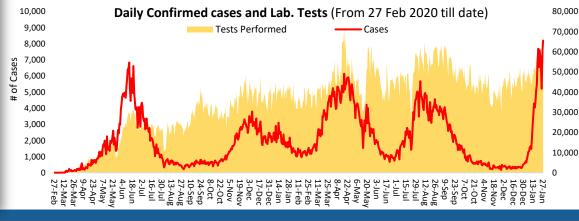
Tests Confirmed



Active

30 **Deaths**





Meeting and Coordination



On 28th January 2022, WHO Country Representative Pakistan Dr. Palitha Mahipala, along with Mrs. Governor Punjab Madam Parveen Sarwar visited the Sarwar Foundation Hospital Rajana, District Toba Tek Singh with a capacity of 80 beds.

The purpose of the visit was to enhance WHO collaboration with the hospital and establishment of screening facility for girls and women of all ages, including pregnant and lactating mothers through integrated NCD screening for women health. During the visit, enhancement of cervical and breast cancer screening services and upscaling of neonatal ICU were discussed.

Dr. Palitha acknowledged the services being provided at the hospital and assured them of WHO support for establishment of the Well Women Clinic at Rajana Hospital through provision of supplies and technical assistance considered necessary for the functionality of the Well Women Clinic.

Mrs. Governor Madam Parveen Sarwar appreciated the support of WHO and emphasized on the continuity of quality RMNCAH services and immunization services for mothers and children at the hospital.

Positivity Rate by Major Cities/Districts

Districts	Daily Trend	Test Conducted (Last 24hrs)	Positive Cases (Last 24hrs)	Positivity Rate (%)	
Abbottabad	and the same of th	348	45	12.9%	
Swat		550	23	4.2%	
Peshawar	man	2405	713	29.6%	
Faisalabad	paramapalipholican harden	1120	85	7.6%	
Gujranawala		907	44	4.9%	
Gujrat		590	17	2.9%	
Lahore	N	6705	1380	20.6%	
Multan	_the	1047	88	8.4%	
Rawalpindi		3554	363	10.2%	
Islamabad	A	9048	1550	17.1%	
Karachi		6168	1722	27.9%	
Hyderabad	Story by Mary of the work with the story	2006	413	20.6%	
Mirpur	All the state of and and an and an an and an an an and a state of the	453	50	11.0%	
Muzaffarabad	Hat the was a short was the way the way the way the same of	519	137	26.4%	

Summary Table by Province

Summary Table (Major Cities / Districts)

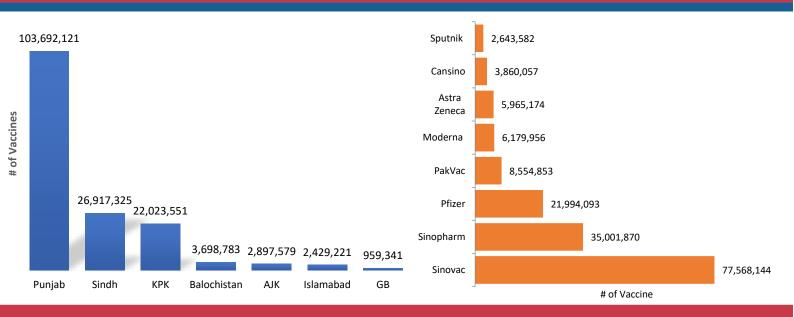
		Hospit	talized		Home or					
Districts	Stable	On low flow oxygen	On High flow oxygen	On Vent	elsewhere Isolation					
Mirpur	01	. 03 03 00		00	245					
Muzaffarabad	04	01	02	00	677					
Quetta	00	00	03	00	318					
Gilgit	00	05	01	00	75					
Islamabad	14	98	33	12	12,332					
Abbottabad	00	13	13	00	315					
Peshawar	00	37	90	11	3,935					
Swat	00	01	05	00	94					
Bahawalpur	00	08	00	01	39					
Faisalabad	00	11	32	03	167					
Gujranwala	00	02	06	00	69					
Lahore	12	35	155	55	621					
Multan	09	01	00	02	71					
Rawalpindi	10	26	35	02	164					
Hyderabad	03	05	06	01	2,483					
Karachi	46	166	168	25	41,856					

		Lab Sta	itus			Hosp	italized		; on	Lo be				
Provinces	Те	sted	Pos	itive		Оху	/gen	On	Home Isolation	Total Recovered	Total Deaths			
	Last 24hrs	Total (PCR+RA)	Last 24hrs	Total	Stable	On low flow	On High flow	Vent.	H Isc	Isc T Rec				
AJK	2,213	353,533	383	36,465	08	07	06	00	1,612	34,080	752			
Balochistan	831	509,849	56	34,187	03	00	03	00	486	33,328	367			
GB	403	229,849	23	10,580	00	05	01	00	135	10,251	188			
Islamabad	9,048	2,550,250	1,550	123,648	14	98	33	12	12,332	110,180	979			
КР	12,493	4,110,968	1,317	189,300	00	93	175	11	6,768	176,264	5,989			
Punjab	24,685	9,462,572	2,385	471,925	41	153	298	67	24,638	433,596	13,132			
Sindh	18,951	7,605,880	2,469	535,965	85	176	189	26	50,746	476,958	7,785			

SARI/ILI surveillance summary, Week-03, 2022 (204 Sentinel Sites)

	SARI Cases ILI Cases					2S		Contact Tracing				Sentinel Sites			Bed Occupancy						
		V	Veek-3				Week-3				We	Week-3			Week-3			Week-3			
Province	SARI Tested Report ed		ed	Lab Positive		ILI Reporte d	Tested Lab Positive		ositive	Contact Identified	Contact Lab Tested		Contact Lab Positive		Total Sentinel Sites	Sites Reported		Total Allocated Beds	Occupied Beds		
		No	96	No	96		No	96	No	%		No	96	No	%		No	%		No	96
Islamabad	119	119	100.0	12	10.1	440	416	94.5	45	10.8	627	608	97.0	27	4.4	7	7	100.0	505	73	14.5
Punjab	1011	1011	100.0	137	13.6	2133	1765	82.7	107	6.1	2042	2035	99.7	54	2.7	50	50	100.0	3078	235	7.6
Sindh	1325	1325	100.0	135	10.2	2265	1869	82.5	239	12.8	2836	2637	93.0	715	27.1	47	47	100.0	2566	222	8.7
KP	734	734	100.0	136	18.5	7878	7878	100.0	447	5.7	2730	2730	100.0	119	4.4	30	30	100.0	1448	95	6.6
Balochistan	195	152	77.9	25	16.4	893	428	47.9	43	10.0	269	202	75.1	13	6.4	44	44	100.0	135	62	45.9
AJK	120	120	100.0	17	14.2	675	604	89.5	13	2.2	778	778	100.0	81	10.4	13	13	100.0	678	26	3.8
GB	4	3	75.0	1	33.3	11	5	45.5	0	0.0	33	32	97.0	0	0.0	13	3	23.1	51	0	0.0
Total	3508	3464	98.7	463	13.4	14295	12965	90.7	894	6.9	9315	9022	96.9	1009	11.2	204	194	94.8	8461	713	8.4

COVID-19 Vaccination status by province and vaccine doses



COVID-19 sequenced genomes

Province	Wild	ALPHA	BETA	GAMMA	DELTA	DELTA +	Omicron	Total	
TTOVITICE	Type	/ \[\ \ \ \ \ \ \ \ \ \ \ \ \ \ \ \ \ \	DLIM	G/ ((V)) (DELIA	DELIA.	Onner on	Iotai	
Punjab	46	371	16	01	580	-	1,257	2,271	
Sindh	77	121	235	34	545	-	190	1,202	
KP	28	48	6		65	-	398	545	
Baluchistan	7	3	18	-	76	-	01	105	
Islamabad	248	2,789	19	01	4,975	03	584	8,619	
Gilgit	05	-	-	-	15	-	03	23	
AJK	04	04	01	-	16	-	09	34	
Unspecified	27	44	15	01	31	-	-	118	
Totals	442	3,380	310	37	6,303	03	2,442	12,917	

Variants of COVID-19
Alpha
Beta
Gamma
A Delta
Omicon

Balochistan

Sindh

Sindh

 ${\it Data \, Source: \, GISAID: https::www.gisaid.org., \, National \, Institute \, of \, Health, \, Pakistan \, , Aga \, \, Khan \, \, University \, hospital, \, Karachi.}$

The reported data is inclusive of PCR based genotyping for SARS-CoV2 variants and Whole Genome Sequencing information. Variant of Interest data is not including in this report.

Contact Details
Dr Palitha Mahipala
WHO Representative
WHO Country Office
Islamabad – Pakistan
Tel: +92 51 9255183
Email: mahipalap@who.int

Dr Michael LukwiyaIncident Manager
WHO Country Office

WHO Country Office Islamabad - Pakistan Tel: +92 51 9255184 Email: lukwiyam@who.int